DEIRDRE DALEY, PT, DPT • LORENA PETTET PAYNE, PT, MPA, OCS • JILL GALPER, PT, MEd ANTHONY CHEUNG, PT, DPT, OCS • LORI DEAL, PT, DPT • MICHELLE DESPRES, PT JODAN D. GARCIA, PT, DPT, OCS, FAAOMPT • FRANCES KISTNER, PT, PhD • NEIL MACKENZIE, PT, DPT, OCS TRISHA PERRY, PT, DPT • CHRISTINE RICHARDS, PT, DPT, OCS • REUBEN ESCORPIZO, PT, DPT, MSc

Clinical Guidance to Optimize Work Participation After Injury or Illness: The Role of Physical Therapists

Clinical Practice Guidelines Linked to the International Classification of Functioning, Disability and Health From the Academy of Orthopaedic Physical Therapy of the American Physical Therapy Association

J Orthop Sports Phys Ther. 2021;51(8):CPG1-CPG102. doi:10.2519/jospt.2021.0303

SUMMARY OF RECOMMENDATIONS	CPG2
INTRODUCTION	CPG4
METHODS	
CLINICAL PRACTICE GUIDELINES	
Diagnosis/Classification	CPG11
Clinical Course	CPG13
Risk Factors	CPG18
Examination	CPG26
Interventions	CPG39
DECISION TREE	CPG54
PROFESSIONAL DEVELOPMENT CHECKLIST	
AND AUDIT	CPG56
AUTHOR/REVIEWER AFFILIATIONS AND CONTACTS	CPG58
REFERENCES	CPG60
APPENDICES (ONLINE)	CPG72



For author, coordinator, contributor, and reviewer affiliations, see end of text. ©2021 Academy of Orthopaedic Physical Therapy, American Physical Therapy Association (APTA), Inc, and the *Journal of Orthopaedic & Sports Physical Therapy*. The Academy of Orthopaedic Physical Therapy, APTA, Inc, and the *Journal of Orthopaedic & Sports Physical Therapy*. The Academy of Orthopaedic Physical Therapy, APTA, Inc, and the *Journal of Orthopaedic & Sports Physical Therapy*. The Academy of Orthopaedic Physical Therapy, APTA, Inc, and the *Journal of Orthopaedic & Sports Physical Therapy* consent to the reproduction and distribution of this guideline for educational purposes. Address correspondence to Clinical Practice Guidelines Managing Editor, Academy of Orthopaedic Physical Therapy, APTA, Inc, 2920 East Avenue South, Suite 200, La Crosse, WI 54601. E-mail: cpg@orthopt.org

Summary of Recommendations*

CLINICAL COURSE – TIMING OF CARE

C Physical therapists may serve as the first health care provider up to 8 weeks after injury, according to regulatory scope and expertise, with initial consultation occurring within the first 7 days following injury.

B For workers who have been out of work for 6 to 8 weeks, physical therapists should engage in a multidisciplinary assessment to collaboratively determine the most appropriate plan of care and address potential barriers to work participation.

CLINICAL COURSE – THERAPEUTIC ALLIANCE

B Physical therapists should develop a therapeutic alliance by including the worker in return-to-work (RTW) planning and supporting the development of behaviors that are work focused throughout the episode of care, documenting and addressing worker goals, preferences, and concerns.

CLINICAL COURSE – DURATION OF CARE

F Physical therapists may reference data related to injury type, affected body part, and occupational category to form a prognosis and to develop an individualized RTW plan.

RISK FACTORS – CLIENT PRESENTATION

A Physical therapists should screen for risk factors associated with delayed RTW or work absence throughout the episode of care, using patient interview and validated tools. Risk factors include type of injury, previous injury episodes, extended work absence prior to referral, comorbidities, and the presence of psychosocial factors such as high levels of perceived or self-reported functional disability, severity of pain, pain behaviors, fear-avoidance beliefs, low recovery expectations, and low self-efficacy.

Based on conflicting evidence, a physical therapist should not use age and sex as independent risk factors for delayed RTW and restricted work participation following injury.

RISK FACTORS – SOCIOECONOMIC AND WORK ENVIRONMENT

B Physical therapists should assess work demands, work-related psychosocial factors, and workplace policies regarding the availability of transitional or modified work to identify potential RTW barriers and inform the treatment plan.

D Based on conflicting evidence, a physical therapist should not use educational level as an isolated risk factor for delayed RTW and work participation following injury.

EXAMINATION – BODY FUNCTIONS AND STRUCTURES

Physical therapists may screen for red flags and examine body functions and structures that underlie functional limitations in conjunction with activities and participation measures to develop an RTW prognosis and plan of care.

EXAMINATION - SELF-REPORT MEASURES

B Physical therapists should, during the initial evaluation, use validated self-report measures, such as the Work Ability Index and the Disabilities of the Arm, Shoulder and Hand questionnaire work subscale, that specifically address RTW in order to estimate RTW-related outcomes and guide the course of treatment.

EXAMINATION - PSYCHOSOCIAL FACTORS

A Physical therapists should administer reliable and valid tools, as part of the evaluation and throughout treatment, to identify the presence of fear avoidance, psychosocial risk, or readiness for change, which all impact RTW outcomes, to guide patient management.

EXAMINATION – JOB DEMANDS

C Physical therapists should document essential functions and exertional job demand information as part of examination to develop an RTW prognosis and plan of care, and to guide RTW decision making. Information sources may include job or ergonomic analysis, company documents, and/or interview.

EXAMINATION – PHYSICAL PERFORMANCE MEASURES

B Physical therapists should use valid and reliable physical performance tests throughout the episode of care to measure the individual's work ability and to inform treatment and prognosis, which may include a full Functional Capacity Evaluation (FCE), a short-form FCE, job-specific functional testing, or other performance measures.

DIAGNOSIS/CLASSIFICATION

Physical therapists should document work-limiting diagnoses and relevant goals during examination and care planning, using relevant International Classification of Functioning, Disability and Health domains, including lift/carry, posture/positional changes, walking/moving around, hand/arm use, self-care/transfers, ability to use transportation, and interpersonal relationship skills.

INTERVENTIONS – COMMUNICATION AND COORDINATION

B Physical therapists should communicate and coordinate services with the employer, the employee, case managers, and health care providers in the presence of an estimated high risk for delayed RTW.

INTERVENTIONS – GRADED, MODIFIED, OR TRANSITIONAL WORK

B Physical therapists should provide consultation and recommendations to patients, employers, and the health care team for graded, modified, or transitional duties that promote work reintegration, while taking contraindications and barriers into consideration.

INTERVENTIONS – ERGONOMIC CONSULTATION

B Physical therapists should offer ergonomic consultation and recommendations to stakeholders and workers when work demands exceed the worker's ability, in an effort to temporarily assist workers in job performance during rehabilitation or to permanently accommodate workers.

INTERVENTIONS – PSYCHOLOGICALLY INFORMED PRACTICE

B Physical therapists should incorporate psychologically informed practice such as individual goal setting, motivational interviewing, education regarding activity pacing, problem solving, relaxation, and coping techniques into the plan of care when psychosocial barriers are identified during the episode of care.

INTERVENTIONS – EDUCATION

Physical therapists may provide education regarding the worker's physical findings, the benefits of activity, and strategies to return to activity to improve work ability and limit time away from work.

B Physical therapists should not rely solely on written material or group education to improve work ability and limit time away from work.

INTERVENTIONS – PROGRESSIVE GRADED EXERCISE

C Physical therapists may prescribe intense graded exercise, including work-oriented functional activities and strengthening, cardiopulmonary, endurance, and motor control exercises, for workers who have not returned to work 6 weeks post injury as part of a rehabilitation plan focused on specific RTW goals.

B Physical therapy providers should not use light exercise as an isolated intervention to address RTW goals, except when there is an explicit reason documented, such as psychosocial or psychological involvement, catastrophic injury, and/or condition-specific or postsurgical guidelines.

INTERVENTIONS - CARE INVOLVING MULTIPLE COMPONENTS

A Physical therapy providers should treat workers with estimated low risk of delayed RTW with a combination of condition-specific exercise and clinic-based work-focused interventions, such as work-task replication, to improve work status.

A Physical therapy providers should treat workers with estimated high risk of delayed RTW with a combination of clinic-based work-focused interventions and jobsite interventions to improve work status.

B Physical therapy providers should include a behavioral approach in the treatment plan for individuals with estimated high risk of delayed RTW to improve work status.

F Physical therapists should modify the components included in the plan of care based on the estimated level of risk to avoid needless delay in RTW.

*The intervention recommendations are based on the scientific literature published through August 7, 2020.

List of Abbreviations

ADA: Americans With Disabilities Act FABQ: Fear-Avoidance Beliefs Questionnaire **AOPT:** Academy of Orthopaedic Physical Therapy FCE: Functional Capacity Evaluation **APTA:** American Physical Therapy Association **GDG:** Guideline Development Group **AUC:** area under the curve HR: hazard ratio **BDRQ:** Back Disability Risk Questionnaire HRR: hazard rate ratio **ICC:** intraclass correlation coefficient **BLS:** US Bureau of Labor Statistics **CBT:** cognitive behavioral therapy **ICD:** International Classification of Diseases **CI:** confidence interval ICF: International Classification of Functioning, Disability **CPG:** clinical practice guideline and Health **IQR:** interquartile range **DAFW:** days away from work **IRR:** incidence rate ratio DASH: Disabilities of the Arm, Shoulder and Hand questionnaire JOSPT: Journal of Orthopaedic & Sports Physical Therapy EATA: Ergonomic Assessment Tool for Arthritis LBP: low back pain

RESTRICTED WORK PARTICIPATION: CLINICAL PRACTICE GUIDELINES

M-SFS: Modified Spinal Function Sort NHIS: National Health Interview Survey ODI: Oswestry Disability Index OR: odds ratio PICO: population/problem, intervention, comparison, outcome RCT: randomized controlled trial RMDQ: Roland-Morris Disability Questionnaire RR: relative risk RRTW: Readiness for Return-to-Work scale RTW: return to work SF-36: Medical Outcomes Study 36-Item Short-Form Health Survey WAI: Work Ability Index WBOAS: Worker-Based Outcomes Assessment System WHO: World Health Organization WHQ: Work and Health Questionnaire

Introduction

AIM OF THE GUIDELINE

The Academy of Orthopaedic Physical Therapy (AOPT) has an ongoing effort to create evidence-based clinical practice guidelines (CPGs) for physical therapy management of people with health-related impairments, limitations, or restrictions as described in the World Health Organization (WHO)'s International Classification of Functioning, Disability and Health (ICF).³⁵¹

Objectives of this CPG follow.

- Describe evidence-based physical therapy practice, including diagnosis, prognosis, intervention, risks, and assessment of outcome, for individuals with work-limiting and work-restricting health conditions after injury or illness
- Classify and define common work-related limitations using the WHO's terminology related to impairments of activity limitations and participation restrictions
- Identify factors impacting recovery, work ability, and return to work (RTW)
- Identify and compare RTW interventions supported by current best evidence that address work activity limitations and participation restrictions, delivered in a clinical and/or workplace setting
- Identify appropriate outcome measures to assess change in the ability to participate in work throughout the course of care
- Provide a description to policy makers, using internationally accepted terminology, of physical therapy practice when consulting with or treating individuals who have work-limiting conditions after injury or illness
- Provide information for payers and claims reviewers regarding the practice of physical therapy for individuals with work-limiting conditions caused by injury or illness
- Create a published reference for physical therapy clinicians, academic instructors, clinical instructors, students, interns, and residents to inform best practice and decision making regarding the best current practice of physical therapy related to RTW after injury or illness

STATEMENT OF INTENT

These guidelines are not intended to be construed or to serve as a standard of medical care. Standards of care are determined on the basis of all clinical data available for an individual patient and are subject to change as scientific knowledge and technology advance and patterns of care evolve. These parameters of physical therapy practice should be considered as guidelines only. Adherence to them will not ensure a successful outcome in every patient, nor should they be construed as including all proper methods of care or excluding other acceptable methods of care aimed at the same results. The decision to include a particular clinical procedure and determine the plan of care must be made based on clinician experience and expertise in light of the clinical presentation of the patient, the available evidence, available diagnostic and treatment options, and the patient's values, expectations, and preferences. However, we suggest that the underlying rationale for significant departures from accepted guidelines be made clear in the patient's medical records at the time the relevant clinical decision is made.

SCOPE AND PURPOSE OF THE GUIDELINE

Work rehabilitation refers to the process of assisting workers to remain at work or RTW in a safe and productive manner, while limiting the negative impact of restricted work, unemployment, and work disability. Work rehabilitation is further defined, by Escorpizo et al,⁹¹ as "a multiprofessional, evidence-based approach, provided in different settings, services, and activities to working-age individuals with health-related impairments, limitations, or restriction with work functioning, and whose primary aim is to optimize work participation." This conceptual definition is based on the WHO's ICF model and has been studied in relation to the role of the physical therapist in minimizing work limitations. The definition is generalizable to concepts of work and vocation across multiple countries and professions.

The primary purpose of this CPG is to systematically review available scientific evidence and provide a set of evi-

dence-based recommendations for effective physical therapy evaluation, treatment, and management of individuals experiencing limitations in the ability to participate in work following injury or illness. This guideline is meant to be used in conjunction with other published guidelines that are based on pathoanatomic or other models of diagnosis (eg, classification, impairment based), to supplement physical therapist examination and management of patients aged 16 to 65 years in their role as a "worker." Readers will note varied terminology related to work and vocation, as the authors attempted to keep terminology consistent with specific study language when discussing individual articles.

Methods

Content experts were appointed by the AOPT to conduct a review of the literature and develop a CPG based on the best available evidence in the area of physical therapist practice for individuals with work-limiting conditions due to illness or injury. The Guideline Development Group (GDG) comprised physical therapists with extensive and complementary clinical and research expertise across the spectrum of occupational health, including the ICF, work disability prevention and management, clinical management of individuals with diverse work demands, outcome measurement, ergonomics, consultative services, knowledge transfer, work rehabilitation/vocational rehabilitation, case management, and work-related laws, such as the Americans With Disabilities Act (ADA). The GDG clinicians represent diverse practice settings, including large health systems, private practices, regional and national outpatient provider networks, workplace provider service groups, medical and disability management groups, research/academic institutions, and postprofessional development organizations.

The CPG development process was guided by the 2018 American Physical Therapy Association (APTA) CPG Process Manual. Throughout the CPG development process, the GDG received support through an APTA grant and sponsorship from the AOPT for travel, software, and expenses related to CPG development. The funding bodies did not influence the recommendations, and the CPG development team maintained editorial independence.

To develop the content areas of the guideline, a formative literature review and unpublished clinical practice appraisal were performed regarding the role of physical therapists in mitigating work participation restrictions and areas in need of more effective physical therapist practice. Feedback was solicited from physical therapists and external stakeholders (medical providers, doctors of chiropractic, occupational therapists, educators, nurses, management/business administrators, researchers, vocational rehabilitation counselors, and other stakeholders). Initial perceptions of the appraisal were obtained via survey, along with verbal or informal stakeholder feedback following educational presentations, and this information guided the GDG in the development of the final CPG.

Stakeholders viewed the role of the physical therapist as facilitating an active rehabilitation process and assisting the injured worker with setting realistic expectations for recovery, RTW, and home and leisure activities. Feedback also included the importance of physical therapists fostering a therapeutic alliance and having the ability to meet the varied needs of workers, judicious use of ergonomic modifications, and consulting on job accommodations for RTW. Behavior-based techniques were considered within the scope of physical therapists' practice to help optimize RTW or stay-at-work outcomes when moderate to high levels of psychosocial risk factors are identified. This feedback, in addition to scoring the agreement of draft practice guidance statements, informed the literature review on which this CPG is based.

The authors declared relationships and developed a conflict management plan that included submitting a conflict-of-interest form to the AOPT. All GDG members completed training and 2 rounds of calibration screening prior to abstract screening (using relevant inclusions/exclusions). The GDG members also participated in online PEDro training to improve critical appraisal skills, which included completion of online training and appraisal of standardized test articles. Studies authored by a reviewer were assigned to an alternate reviewer. Authors were assigned to work groups, with consensus activity scoring adjusted to consider nonresponses to avoid primary writing in sections where they had a potentially competing interest, such as employment in companies with products or services that overlapped the content area.

The recommendations provided in this CPG are based on scientific literature published in print (or as an electronic publication ahead of print) from January 1, 1999 to August 7, 2020. A 20-year search window (based on the year of the primary literature search) was used to focus on contemporary research and practice. The GDG worked with a methodologist and librarian at the University of Vermont through several phases of search strategies, including an initial clinical practice appraisal (which assisted the group in synthesizing risk, examination, and intervention areas that may be relevant to a CPG) and formal systematic search with updates for the final CPG.

The scope of the CPG was intended to address the needs of individuals with work-limiting injury and/or illness that impacts work participation. Systematic search strategies for the CPG were employed for articles related to work rehabilitation; published since 1999; related to classification, examination, and intervention strategies; and consistent with the ICF framework. The following databases were searched for articles published between January 1, 1999 and August 7, 2020: Ovid MEDLINE, PsycINFO, CINAHL, PEDro, and Cochrane Library. Covidence (Veritas Health Innovation Ltd, Melbourne, Australia), Dropbox (Dropbox, Inc, San Francisco, CA), Google Docs (Alphabet Inc, Mountain View, CA), and EndNote (Clarivate, Philadelphia, PA) were used to manage the literature searches, coordinate evidence selection, carry out extraction/appraisals, and store information about the evidence sources. APPENDICES A and B (available at www.jospt.org) provide details about the search strategies for all databases and a PRISMA flow chart of search results and articles.

Articles were reviewed based on specified inclusion and exclusion criteria (APPENDIX C, available at www.jospt.org), with the goal of identifying evidence relevant to physical therapist clinical decision making for people with work-limiting conditions due to illness or injury undergoing work rehabilitation. In addition to the main population/problem, intervention, comparison, outcome (PICO) question ("In a population with work participation limitations after injury or illness, what are the considerations and components of physical therapy assessment, evaluation, and treatment that can limit needless work participation limitations?"), detailed PICO questions related to risk, course of care, examination, treatment planning, and intervention are noted with evidence tables in APPENDIX D (available at www.jospt.org). Articles that considered the patient or stakeholder perspective on work rehabilitation RTW/stay-at-work outcomes were also included. Article titles and abstracts were imported into Covidence (Veritas Health Innovation Ltd) and reviewed independently by 2 members of the GDG to determine which had the potential to inform physical therapist practice. Full-text review and topical tagging were subsequently conducted by 2 GDG members, using inclusion/exclusion criteria to obtain the final set of articles for contribution to the recommendations. In cases where screeners disagreed or where the information was not clear enough to make a determination, a third reviewer independently evaluated the title/abstract or full text and made the final decision.

DATA EXTRACTION

Key findings pertinent to the effectiveness of work rehabilitation were extracted from each of the included articles using a standard extraction template. Based on terminology variations in the research literature relating to naming and content of work rehabilitation interventions, the GDG identified categories of interventions to optimize the ability to draw conclusions from the literature. For example, if an intervention included ergonomics education but did not include actual worksite assessment or modification, then the content was considered in the education category and not in the ergonomics category. The communication and coordination of services intervention category encompasses items such as interactive work accommodation and RTW communication or planning, worksite consultation, and supervisor/case manager/stakeholder communication. Multicomponent interventions were sorted into 3 broad intervention categories: exercise with behavior-based approaches; clinic-based work-focused interventions, which built on the exercise-based interventions to include graded work-specific activities; and jobsite intervention, which included an active workplace component as part of the intervention.

QUALITY ASSESSMENT AND DETERMINING LEVELS OF EVIDENCE

Individual clinical research articles were graded and appraised using the evidence table and procedure resources from the Centre for Evidence-Based Medicine,²⁵⁹ Oxford, UK for diagnostic, prognostic, therapeutic, and exam/outcome studies (**APPENDICES E** and **F**, available at www.jospt.org), consistent with the APTA CPG Process Manual. Each study was independently reviewed by 2 GDG members and assigned a level of evidence, based on relevant information such as study design and methodology, sampling/blinding/concealment, study limitations, outcomes, and applicability to practice (an overview of general study information and evidence levels can be found in **APPENDIX G**, available at www.jospt.org). In the event of a disagreement between the 2 reviewers, a third independent reviewer was utilized. An abbreviated version of the grading system follows in **TABLE 1**.

	TABLE 1 Levels of Evidence			
I	Evidence obtained from high-quality diagnostic studies, prospective studies, randomized controlled trials, or systematic reviews			
II	II Evidence obtained from lesser-quality diagnostic studies, prospective studies, systematic reviews, or randomized controlled trials (eg, weaker diagnostic criteria and reference standards, improper randomization, no blinding, less than 80% follow-up)			
	Case-control studies or retrospective studies			
IV	Case series			
	Expert opinion			

DEVELOPMENT AND GRADING OF RECOMMENDATIONS

The GDG developed a summary of the evidence for each area of interest, considering the strengths and limitations of the body of evidence to develop recommendations (APPENDIX D, evidence tables and PICO questions). The GDG used BRIDGE-Wiz Version 3.0 (Yale University, New Haven, CT) to ensure consideration of evidence quality, potential benefits, harms, costs, and values, as well as the assumptions or judgments and rationale for any intentional vagueness in the formulation of the recommendations (resulting in a determination of the "level of obligation," such as "must," "should," "may," "should not," and "must not"). Grades for each recommendation were assigned through a consensus-based process, based on the key findings extracted from articles, strength of the evidence supporting the recommendation, and recommended grades/ definitions provided in TABLE 2. Each member of the GDG reviewed the supporting evidence for each recommendation and completed a Delphi process that required at least 85% consensus of all GDG members.

DESCRIPTION OF GUIDELINE REVIEW PROCESS AND VALIDATION

Guideline development methods, policies, and implementation processes are reviewed at least yearly by the AOPT's CPG Advisory Panel, including consumer/patient representatives, external stakeholders, and experts in physical therapy guideline methodology.

This CPG underwent multiple formal reviews. The complete CPG draft was reviewed by invited stakeholders representing CPG methodology and a variety of clinical perspectives, including physical therapists, occupational therapists, physicians, chiropractors, psychologist vocational and disability specialists, and ergonomists, as well as academics/ researchers, employer representatives, self-insured stakeholders, claims reviewers, policy makers, a legal representative, and medical/case management stakeholders. The draft was posted for public review on www.orthopt.org and a notification of the posting was sent to the members of the

AOPT of the APTA, Inc. E-mail notifications of the public comment period were also sent to the following APTA academies: Academy of Acute Care, Academy of Cardiovascular and Pulmonary Physical Therapy, Academy of Education, Federal Physical Therapy Section, Academy of Geriatrics, Academy of Hand and Upper Extremity, Health Policy and Administration Section, Academy of Neurologic Physical Therapy, Academy of Oncology, Academy of Pediatric Physical Therapy, Academy of Pelvic Health, Private Practice Section, and the American Academy of Sports Physical Therapy. Public respondents identified as health care practitioners (86%), academic educators (24%), clinical educators (18%), researchers (18%), other (workers' compensation, physical therapy director, business owner, regulator leader, functional evaluator, clinical care specialist; 14%), administrators (7%), health care consumers (5%), claims reviewers (4%), and policy makers (2%). Reviewers completed online surveys rating the clarity, feasibility, and validity of the CPG recommendations. Additional data collection focused on feedback regarding the most helpful parts of the guideline and options for implementation, as well as general feedback. All comments, suggestions, and feedback from the expert reviewers, public, and consumer/patient representatives were reviewed by the authors and editors for consideration and revisions, and were used to develop the final document.

This CPG was issued in 2021, based on publications in the scientific literature between January 1999 and August 2020. It will be considered for review in 2025, or sooner if new clinically significant evidence becomes available. Annual literature searches and abstract reviews will be completed by the AOPT's Occupational Health Special Interest Group Research Committee, with GDG reformation/planning beginning no later than 2023 for methodology updates and timeline development.

DISSEMINATION AND IMPLEMENTATION

In addition to publishing this guideline in the Journal of Orthopaedic & Sports Physical Therapy (JOSPT), it will

TABLE 2

Grades of Recommendation

	On the of December 1997 Character of December 1997				
Gra	des of Recommendation	Strength of Evidence			
A	Strong evidence	A preponderance of level I and/or level II studies support the recommendation. This must include at least 1 level I study			
В	Moderate evidence	A single high-quality randomized controlled trial or a preponderance of level II studies support the recommendation			
С	Weak evidence	A single level II study or a preponderance of level III and IV studies, including statements of consensus by content experts, support the recommendation			
D	Conflicting evidence	Higher-quality studies conducted on this topic disagree with respect to their conclusions. The recommendation is based on these conflicting studies			
E	Theoretical/foundational evidence	A preponderance of evidence from animal or cadaver studies, from conceptual models/principles, or from basic sciences/ bench research support this conclusion			
F	Expert opinion	Best practice based on the clinical experience of the guideline development team			

be listed on the web pages of the AOPT, APTA, and ECRI Guidelines Trust, pending approval. These web pages have unrestricted public access. The CPG has been submitted for inclusion in the ECRI Guidelines Trust (guidelines.ecri.org). Implementation tools and associated implementation strategies to be made available for employers, patients, physicians, surgeons, clinicians, educators, payers, policy makers, and researchers are listed in **TABLE 3**.

BARRIERS, FACILITATORS, AND RESOURCES IMPACTING IMPLEMENTATION

A potential barrier to implementation of this CPG is that physical therapist management of individuals who have experienced work limitations or participation restrictions may require evaluation and treatment strategies that are typically provided by clinicians with expertise across multiple areas of physical therapist practice. For example, an individual with an uncomplicated musculoskeletal problem may RTW following a short treatment episode by a physical therapist working in an outpatient clinical facility with a practice emphasis on orthopaedics, whereas an individual with a complicated brain injury or a cardiopulmonary condition typically requires multiple specialists in those clinical areas, in addition to those who focus on worker rehabilitation and work-related functional performance. Clinical integration and collaboration based on clinical strengths are needed to ensure patients receive the necessary care.

Physical therapists who work with patients to achieve RTW goals should ensure they have the training and skills to navigate the multifactorial nature of the RTW process discussed in this CPG. Monetary, time, and personnel resource demands may pose implementation barriers. In addition, time and human resources necessary for communication and coordination with employers and other stakeholders involved in navigating the workers' compensation system may be perceived as barriers to implementation. Physical therapists are encouraged to use this CPG to enhance collaboration and process flows with the other stakeholders, including external case administrators and medical team members who may use similar professional guidelines to reduce needless work disability.²⁹⁰ Use of the algorithm and audit tools found at the end of this CPG will help improve efficiency and effectiveness, limiting the cited barriers to implementation.

While clinical practice changes are a key part of successful guideline adoption, systems factors such as employer communication, availability of job demand information/job descriptions, transitional work policies, and payment conventions can also be facilitators or barriers. Attempts to optimize work participation may be influenced by shared efforts to optimize communication and development of systems that incorporate work rehabilitation interventions within the workplace. This CPG may serve as a catalyst for discussion and inform collaborative dialog among employers, insurers,

TABLE 3

Planned Strategies and Tools to Support the Dissemination and Implementation of This CPC

Tool	Strategy
JOSPT's "Perspectives for Patients" and/or "Perspectives for Practice" articles	Patient- and clinician-oriented guideline summaries available at www.jospt.org
Clinician's decision tree and Quick-Reference Guide	Summary of guideline recommendations, with guidance for clinicians to help with risk assessment, examination, and development of a plan of care, available at www.orthopt.org and included in professional development modules
Clinician chart review audit checklist	Available at www.orthopt.org and included in professional development modules. Promote via AOPT member news. Content available for inclusion in electronic health records
CPG+ analysis and translational aid for applying the CPG to practice	APTA review process. AGREE II conducted by a team of experts
Presentation of the CPG at interdisciplinary meetings and sympo- sium presentations	Develop abstract/core presentation materials based on stakeholder reference guide
Webinars: educational offering for health care providers	Guideline-based instruction available for practitioners at www.orthopt.org or in collaboration with other APTA component organizations
Develop core competencies for entry-level/advanced practice	Provide the CPG to program directors and faculty. Collaboration between the OHSIG, Education Committee of the AOPT, and APTA Academy of Education; resources such as a slide deck for faculty
Non-English versions of the guidelines and guideline implementa- tion tools	Development and distribution of translated guidelines and tools to JOSPT's international partners and global audience
Development of a clinical research agenda	Collaboration between the OHSIG and AOPT, available at www.orthopt.org
Executive review of the CPG for advocacy, policy makers, and legislators	Collaboration between the OHSIG, AOPT, and APTA, available at www.orthopt.org. Development of a presen- tation for APTA component engagement with state departments of labor and other local stakeholders
	arch 땅 Evaluation II; AOPT, Academy of Orthopaedic Physical Therapy; APTA, American line; JOSPT, Journal of Orthopaedic 땅 Sports Physical Therapy; OHSIG, Occupational Health

employment stakeholders, and health care policy makers in an effort to address practices or policies that create barriers to RTW or staying at work. The CPG can also be used in discussion with local, state, or national medical rehabilitation and case management groups, policy makers and insurers for multistakeholder problem solving, systems review, process improvement, and efforts to develop continuous improvement initiatives.

The recommendations in this CPG provide a framework for integration of best practice into local settings. This CPG can guide clinicians and facilitate cost-effective and efficient rehabilitation of individuals with work-limiting conditions. The adoption of clinical pathways in local practices to support optimal patient management has been gaining popularity in the care of injured workers. Another facilitator may be a commitment to pursue implementation across a network of health care providers to collaboratively manage patients with an estimated high risk of prolonged recovery following a work-related injury. Initial indicators of guideline adoption will likely be found in local, regional, or network outcomes measurement, based on intentional continuous improvement projects. Development of a clinical research agenda and/or partnership with policy or case management groups may also be viable ways to identify and monitor adoption of the guideline and outcomes. Integration of a minimal data set into outcomes registries may result from collaborative stakeholder efforts to develop a common data set that crosses multiple health and administrative stakeholder groups. Additional barriers, facilitators, and evidence gaps are noted in specific evidence synthesis areas throughout this review.

INCIDENCE AND PREVALENCE Workplace Injuries

Data from 2018 from the US Bureau of Labor Statistics (BLS) identified more than 2.8 million nonfatal workplace injuries and illnesses, with more than 900 000 occupational injuries and illnesses requiring time away from work and another 700 000 cases involving job transfer or restriction.^{303,322} Occupations with the highest number of injuries include laborers, heavy and light truck drivers, nursing assistants/nurses, order fillers/stockers, retail sales, maintenance, construction, and cleaners.¹⁶⁴ The distribution of injuries and illnesses in 2018, categorized by body part, showed that injuries of the upper extremity were most common at 32%, followed by lower extremities (24%), trunk (22%), multiple body parts (10%), head and neck (10%), and body systems (2%).³¹⁰ Falls, slips, and trips accounted for 27% of the private occupational injuries and illnesses in 2018.^{310,315}

Active claims data from the National Safety Council showed that workplace injuries during 2018 resulted in 105 million lost workdays.²³⁵ The leading type of injury or illness was

sprain, strain, or tear, with 308 630 days away from work (DAFW) accounting for 34% of total cases.³⁰⁹ Fractures were another leading cause of injury that accounted for 8.5% of injuries, with a median of 31 DAFW.

Reported work injuries likely underestimate the magnitude of the problem of restricted work participation. A number of studies have also found that work-related injury or illness may not be reported because of administrative barriers, regulatory noncompliance, data-entry errors, fear of reprisal/ job security, or pressure to use personal insurance.^{72,96,201,202}

Long-term Disability and Limited Work Participation

In 2018, there were 8.5 million workers with disabilities receiving disability insurance through the US Social Security Administration.³²⁰ While estimates showed that about 10% of recipients entered the program by determination of work disability through workers' compensation, the remainder have severe medical conditions that restrict basic work-related activities or substantial amounts of work.⁷⁵ The musculoskeletal/connective tissue diagnostic grouping and mental disorders each accounted for approximately 30% of conditions impacting disabled workers.³²⁰

The Social Security Administration estimates that more than 1 in 4 individuals currently 20 years of age will have a medical disability negatively impacting their work ability before they reach retirement age.³²¹ Data from the National Health Interview Survey (NHIS) reported that approximately 5% of individuals between 18 and 44 years of age describe themselves or someone in the household/family as limited or unable to work, and this number increased to approximately 15% of individuals aged 45 to 64 years.³¹⁷ The NHIS also found a total of 171 million lost workdays attributed to illness or injury in the past 12 months; 58% of working-age individuals missed no work, 19% missed 1 to 2 days of work, 13% missed 3 to 5 days, and 10% missed more than 6 days.316 While this CPG focuses on work-related illness or injury, the overlap in occupational and nonoccupational musculoskeletal factors between workers' compensation and disability may help reduce work absence and associated costs.

ECONOMIC BURDEN

The total cost of work injuries in the United States in 2018 was \$170.8 billion, which included direct and indirect costs related to wages/productivity (31%), medical expenses (20%), and administrative expenses (34%). The remainder was composed of employers' uninsured costs (such as investigation, reporting, and property damage).²³⁵ While care following work injury may be limited to simple first aid or basic medical care, claims costs per injured worker average between \$900 and \$1100.^{195,235} Using a musculoskeletal problem as an example, the overall costs for a sprain/strain

injury range from approximately \$16 000 (National Safety Council) to \$32 000 (Occupational Safety and Health Administration).²³⁵ The costliest causes of workplace injuries include overexertion, falls, being struck by equipment or an object,¹⁹⁹ motor vehicle accidents, or burns.²³⁵

While only 0.5% of individuals who experience injuries that are work related will be considered permanently and totally disabled under workers' compensation, data from the Social Security Administration show that individuals experiencing work absence had double the risk of receiving disability benefits.²⁴⁷ After 10 years, 6% of individuals with medical-only claims received Social Security Disability Insurance payments, compared to 12% of those with work absence.²⁴⁷ Social Security Disability Insurance beneficiaries include individuals who are disabled and unable to work, even if the disability is not related to a work injury. In 2018, workers receiving disability payments through Social Security cost \$143.7 billion overall, which accounted for almost 75% of disability insurance payments.³²⁰ The Centers for Disease Control and Prevention estimates that the societal cost of work-related injury, illness, and fatalities could have been as high as \$2.2 trillion from 2007 to 2015.²³⁴ The interdependence of health and work participation makes a single approach to determining the economic burden of work-limiting conditions difficult.

Both health and illness can impact work productivity and performance, creating work limitations and difficulty with sustained work participation. Unum paid \$3.8 million for long-term disability claims; the top 5 claims were related to cancer (17%), back disorders (13%), injury (12%), cardiovas-cular disorders (9%), and joint disorders (9%).³⁰⁸

CLINICAL PRACTICE GUIDELINES Diagnosis/Classification

Work-limiting injury or illness is diagnosed or classified in a number of ways. Medical and regulatory diagnosis information most often follows the International Classification of Diseases (ICD). However, it is impractical to comprehensively list the extensive ICD codes relevant to work-limiting problems, and the use of codes that focus on body functions and structures has limited relevance in a guideline focusing on activity and participation limitations.

Current approaches to RTW are grounded in principles of function and participation presented in the ADA³¹⁸ and the ICF. The ADA focuses on the work ability of the patient/ worker—assessing an individual's ability to perform the fundamental duties (or demands) of her or his job. This means that a functional gap analysis is conducted to identify a work limitation diagnosis/diagnoses, as well as a review of modifications (or accommodations) that would help the worker bridge performance gaps and successfully perform work tasks. Any residual gaps in work ability form the basis of functional goal setting. The benefit of this approach is that it is tailored to the individual, but it also complicates attempts to standardize measures or classification of function, as there is no single standard for activity/participation-based diagnosis/classification.

Kaech Moll et al¹⁷¹ used a Delphi approach to identify a set of clinically appropriate ICF categories relevant to physical therapist practice internationally, which were broad enough to capture the variability of vocational demands for RTW interventions while still being narrow enough for practical use (**TABLE 4**). Many of the "mobility" domain items identified by Kaech Moll et al¹⁷¹ are consistent with generally accepted taxonomies/terminologies describing job demands in the workplace. These include the Occupational Requirements Survey³¹¹ and Dictionary of Occupational Titles,⁸⁸ which functionally connect clinical, practical, and regulatory considerations of job matching and work participation outcomes. The ICF categories of interpersonal interactions and environmental/support and relationship also address potential risk factors for delayed or restricted work participation.

Evidence Summary and Rationale

The isolated use of diagnosis based on body functions and structures leaves gaps in understanding work limitations and prognosis, and is not consistent with legal and regulatory guidance that considers the worker's ability to perform tasks with or without accommodation (eg, modification of job processes or equipment). The limited ICF activity and participation domains related to work or vocational demands that resulted from the international Delphi study are consistent with legal guidance and serve as a manageable way for clinicians to classify work-related activity and participation. Relevant domains include mobility (position changes, material handling, hand and arm use, walking/ moving, and transportation), self-care, and vocational training. The evolution of function and participation classification and diagnosis is consistent with the American College of Occupational and Environmental Medicine guideline that described the value of identifying clear functional work limitations more than a decade ago.²⁹⁰ Not accurately understanding work activity limitations can have negative impacts on communication, clinical decision making, RTW recommendations, the patient's work participation, and worker earnings.

Researchers have identified a set of classification and diagnostic domains that span multiple occupations and are clinically adaptable. Clinicians may choose to add or remove domains that are relevant to the needs of individual workers. The diagnostic domains outlined above are consistent with the upcoming 11th revision of the ICD (ICD-11), which includes the WHO Disability Assessment Schedule 2.0 and generic functioning domains found in the supplementary section for functioning, assessment, and problems.92,350 Research and policy updates in the area of functional diagnoses have been nominal compared to the ICD. While the costs of updating regulatory and insurance systems to accommodate a new set of diagnosis codes may be high, therapists can include relevant ICF diagnostic classifications in prognosis and goal-related documentation with minimal cost until the ICD-11 is implemented. While the GDG found that the classification/diagnostic domains in the Delphi study were key elements for describing work activity and participation-based diagnosis, it acknowledges the need for physical therapists to address relevant body functions and structures diagnosis to manage underlying physical health conditions.

Recommendation

F Physical therapists should document work-limiting diagnoses and relevant goals during examination and care planning, using relevant ICF domains, including lift/carry, posture/positional changes, walking/moving around, hand/arm use, self-care/transfers, ability to use transportation, and interpersonal relationship skills.

TABLE 4

ICF Activity and Participation Domains Related to Work and Included in Examination^a

Code	Title of Domain	Description
d4	Mobility	Changing body position or location or by transferring from one place to another by carrying, moving, or manipulating objects; by walking, running, or climbing; and by using various forms of transportation
d410	Changing basic body position	Getting into and out of a body position and moving from one location to another, such as getting up out of a chair to lie down on a bed, and getting into and out of positions of sitting, standing, kneeling, or squatting
d415	Maintaining a body position	Staying in the same body position for carrying out a task (includes lying, squatting, kneeling, sitting, and standing)
d420	Transferring oneself	Moving from one surface to another, such as sliding along a bench or moving from a bed to a chair, without changing body position
d430	Lifting and carrying objects	Raising up an object or taking something from one place to another (includes lifting; carrying in the hands or arms or on shoul- ders, hip, back, or head; putting down)
d440	Fine hand use	Performing the coordinated actions of handling objects, picking up, manipulating, and releasing them using one's hand, fingers, and thumb (includes picking up, grasping, manipulating, and releasing)
d445	Hand and arm use	Performing the coordinated actions required to move objects or to manipulate them by using hands and arms (includes pulling or pushing objects, reaching, turning or twisting the hands or arms, throwing, catching)
d450	Walking	Moving along a surface on foot, step by step, so that one foot is always on the ground (includes walking short or long distances; walking on different surfaces; walking around obstacles, and walking forward, backward, or sideways)
d455	Moving around	Moving the whole body from one place to another by means other than walking, such as climbing over a rock or running down a street, skipping, scampering, jumping, somersaulting, or running around obstacles
d460	Moving around in different locations	Walking and moving around in various places and situations, such as walking between rooms in a house, within a building, or down the street of a town
d470	Using transportation	Using transportation to move around as a passenger (includes using human-powered transportation, using private motorized or public transportation, using humans for transportation)
d475	Driving	Being in control of and moving a vehicle or the animal that draws it (includes driving human-powered transportation, motorized vehicles, animal-powered vehicles)
d5	Self-care	Caring for oneself, washing and drying oneself, caring for one's body and body parts, dressing, eating and drinking, and looking after one's health
d7	Interpersonal interactions and relationships	Carrying out the actions and tasks required for basic and complex interactions with people (strangers, friends, relatives, family members, and lovers) in a contextually and socially appropriate manner
d825	Vocational training	Engaging in all activities of a vocational program and learning the curriculum material for preparation for employment in a trade, job, or profession
e3	Support and relationship	People or animals that provide practical physical or emotional support, nurturing, protection, assistance, and relationships to oth er persons, in their home, place of work, or in other aspects of their daily activities. The environmental factor being described is not the person or animal, but the amount of physical and emotional support the person or animal provides

"Adapted from the ICF Browser (https://apps.who.int/classifications/icfbrowser/) and last accessed on April 19, 2020 (recreation and leisure was removed due to the focus on worker role in this clinical practice guideline).

clinical practice guidelines Clinical Course

For this CPG, we interpret clinical course in the context of work limitation or participation restriction. The literature in the area of RTW is vast and varies by condition. A full review of the evidence on RTW is not feasible. However, national estimates of work injury and RTW are publicly available from the BLS and the Occupational Safety and Health Administration for work-related injuries, and we provide a summary below that may be informative for clinical decision making.

DURATION OF CARE

Work disability following occupational injury is generally temporary, with a duration of less than 1 month, although there is often long-term incapacity in cases where work absence extends more than 3 to 6 months.⁴⁵ Data across all injuries and illnesses showed a gross median of 8 to 9 days of time lost or DAFW.³¹³ A categorical breakdown of the data shows that 42% of individuals RTW in 1 to 5 days, another 12% at 6 to 10 days, 11% at 11 to 20 days, 6% at 21 to 30 days, and 30% of cases extended beyond 30 days.³¹⁴

For musculoskeletal problems involving sprains/strains, pain, or tendinopathies, data showed a median of 8 to 14 days of work absence.^{309,313} Problems related to the upper extremities, wrist, and knee all tended to exceed the gross median time lost (medians of 21, 17, and 21 days, respectively), while more specific conditions such as fractures, carpal tunnel syndrome, amputations, and repetitive motion problems were associated with a median time loss of 30 or more days.³⁰³

Median time-loss data differed by worker age and type of work. A median time loss of 5 to 8 days was noted for workers younger than 45 years of age, rising to 11 to 14 days for individuals aged 45 years and older.³⁰⁹ Industrial classification/ type of work can also impact work recovery: some of the highest median days of time lost occurred in transportation/warehousing (71 days), construction (55 days), manufacturing (48 days), retail (42 days), and health care/social assistance (30 days) jobs, which may require high levels of physical demand or significant amounts of material handling.³¹⁴

Data were also collected for days of job transfer or restriction. Cases of job transfer and restricted duty have essentially doubled over the last 20 years, demonstrating that modified or altered work strategies are consistently used for workers with musculoskeletal conditions.³¹² **TABLE 5** shows 2016 data for DAFW and days of job transfer or restriction in selected industries to help illustrate that significant numbers of workers are participating in modified duty at the workplace during injury recovery.

Median days of restricted duty or job transfer for musculoskeletal disorders ranged from 13 to 24 days.³¹² Survey data for restricted duty or job transfer days for workers commonly evaluated by physical therapists included back-related conditions (ranging from 12 to 20 days), shoulder-related conditions (15-30 days), wrist-related conditions (9-44 days), and knee-related conditions (14-23 days).³¹²

Identification of those at risk for long-term work disability continues to be a challenge, as many extended or high-cost claims are often not identified during initial examination or the early stages of care.^{107,268,340} This CPG has therefore emphasized early identification of risks for delayed RTW to help clinicians identify, address, and communicate information that may help reduce needless work disability by facilitating appropriate interventions.

TABLE 5

2016 Data on the Number of Nonfatal Occupational Injuries and Illnesses Involving DAFW and DJTR^a

Industry	Total DAFW	Total DJTR	Total Musculoskeletal DAFW	Total Musculoskeletal DJTR
Beverage and tobacco product manufacturing	2690	4280	1100	2250
General merchandise stores	25340	36010	8640	15760
Couriers and messengers	13070	12400	5890	6480
Waste management and remediation	6710	3950	1610	1740
Hospitals	52190	38860	23510	21670
Accommodation	19200	17420	6090	6550
Abbreviations: DAFW, days away from work; DJTR, days of job transfer or restriction.				

^aAdapted from www.bls.gov. Values are n.

Evidence Synthesis and Rationale

Data from the BLS indicate that approximately 70% of individuals injured at work RTW 1 week to 1 month post injury, and 30% of workers will return later than 1 month post injury.³⁰⁹ Over the past 2 decades, there has been a paradigm shift in work culture and health care to reduce work absence and disability through increased use of modified/restricted work duties following injury. The course of care and clinical progression of workers may be impacted by health conditions (body structures/body functions), age (older/younger than 45 years old), and role-specific elements such as industry/type of work (participation). While there are some concerns about injury underreporting and there is research on specific injury, diagnosis, or occupation injury subgroups,^{72,96,201,202} the size and scope of the BLS data mean that the BLS is often considered the most comprehensive single source of publicly available data on work injuries when compared to the costs and difficulty of accumulating similar volumes of data or accessing proprietary data. Data from the BLS and physical therapist outcome registries (or proprietary/membership-based data sources) can be used to help physical therapists identify typical prognoses and outliers based on aggregate data. (Examples of common proprietary benchmark guidelines include the Occupational Disability Guidelines [ODG]²⁴⁵ and the American College of Occupational and Environmental Medicine's Occupational Medicine Practice Guidelines.⁷)

Recommendation

F Physical therapists may document reference data related to injury type, affected body part, occupational category, and age to form a prognosis and to develop an individualized RTW plan.

CARE DELIVERY PATTERNS

Two studies examined care that included physical therapy or chiropractic as the primary provider of services, and both reported benefits related to days of work absence (and related wage replacement costs).^{30,294} Blanchette et al³⁰ studied characteristics associated with the timing of the first health care consultation for injured workers. While the average time to referral was just over 2 days overall, most workers received the first consultation within 7 days. Physical therapy referral averaged 5 days but was still sooner than the 16-day average when physician referral was required. Longer time to care was associated with a significantly longer episode of care in individuals experiencing their first compensable injury (hazard ratio [HR] = 0.98; 95% confidence interval [CI]: 0.97, 0.99), and each day of delay in initial consultation resulted in a 2% drop in the HR related to ending compensation.³⁰ First health care consultation occurred significantly sooner for men, for those previously compensated, and when early RTW programs were available.30 Stephens and Gross294 evaluated the impact of a soft tissue injury continuum of care,

with a variety of services offered in different stages of care, for patients filing uncomplicated soft tissue work injury claims. The study found that primary care from physical therapists, chiropractors, or medical providers was indicated in the initial 6 to 8 weeks following a claim. In the second stage, claimants who remained off work at 6 to 8 weeks were referred for multidisciplinary assessment to identify RTW barriers and to determine the most appropriate subsequent care (which could include continued care by the primary provider or multidisciplinary rehabilitation). The continuum of care model demonstrated significant positive improvement in RTW outcomes for the intervention group (HR = 1.54; 95% CI: 1.50, 1.58) compared to a concurrent reference group composed of injured workers with fractures and traumatic non-soft tissue injuries (which were not anticipated to show changes based on the altered clinical course). Appropriate timing of multidisciplinary assessment resulted in a positive reduction in work absence duration (HR = 8.67; 95% CI: 7.02, 10.70) compared to nonadherent care.²⁹⁴ Carlsson et al⁵⁴ found that multidisciplinary care was not of benefit early in the course of care for individuals with musculoskeletal care/psychiatric problems. The number of days on sick leave was significantly higher (P = .038) in the intervention group with early multidisciplinary care.54

Bernacki et al²⁴ followed data from workers' compensation claims from the state of Louisiana, noting that 43% of injured workers who experienced lost time received services billed in the 97xxx Current Procedural Terminology code series (Physical Medicine and Rehabilitation), which totaled 4% of the total amount paid on the claims. Nine percent of claims involved care from a pain management physician.

Gaps in Knowledge

Additional research into timing and costs of care/interventions based on risk stratification and clearly designated intervention groups may provide additional information to refine 1 or more optimized care continua for clinicians in the future.

Evidence Synthesis and Rationale

Physical therapists may provide services as a primary provider or following referral.^{30,294} Stephens and Gross²⁹⁴ reported that staged care initiated with a physical therapist, chiropractor, or physician, followed by a comprehensive multidisciplinary evaluation at 6 to 8 weeks for those who had not returned to work, resulted in significant improvement in RTW outcomes compared to care that deviated from the recommended multidisciplinary evaluation timeline or other key continuum elements. Blanchette et al³⁰ reported that the number of days until initiating the first consultation can impact duration of compensation (with average care initiated in about 2 days and worse results associated with a delayed start of care beyond 7 days), which should be considered when the

Journal of Orthopaedic & Sports Physical Therapy® Downloaded from www.jospt.org at on August 2, 2021. For personal use only. No other uses without permission. Copyright © 2021 Journal of Orthopaedic & Sports Physical Therapy®. All rights reserved. physical therapist is the first point of care. While US physical therapist and chiropractic license provisions may be accessible/cost-effective, state regulations and/or insurer policies may limit the ability of physical therapists to act as primary care providers following work injury, which creates a gap in clinical practice (related to US physical therapist practice). Many other countries allow physical therapists to act as entry points of care for work-limiting injury and illness. Stephens and Gross²⁹⁴ noted that primary care was not recommended for conditions that would spontaneously resolve (which minimizes potential harms of medicalization and inefficient care). No safety concerns were identified in the research, and this is consistent with outside research and practice act updates (which include referring to appropriate providers when client presentation or conditions are outside the scope of physical therapist practice).^{18,229,246} In some cases, physical therapists may also seek professional development opportunities to enhance skills related to the identification of work limitations. participation restrictions, and accommodation consultations.

There was no evidence of benefit from initiating multidisciplinary assessment with a care team composed of a physician, multiple therapists, and a psychologist before 8 weeks.^{54,294} Cost and duration of care may be unnecessarily increased when multidisciplinary care is initiated too early, especially when individuals may not demonstrate risks associated with delayed RTW. Although the continuum of care presented by Stephens and Gross²⁹⁴ considered services provided by multiple providers, one of the strongest effects came from the timing of the multidisciplinary assessment at approximately 8 weeks post injury, allowing for a cross-discipline standard of care. While the research did not discuss specific pathways post multidisciplinary care, there is research on this topic discussed later in the review.

Recommendations

C Physical therapists may serve as the first health care provider up to 8 weeks after injury, according to regulatory scope and expertise, with the initial consultation occurring within the first 7 days following injury.

B For workers who have been out of work for 6 to 8 weeks, physical therapists should engage in a multidisciplinary assessment to collaboratively determine the most appropriate plan of care and address potential barriers to work participation.

THERAPEUTIC ALLIANCE

Work disability is recognized as a multifactorial problem that is influenced by factors extending beyond medical diagnosis or worker characteristics.²⁰³ One aspect of physical therapy management is the therapeutic alliance, also referred to as the working alliance, between the clinician and patient. Therapeutic alliance has been described as the social connection between therapist and patient.^{97,104,136,215,295} It has 3 main components: (1) therapist-patient agreement on goals, (2) therapist-patient agreement on interventions, and (3) the affective bond between the therapist and patient.⁹⁷ Articles addressed in this area considered the relationship between the worker and the health system and its impact on duration of work absence and barriers or facilitators regarding RTW outcomes.

A systematic review of qualitative articles by Kil-gour et al182 looked at 13 medium- and high-quality articles that considered the impact of workers' experiences after work injury on their recoveries (not specific to RTW) and the interactions between injured workers, health care providers, and workers' compensation insurers (using an 18-item quality assessment framework and a meta-ethnographic method of synthesis). Although research was considered in varied countries, worker experiences were found to be similar across studies. Findings showed that health provider-worker interactions can be both healing and harming. The authors considered how interactions can influence the care provided within several theme areas. Themes included claim legitimacy, minimizing workers' compensation system intrusions in the health care provider-injured worker relationship, and a broad category called "nontherapeutic encounters" (encompassing limited ability to obtain information, interactions with nontreating examiners, and diagnosis/treatment difficulties).182 While supportive worker-focused interactions were found to be important to injured workers, negative or difficult interactions created more adversarial relations.¹⁸² Key concepts identified for promoting positive provider-worker interactions included demonstrating respect and understanding, assuming legitimacy, educating workers on process considerations, good communication, providing a supportive environment to allow workers to ask questions and voice concerns, and avoiding bias, stigma, stereotyping, or hostility.¹⁸² Butler and Johnson⁴⁹ examined worker satisfaction using 2 components: bedside manner (took my pain seriously, listened to me, explained the injury and treatment) and effectiveness of care (provider delivery of active versus passive elements of care). The study found that workers were more concerned with the effectiveness of care than with the bedside manner component of satisfaction; 1 SD of positive change in workers' satisfaction with health providers reduced claim duration by about 25%.

Muenchberger et al²³² conducted a multistage study that identified 9 key clinical factors and 3 clusters impacting recovery trajectory. In addition to progressive/supportive employer policies regarding RTW, clinically useful elements found to facilitate RTW included clear RTW goals, communication between the medical team and injured worker, and timeliness/intensity of rehabilitation.

Azoulay et al¹⁷ performed a pilot study to investigate the effect of medical provider agreement and the patient's perceptions regarding care management for back pain. The majority (97.1%) of patients agreed with their physical therapists' management of their condition and believed their care was consistent with the physician-referred care. Patients disagreeing (28.6%) with their physician on medical management did not RTW later; however, they were less satisfied with their medical care (P = .05) and catastrophized more about their pain (P = .03).

Kirsh and McKee¹⁸⁴ studied the experiences of injured workers, identifying a range of financial, emotional, and physical hardships that were attributed to limited input into medical care planning and insufficient information concerning their rights or RTW processes. More than half of workers felt understood or respected by health professionals and coworkers, but not necessarily by employers, insurance boards, or society.¹⁸⁴ Recommendations for health providers to consider include working from a perspective of claim legitimacy, including the worker in treatment planning, and improving workers' access to information about their rights.

Gaps in Knowledge

Research related to measuring working or therapeutic alliance, identifying meaningful thresholds of patient-provider agreement on alliance, the impact of worker engagement/ readiness for change, and provider bias could further improve the ability to make specific recommendations in this area. Additional clinical research on leveraging facilitators and overcoming barriers to achieving alliance will strengthen practical application of this content.

Evidence Synthesis and Rationale

There is moderate evidence^{44,97,114} that a worker's rehabilitation experience with health providers (and potentially the health care system) can influence the RTW trajectory of the worker,^{49,182} although research is limited on the exact nature and impact of the underlying factors. The studies in this section discussed potential for considerable influence of the working relationship as a component of care, noting the potential negative impact on RTW delays and services the worker may receive during care.182 While the majority of studies identified an impact of the worker-provider relationship, 1 study found that the provider-patient alliance did not impact RTW outcomes but did impact satisfaction.¹⁷ Another indicated that perceptions of care effectiveness may be more important than relational components in achieving positive RTW outcomes.⁴⁹ This study helps to illustrate the need to understand the impact and directionality of factors impacting the worker-provider relationship (and related outcomes). Within the context of this review, studies identified a number

of areas for reflection and consideration by clinicians who treat patients with work-limiting conditions. Maintaining a positive working relationship can help minimize work disability.^{184,232} Understanding workers' stressors, engaging in respectful communication, and seeking worker input regarding care decisions can help foster change strategies to reduce hardships and challenges that negatively impact RTW,^{184,232} but this does not mean workers and therapists necessarily need to agree on care.¹⁷ Appropriate (clinical and process-related) information, advice, and encouragement may also positively impact RTW.³³ Supportive worker interactions include respecting the worker and assuming legitimacy, ongoing communication, providing education, minimizing system intrusion on the provider-worker relationship, and avoiding bias, stigma, stereotyping, or hostility.¹⁸²

While the responsibility for implementing best practices lies with the clinical provider, resource costs of schedule time, payment policy, and systems factors may present real or perceived barriers to implementation. Physical therapists may be able to offset some of the pressures of systematic communication and authorization burdens using patient advocacy and evidence-based practice to justify care, but recognition of the therapist's critical thinking skills and systems streamlining to minimize administrative intrusions could help focus care delivery.

Recommendation

B Physical therapists should develop a therapeutic alliance by including the worker in RTW planning and engaging in work-focused supportive behaviors throughout the episode of care, documenting and addressing worker goals, preferences, and concerns.

TEMPORARY WORKERS AS A VULNERABLE POPULATION

Vermeulen et al^{333,335} conducted a series of studies focused on temporary workers who developed musculoskeletal disorders. In addition to clinical care, regulatory requirements in the study setting required insurance physicians to engage in specific discussion of and planning for RTW. Specific discussion of RTW was reported in 47% of cases, planning was noted in 19% of cases, and there was limited vocational rehabilitation referral for temporary workers.³³⁵ Using an RTW coordinator and a structured/stepwise participatory RTW program (development described in Vermeulen et al³³³) resulted in a nonsignificant delay in RTW during the first 90 days, followed by a significant advantage in RTW rate after 90 days, compared to usual care (HR = 2.24; 95% CI: 1.28, 3.94).³³²

Evidence Summary

Temporary workers may not have specific job duties to return to following injury. Lack of defined RTW job duties or

clear goals can delay return to employment for temporary workers.³³⁵ There is evidence that an interactive RTW process that identified work benefits, problem solved barriers

to RTW, and achieved consensus on an RTW plan through collaboration with an RTW coordinator was associated with engagement and minimized RTW delays.^{332,333}

Risk Factors for Delayed RTW

Journal of Orthopaedic & Sports Physical Therapy® Downloaded from www.jospt.org at on August 2, 2021. For personal use only. No other uses without permission. Copyright © 2021 Journal of Orthopaedic & Sports Physical Therapy®. All rights reserved.

Work disability and delayed RTW can be influenced by multiple factors, including physical determinants (including medical history and mental health), psychosocial issues, workplace considerations, and health care and regulatory systems.²⁰³ Risk factors for delayed RTW can be barriers to RTW, and we use these terms as synonyms in this CPG.²⁸⁶ The Psychosocial Flags Framework⁴⁶ is one approach that has been used in musculoskeletal literature to identify and address obstacles to working.254 Three commonly discussed categories or obstacles impacting RTW examination and care planning include yellow, blue, and black flags. Yellow flags include feelings, beliefs, judgments, and behaviors about symptoms, health conditions, and self-efficacy in their management.¹⁷⁸ Work-related barriers to recovery have been described as black and blue flags.^{237,283} Black flags describe the nature of work, elements of the workplace, and regulatory systems such as job demands/characteristics and the insurance or compensation system, while blue flags relate to worker perceptions of work environment, such as mental stress or lack of support.237,283 This section of the CPG has been organized into 2 areas: (1) client presentation and (2) socioeconomic and work environment factors. Client presentation includes factors that are identified through physical therapist examination, including history taking. Information related to socioeconomic and work environment factors may be communicated prior to examination (from employers or other health and insurance stakeholders) or during examination through history taking (with updates and clarifications throughout care). Factors that fit the flag designations are included throughout this section, but, in general, yellow flags are most likely included in client presentation, and factors that are considered blue and black flags are addressed as socioeconomic and work environment factors.

CLIENT PRESENTATION

Risks for delayed RTW or work disability have been associated with worker presentation, which includes demographic and psychosocial factors, medical history and mental health conditions, and reported functional status.

Age

Two prospective cohort studies,^{157,267} a secondary analysis of prognostic factors from a randomized controlled trial (RCT),²⁸⁹ and a prospective analysis of registry outcomes⁶⁷ found no impact of age on RTW or work absence in individuals injured at work. In contrast, there were 2 prospective cohort studies that found a negative association between age and work status.^{5,251} The study by Øyeflaten et al²⁵¹ analyzed the use of leave, pension, and vocational rehabilitation, controlling for age. While vocational services were associated with younger workers, sick leave and pension were associated with older age. The probability of using vocational rehabilitation services decreased with age and was estimated as a hazard rate ratio (HRR) of 0.76 (95% CI: 0.70, 0.83).²⁵¹

Two systematic reviews, one with 3 prospective and Ш 6 retrospective cohort studies²⁹⁷ and another with 29 studies (including 7 RCTs, 6 prospective cohort studies, and a variety of lower-quality studies),²⁶³ along with several other studies, including a lower-quality RCT,²¹⁰ a prospective cohort study,²⁰⁸ a prospective observational study,²⁷³ and a retrospective cohort study,223 identified older age as a negative factor for working status/RTW. One review concluded that older age was associated with poor RTW outcomes and a decreased likelihood of finding work upon recovery,263 while other studies found a correlation between increasing age and slower claim closure, but not overall RTW or recurrence.^{4,48,143} Age was not found to be a significant predictor of RTW for individuals with shoulder and upper extremity problems^{14,189} or arthritis.⁷⁶ Duration of care and job loss were also found not to be associated with age for individuals with back pain.146,170

Sex

Abegglen et al⁵ reported that men were more at risk of more days of work disability and more complicated recovery 18 months following work injury than women (P<.001). In a 4-year study encompassing diverse diagnoses and vocations by Øyeflaten et al,²⁵¹ women were found to have a significantly greater risk of not returning to work (HRR = 0.73; 95% CI: 0.57, 0.94), receiving partial disability (HRR = 1.81; 95% CI: 1.00, 3.26), or receiving full disability (HRR = 2.08; 95% CI: 1.23, 3.49). Men more frequently had musculoskeletal diagnoses (58%), while women more often had a mental diagnosis (55%; P<.001).²⁵¹ Two RCTs found that sex did not impact RTW in workers with back pain.^{289,296}

Female sex was associated with extended absence and poor RTW outcomes in a systematic review by Street and Lacey²⁹⁷ and several other studies.^{4,146,223} Street and Lacey²⁹⁷ included 3 prospective and 6 retrospective cohorts, and identified the traditional role of women, a

RESTRICTED WORK PARTICIPATION: CLINICAL PRACTICE GUIDELINES

caregiver/home role, as an influence on longer recovery times or not returning to work. In contrast, Aas et al¹ found that women in a prospective cohort study had higher RTW rates and shorter work absences following brain injuries. Keeney et al¹⁷⁷ found that women were less likely to experience back reinjury compared to men (odds ratio [OR] = 0.60; 95% CI: 0.47, 0.81).

In a systematic review, Rinaldo and Selander²⁶³ included 3 studies that identified sex as a risk factor for work disability; 1 RCT found that sex was not a risk factor related to RTW, while a pair of prospective and retrospective cohort studies disagreed on which sex was more at risk for disability. Kvam et al¹⁹⁰ identified conflicting results in a prospective cohort, finding women less likely to achieve "full return to work" (OR = 0.09; 95% CI: 0.02, 0.48), but no relationship was found between sex and parttime RTW or disability pension. Lydell et al²⁰⁸ found that women were less likely to be engaged in sustained full-time work after 5 years (OR = 0.310; 95% CI: 0.104, 0.922), but not at 10 years.

Evidence Summary

There is conflicting evidence on the role of age and sex as risk factors for delayed RTW and work participation following injury. Research indicated that other factors, such as social^{190,297} and economic considerations,²⁹⁷ may influence the relationship between sex and delayed RTW. While there may be subgroups where these factors are relevant, confounding social role assumptions, vocational factors and other factors limit overarching recommendations in this area.

Recommendation

Based on conflicting evidence, a physical therapist should not use age and sex as independent risk factors for delayed RTW and restricted work participation following injury.

History of Restricted Work Ability and Prior Sick Leave

Øyeflaten et al²⁵¹ found that individuals with previous long-term sick leave of more than 12 months for musculoskeletal or mental health conditions had a 3-fold higher risk of delayed RTW than those without prior sick leave (HRR = 3.13; 95% CI: 1.51, 6.46).

Injury Type and Severity

Hou et al¹⁵⁷ found no difference in duration of work absence following traumatic work-related injury based on the type of injury (low-energy cutting or crushing injuries versus high-energy motor vehicle, fall, or strike accidents), or in duration of hospitalization (less than or more than 14 days). Schultz et al²⁷⁹ found that study participants with subacute back pain were 7 times more likely to RTW than individuals with chronic problems.

A systematic review by Street and Lacey²⁹⁷ with 3 prospective and 6 retrospective cohort studies reported that greater injury severity and a diagnosis of carpal tunnel syndrome or back or neck injury were predictive of poor RTW outcomes such as longer recovery periods.

Aas et al¹ found that individuals with acquired brain injury without comorbidities (HR = 0.519; 95% CI: 0.336, 0.802) and those with mild cognitive impairments (HR = 0.404; 95% CI: 0.214, 0.763) returned to work earlier compared to those who had comorbidities or moderate cognitive impairments.

Hebert and Ashworth¹⁴³ reported that amputation level, number of surgical procedures, and length of hospital stay were significantly related to days of total disability following lower extremity amputation. Each additional surgical procedure accounted for 52 additional days of disability, each day of acute care resulted in 10 additional days of disability, and there were more DAFW for transtibial (mean \pm SD, 676.4 \pm 100.4 days) or transfemoral amputation (mean \pm SD, 684.6 \pm 122.1 days) compared to toe amputation (mean \pm SD, 126.8 \pm 26.3 days). Significantly more days of work absence were also noted following transtibial amputation compared to a partial foot amputation (mean \pm SD, 345.1 \pm 76.3 days).¹⁴³

Pain and Symptom Patterns

Patient symptoms, pain patterns, and pain experience were associated with RTW outcomes in a number of prospective cohort studies^{279,296,323,344} and an RCT.¹⁴⁸ The presence of radiating pain was found to increase the risk of delayed RTW in a number of studies.^{279,323,344} van der Weide et al³²³ found the presence of right-leg sciatica to be one of the best negative predictors of RTW (HR = 0.45; 95% CI: 0.30, 0.70), and this was similar to an OR of 0.216 in the study by Schultz et al.²⁷⁹ Pain intensity was associated with longer time to RTW in regression modeling (HR = 0.89; 95% CI: 0.83, 0.96) done by Heymans et al.¹⁴⁸

Gauthier et al¹¹⁰ reported that lower pain catastrophizing and lower pain severity were significant predictors of RTW. A systematic review of studies of various evidence levels and several prospective cohort studies found that pain symptoms/patterns were associated with RTW outcomes.^{21,101,146,208,263} Specific factors associated with poor work outcomes were radiating/noncentralizing^{21,101,149} or higher-intensity pain/difficulty managing pain^{21,146,263} and longer duration of the problem prior to evaluation.^{21,101,146,149} Cougot et al⁷¹ found that a visual analog pain rating of less than 4/10 was predictive of RTW in those with chronic back pain. Mngoma et al²²⁵ developed pain profiles of patients with subacute low back pain (LBP), determined differences in depression and anxiety symptoms over time between the profiles, and analyzed the association between the profiles and RTW at the end of a treatment program. Patients in the severe pain cluster had higher depressive and anxiety symptom scores than patients in the moderate pain cluster. When each cluster was considered separately, only 31% in the severe pain cluster had returned to work at program completion, compared to 90% in the moderate pain cluster.

CoMorbid Psychological Conditions

Dersh et al⁸² evaluated the impact of psychiatric disorders on successful completion of a multidisciplinary functional restoration program for individuals with chronic disabling occupational spinal disorders and subsequent RTW. Patients with panic disorder (axis I) were 2.5 times (95% CI: 1.2, 5.3) less likely to complete the program. Patients with antisocial personality disorder (axis II) (OR = 2.4; 95% CI: 1.2, 4.8) and dependent personality disorder (axis II) (OR = 2.3; 95% CI: 1.3, 4.1) were found to be significantly associated with lower completion rates. Patients who were diagnosed with current opioid dependence disorder were 2.7 times (95% CI: 1.6, 4.6) less likely to RTW, and those who did RTW were 2.6 times (95% CI: 1.6, 4.1) less likely to retain work at 1 year relative to patients without the disorder. Patients with the axis II disorder of paranoid personality disorder were 1.6 times (95% CI: 1.1, 2.3) less likely to RTW and 1.6 times (95% CI: 1.1, 2.2) less likely to have retained work at 1-year follow-up compared with those without the axis II disorder.

Workers' Expectations and Beliefs

Based on a large prospective cohort with 10-year fol-low-up, Palmlöf et al253 reported a higher risk of long-term sickness absence for workers who perceived lower physical and mental health in relation to work demands at baseline. Among those 20 to 34 years old, the incidence rate ratio (IRR) in the exposure category "rather poor/ poor" was 2.15 (95% CI: 1.14, 4.06), while it was 4.94 (95% CI: 3.02, 8.08) for those 35 to 49 years old and 6.68 (95% CI: 4.05, 11.04) for individuals in the 50-to-65-year age range. Regarding mental health, the strongest associations were found in those reporting "rather poor/poor" mental work capacity, with IRRs of 2.00 (95% CI: 1.26, 3.16), 2.32 (95% CI: 1.50, 3.60), and 3.70 (95% CI: 2.23, 6.16) for the 3 age groups, respectively. Schultz et al²⁷⁹ reported an 80.5% accuracy rate for predicting RTW and a 74.4% accuracy for failure to RTW for the following predictive factors: pain guarding, disability-related perceptions, beliefs, and expectations of recovery. In a follow-up investigation, Schultz et al²⁷⁸ reported the key psychosocial predictors for RTW to be expectations of recovery and perception of health change, and that their models were better at predicting who will RTW than who will not RTW. Xu et al³⁵² used the stages-of-change model to predict RTW outcomes for a group of unemployed workers with chronic pain and physical injury. This model focuses on the decision making of the individual. The authors reported that the most significant factors for predicting workers' RTW are the readiness of workers for action and their confidence in returning to work.

Carlsson et al55 investigated associations between motivation for RTW and RTW. Participants were on long-term sick leave due to pain or mild to moderate mental health conditions. Participants categorized as being motivated to RTW had more than 2-fold odds of reporting "increased employability" or "increased work" (OR = 2.44; 95% CI: 1.25, 4.78). Gross and Battié¹²⁵ reported that recovery expectations predict future recovery in workers filing injury claims for back pain (adjusted HR = 0.9), but do not seem to predict recovery in claimants with other musculoskeletal conditions. Rinaldo and Selander²⁶³ performed a literature review and reported that psychological factors are very important in determining the outcomes of vocational rehabilitation. Salzwedel et al²⁷³ reported that patients' expectations regarding their ability to work play a crucial role in predicting RTW 6 months after an acute cardiac event and cardiac rehabilitation (OR = 0.19; 95% CI: 0.06, 0.59). Patients with the comorbidity of depression were also less likely to RTW (OR = 0.52; 95% CI: 0.36, 0.76). In their systematic review that included 5 studies assessing psychological predictors of poor RTW outcomes, Street and Lacey²⁹⁷ found that poor self-perceived health status and worry about reinjury, poor personal or family attitudes about work, and lower expected outcomes predicted poor RTW outcomes.

Self-reported Function

Margison and French²¹¹ found that the Örebro Musculoskeletal Pain Questionnaire correctly classified claimants' ability to RTW, and concluded that it may be used for early identification of individuals likely to fail a physical therapy program and who might benefit from biopsychosocial interventions. Claimants with an Örebro Musculoskeletal Pain Questionnaire score of 147 or less were classified as "fit to return to work," and claimants with a score greater than 147 were classified as "not fit to return to work" and received additional treatment that included cognitive behavioral intervention. The model correctly classified 78% of derivation claims.²¹¹

II

Self-reported function or disability, as identified by measures such as the Oswestry Disability Index (ODI)^{101,149} and the Roland-Morris Disability Ques-

tionnaire (RMDQ),²¹ was found to predict workers at risk of work disability. Fransen et al¹⁰¹ found a 3-fold higher risk of delayed RTW for individuals with ODI scores indicating worse than minimal disability. Baldwin et al²¹ found that a 10-point increase above baseline values, indicating higher levels of functional disability, in RMDQ score was associated with a 25% increase in the probability of not returning to work within 1 year. Lydell et al²⁰⁸ reported that perceived functional capacity and pain intensity are important predictors for RTW in the long term, but that quality of life, measured by 1 global question on a visual analog scale, was not.

Milidonis and Greene²²³ studied questions from the
NHIS Disability Supplement related to work status
in individuals with arthritis, and found that self-re-
ported "difficulty lifting 10 pounds" was associated with not
working (OR = 1.64; 95% CI: 1.15, 2.34). Other items were
correlated with work disability status, including overall num-
ber of functionally limited activities and difficulty with activ-
ities such as walking, stairs, or lifting up to 25 lb (r =
0.30-0.34).Fear of MovementFritz and George¹⁰² found that work-related con-
cerns, measured using the Fear-Avoidance Beliefs

Fritz and George¹⁰² found that work-related concerns, measured using the Fear-Avoidance Beliefs Questionnaire (FABQ) work subscale, had the greatest predictive validity for prolonged work restrictions for patients with acute, work-related LBP. They reported that a score of 29 or less would reduce the risk for prolonged work restrictions from 29% to 3% in a patient receiving therapy for acute work-related LBP (negative likelihood ratio = 0.08). Staal et al²⁸⁷ found that workers with moderate FABQ and Tampa Scale of Kinesiophobia scores had a better chance of returning to work than workers with higher (worse) scores (HR = 1.9-2.2 for fear-avoidance beliefs about work and 1.9-2.3 for fear of movement/reinjury). Storheim et al²⁹⁶ reported that the best predictors of RTW were fear-avoidance beliefs for work (95% CI: 0.38, 0.64), disability, and cardiovascular fitness. Wideman and Sullivan³⁴⁷ reported that fear of movement was the only factor from the fear-avoidance model to significantly predict RTW status at 1-year follow-up (B [regression coefficient] = 0.061, P < .05).

Holden et al¹⁵⁴ investigated the predictive validity of fear-avoidance beliefs as assessed by the work subscale of the FABQ in a sample of 117 patients with a work-related musculoskeletal disorder. They identified 2 FABQ work subscale cutoff points that identified participants as having a high or low risk of not returning to work following an interdisciplinary rehabilitation program. Receiver operating characteristic curves for the FABQ work subscale cutoffs showed that the maximum sensitivity was 100% for a score of less than 27.5, with a score of greater than 39.5 identified as having optimum specificity (81.9%). All participants with an initial FABQ work subscale score of 27.5 or less achieved a successful outcome.

Nonorganic Signs/Symptom Magnification

Fritz et al¹⁰³ reported that, for patients with acute LBP, Waddell nonorganic signs were not effective screening tests for the early identification of increased risk for delay in returning to work.

Chapman-Day et al⁶¹ determined that the presence of symptom magnification syndrome did not impact the readiness-to-work rate but did impact stay at work at 6 months after discharge from a work rehabilitation program. Among workers who did not display symptom magnification syndrome, 76% continued to work full-time at 6 months, in contrast to 39% of those with symptom magnification syndrome (P = .006).

Multiple Concurrent Risks

Abegglen et al⁵ completed a hierarchical regression analysis of individuals following mild to moderate work injury, where older age, sex (men), and higher scores on the job design, somatic condition/pain, and anxiety elements of the Work and Health Questionnaire (WHQ) were identified as risk factors in the final model that demonstrated a medium effect size on days of work disability (f_2 = 0.17). Heymans et al¹⁴⁸ performed a secondary analysis of data from a prior RCT¹⁴⁷ and identified several prognostic factors that were significantly associated with lasting RTW. Multivariate analysis identified that pain intensity, pain radiation, workers' predicted timing of RTW, job satisfaction, expectations about the success of treatment by the occupational physician, and social support contributed to lasting RTW. Kinesiophobia was related to later RTW during longterm follow-up. Multivariate analysis explained 18% of the variance in the RTW model, indicating that despite a significant association with these prognostic factors, RTW was not predictable. Roesler et al²⁶⁷ and Haahr and Andersen¹³³ reported that higher injury severity, higher pain, lower self-efficacy, and more functional limitations are risks for work disability. van der Weide et al³²³ reported that radiating pain, high functional disability, poor interpersonal relationships, and high work demands were related to delayed RTW (P =.0001), while a high-avoidance coping style predicted functional disability at 3 months for workers with LBP (P = .004). At 12 months, psychosocial factors, including lack of energy and social isolation, more accurately predicted functional disability (P<.001). Vendrig³²⁹ reported that self-perceived disability (P<.001) and self-report of decreased pain (P<.01) were closely related to a successful RTW. Hunt et al¹⁶⁰ reported that physical examination findings alone in out-of-work workers with subacute LBP had limited prognostic value in

predicting RTW at 3 months (60%-69% correct classification), and concluded that nonmedical (eg, psychosocial, work, and economic) factors may be more powerful predictors of the course of recovery than medical assessments.

Armijo-Olivo et al¹⁴ examined prognostic factors for RTW following upper extremity injuries. Multivariate modeling revealed that (1 to 5 prior claims with reference, 0 prior claims; OR = 1.69, *P* = .0007) greater than 21 physical therapy visits (reference, 10 or fewer visits; OR = 4.2, *P*<.001), and total Disabilities of the Arm, Shoulder and Hand (DASH) score (OR = 1.01, *P* = .01) were predictive of work status at 90 days.

Abásolo et al⁴ found that osteoarthritis not including the spine (HR = 1.75; 95% CI: 1.14, 2.6), inflammatory disease (HR = 1.66; 95% CI: 1.01, 2.72), sciatica (HR = 1.30; 95% CI: 1.08, 1.56), and duration of previous episodes (HR = 1.00; 95% CI: 1.00, 1.01) were all risk factors for recurrent/subsequent additional work absence. de Buck et al⁷⁶ found that individuals with chronic arthritic or rheumatic problems who had a period of complete sick leave were 4 times more likely to experience job loss at 2 years (OR = 4.74; 95% CI: 1.86, 12.07).

Ernstsen and Lillefjell⁸⁹ investigated the impact of physical functioning on RTW in patients with comorbid musculoskeletal pain and depression. They reported that self-reported physical functioning measures (muscle strength, mobility, endurance capacity, and balance) were inversely related to RTW following a 57-week rehabilitation program. The odds of a participant with higher self-reported physical functioning measures of being on an active work re-entry strategy were 23% to 39% lower compared with those with poorer physical function. This suggests that depression impacts RTW and should be further investigated and considered in treatment planning.

Kuijpers et al¹⁸⁹ developed a clinical prediction rule for work-related shoulder pain during a 6-month period to help identify workers who may be at risk for sick leave. Risk factors included cause (overuse injury/ strain), sick leave in the prior 2 months (3 categories: none, 0-1 week, greater than 1 week), pain intensity (3 categories: 0-3, 4-6, 7-10), and psychological comorbidities (anxiety, distress, depression).

Stromberg et al²⁹⁸ found that increased duration of posttraumatic amnesia was associated with work disability in individuals following closed brain injury (duration of 3-4 weeks; models varied slightly at 1, 2, and 5 years). Preinjury employment and high school/equivalent education were associated with better long-term employment outcomes. Turi et al³⁰⁷ reported that following an aneurysmal subarachnoid hemorrhage, patients had decreased RTW 1 year after stroke if they were older, depressed, and/or anxious (P = .052).

Gaps in Knowledge

Future research may identify an optimal tool or battery of tools and examination measures to identify and stratify workers at risk for delayed recovery to inform clinical prognosis. Clinical research investigating risk-targeted interventions may also strengthen practice.

Evidence Synthesis and Rationale

Several risk factors for delayed RTW can be detected during the examination process. Strong evidence has consistently identified radicular signs and symptoms,^{146,148,279,323} pain severity/symptomatology/behaviors,^{14,133,189,263,267,279} and the extent of functional disability determined via self-report instruments^{14,21,101,133,223,279} as being associated with delayed RTW and not returning to work. Prior work absence^{4,76} or episodes of leave^{14,251} were also noted in the literature as risk factors for work disability. A history of and/or current comorbid psychological conditions and musculoskeletal pain may impact the patient's participation in treatment and RTW/stay at work.^{82,89} While the conditions related to work injury are numerous, results were consistent across different areas.

Strong evidence indicates that a patient's beliefs, perceptions, and motivations regarding injury and RTW impact the course of recovery and time to RTW following a work-limiting injury.14,55,102,133,154,211,253,267,273,278,287,296,297,323,329,347,352 The risk factors identified in these studies were fear of movement/ fear-avoidance beliefs, decreased motivation to RTW, pain severity, perceived ability/disability, recovery expectations, self-efficacy, and satisfaction with one's health care provider. Risk factors can be identified during evaluation and the course of care through patient interviewing and the use of validated tools. Some of the tools used to identify these risk factors include the work subscale of the FABQ (score greater than 27.5), Tampa Scale of Kinesiophobia, RMDQ, expectations of recovery, and ODI.347 This list should not be regarded as all inclusive, but reflects the tools used to identify risk factors relative to RTW in the above investigations to serve as examples for clinicians. There are other tools available to clinicians that are not linked to RTW, which is why they have not been included here. Two examples include the Optimal Screening for Prediction of Referral and Outcome¹¹¹ and the Patient-Reported Outcomes Measurement Information System.59

Early identification of patients at risk for delayed RTW can inform treatment by allowing physical therapists to integrate

appropriate approaches and/or to refer patients for necessary evaluation and treatment by other providers. For patients with multiple psychosocial risk factors who are not progressing or participating in treatment, referral to a psychologist may be beneficial. Discussion with stakeholders regarding psychologist referral is encouraged, although the GDG recognizes that there has been resistance to the inclusion of psychology by some stakeholders, who fear this will delay recovery and increase costs. There is literature to support cognitive behavioral therapy (CBT) intervention, but this is beyond the scope of this review. The potential benefits of early identification and management of recovery barriers far outweigh the costs associated with work injury cases, which include the medical and productivity costs to the worker, employer, insurer, and society (see the Economic Burden section). There is additional time required for the physical therapist to administer and score relevant questionnaires and/or interview the worker, but the time is modest and of benefit. The early identification of barriers to recovery far outweighs the cost of ineffective treatment and ongoing work absence. Data on many of the risks noted in this section are already being collected as part of routine physical therapist examination; therefore, the GDG believes that there will be a low cost of implementation.

Recommendation

A Physical therapists should screen for risk factors associated with delayed RTW or work absence throughout the episode of care, using patient interviewing and validated tools. Risk factors include type of injury, previous injury episodes, extended work absence prior to referral, comorbidities, and the presence of psychosocial factors such as high levels of perceived or self-reported functional disability, severity of pain, pain behaviors, fear-avoidance beliefs, low recovery expectations, and low self-efficacy.

SOCIOECONOMIC AND WORK ENVIRONMENT FACTORS Educational Level

Hou et al¹⁵⁷ found more years of higher education to be associated with early RTW in individuals with traumatic orthopaedic injuries, while Storheim et al²⁹⁶ found no impact of level of education on RTW following back pain.

Two systematic reviews identified that lower education was associated with longer sick leave for a broadly defined workforce and specifically for individuals with arthritis.^{223,297} Several other studies found that education was not associated with ability to RTW in individuals categorized with musculoskeletal pain.^{14,190} One study found higher education to be associated with working fulltime at 5 years post injury, but not at 10-year follow-up.²⁰⁸

Evidence Summary

There are conflicting findings about the relationship between level of education and delayed RTW. Whether less than high school education is a barrier to returning to work and/or higher education is a facilitator remains in question. Researchers noted that education may need to be considered in the context of the type of work and socioeconomic factors such as the competitiveness of related labor markets to fully understand the impact of education on RTW.^{208,223,297}

Recommendation

D Based on conflicting evidence, a physical therapist should not use educational level as an isolated risk factor for delayed RTW and work participation following injury.

Work Demands and Policy

Øyeflaten et al²⁵¹ found that workers performing manual job duties had a lower probability of being at work and a higher probability of full disability payment when compared to administrative or professional workers (RTW HRR = 1.69; 95% CI: 1.29, 2.22; sick leave HRR = 0.73; 95% CI: 0.57, 0.94).

Kapoor et al¹⁷³ showed that individuals with acute back pain and higher levels of physical work had lower/negative expectations about returning to work (P<.001). Storheim et al²⁹⁶ found physically demanding jobs, irregular shifts, and strict routines to be potential predictors of not returning to work full-time (P<.05). Heymans et al,¹⁴⁸ using a univariate analysis, found that daily bending and high trunk rotation demands negatively impacted RTW status for employees with back pain (P<.10), but not when performing a multivariate regression analysis.

Kuijpers et al¹⁸⁹ found overuse (OR = 1.9; 95% CI: 1.1, 3.5) to be 1 of 4 risk factors in a prediction model related to sick leave for individuals with shoulder pain. Higher physical workload and lower decision authority were also associated with longer sick leave at the univariate level, but not at the multivariate level. Haahr and Andersen¹³³ found that individuals with manual jobs (OR = 3.0; 95% CI: 1.0, 8.7) and high work-related physical strain (OR = 8.5; 95% CI: 1.0, 74.7) had poor global improvement at 1 year following onset of lateral epicondyle tendinopathy, although Roesler et al²⁶⁷ found that job classification was not predictive of RTW for individuals with broadly defined traumatic hand injuries.

van der Weide et al³²³ found that prognostic factors related to delayed RTW included high work quantity and problematic relationships with work colleagues (both HR = 0.82; 95% CI: 0.73, 1.00). Poorer RTW

outcomes were also found with limited employee influence on work planning (HRR = 1.40; 95% CI: 1.03, 1.90)²⁸⁹ and lesser willingness of work colleagues to listen (HRR = 1.33; 95% CI: 1.03, 1.72).²⁸⁹ Schultz et al²⁷⁸ found skill discretion and coworker support to be significant (P<.10) but only weakly associated with RTW and cost models, respectively, following back pain. Abegglen et al⁵ reported the job design element of the WHQ as one of several factors predicting days of work disability (f_2 = 0.47).

Schultz et al²⁷⁹ found that work accommodation was a predictive variable for workplace impact on occupational disability for workers experiencing back pain. Availability of accommodation was associated with better prognosis for RTW (73.7%) than non-RTW (40%). The integrative predictive model developed by the authors, which included medical, pain, psychosocial, and workplace factors, had an overall prediction rate of 77.6%, correctly classifying 80.5% of RTW and 74.4% of non-RTW. The study also found that union members were 2 to 3 times more likely to RTW than nonmembers.

Physical demands or work classification were Π identified as risk factors in several studies. Abásolo et al⁴ found that manual work was a risk for delayed RTW in individuals with musculoskeletal conditions compared to those in administrative/professional-type positions (HR = 0.86; 95% CI: 0.79, 0.94), as well as for injury recurrence (HR = 1.19; 95% CI: 1.00, 1.42). Frequent kneeling was also a factor for recurrent problems (HR = 1.39; 95% CI: 1.15, 1.69).⁴ A systematic review by Street and Lacey²⁹⁷ found that jobs with high levels of manual work were associated with extended absence. Lydell et al²⁰⁸ found no predictive effect for bending (P = .513), heavy physical labor (P = .472), or heavy lifting (P = .314) after 5 or 10 years, but found light labor as a positive predictor for RTW at 5-year follow-up compared to heavy physical labor (95% CI: 1.3, 17.7).

Fransen et al¹⁰¹ identified job requirements including lifting 75% of the day, compared with lifting up to 25% of the day (OR = 1.9; 95% CI: 1.3, 2.8) and lack of light duties (OR = 1.8; 95% CI: 1.3, 2.7), as significant risk factors negatively impacting RTW following back pain. A systematic review by Rinaldo and Selander²⁶³ identified unsuitable equipment and bad postures as risks for non-RTW in individuals with back, neck, or shoulder problems. Keeney et al¹⁷⁷ identified several work-related baseline predictors of reinjury in bivariate associations (including heavy lifting, whole-body vibration, physical demands, fast pace, and excessive amounts of work; *P*<.05) 1 year after back injury; however, only constant whole-body vibration was significant in multivariate modeling (*P* = .04).

Strong evidence of the impact of work accommoda-Ш tion to reduce delayed RTW and costs was found in a systematic review with mixed-level studies (fewer than half the studies were RCTs).100 This included the role of early assessment, contact with the workplace or RTW coordinators, and ergonomics. Longer durations away from work were found in a systematic review with studies of various evidence levels when light duties were not available as an accommodation, and increased rates of RTW were noted when workplace-based/coordinated RTW services were available for individuals with neck, back, or shoulder pain.263 Busse et al,48 in a high-level retrospective cohort study, found that claims resolved almost twice as fast when RTW programs were available for those with back pain (HR = 1.78; 99% CI: 1.45, 2.18). Availability of modified work significantly lowered duration of wage replacement in univariate analysis (OR = 0.65; 95% CI: 0.51, 0.82), but not in multivariate analysis including the DASH, in individuals with work-related upper extremity injuries.14 Muenchberger et al²³² conducted a multistage study, identifying work risk predictors that were clinically useful in facilitating RTW. Items that facilitated RTW included a proactive response by the employer, workplace accommodations, elimination of risk factors from the workplace, and modified work.

Work-Related Psychosocial Factors

Clausen et al⁶⁷ reported that employees who perceive their work to have low meaning, based on the Copenhagen Psychosocial Questionnaire, had a lower probability for returning to work than colleagues with a high meaning (HR = 0.69; 95% CI: 0.49, 0.97). Similarly, Brouwer et al³⁸ reported that perceived work attitude (HR = 1.33; 95% CI: 1.01, 1.75), self-efficacy (HR = 1.49; 95% CI: 1.12, 1.99), and perceived social support (HR = 1.39; 95% CI: 1.12, 1.99) are relevant predictors of time to RTW. Stapelfeldt et al²⁸⁹ identified that only "job satisfaction" significantly predicted RTW (HRR = 3.26; 95% CI: 1.03, 10.3; n = 30). Abegglen et al⁵ found self-report measures of job design (including elements of job control, learning, and perceptions of impact) to be predictive of days of work disability (f_2 = 0.47).

Heymans et al¹⁴⁶ found moderate to poor job satisfaction to be associated with higher risk of not returning to work at 6 months following sick leave for back pain as part of a clinical prediction rule, but the variance explained by the model was limited. Rinaldo and Selander²⁶³ found that lack of coworker/supervisor support and experiencing exclusion in decision making about work ability also hindered RTW. Svedmark et al³⁰² reported high perceived stress (15-month estimate, 3.11; 95% CI: 0.93, 5.28) and low "control of decision" (15-month estimate, -3.09; 95% CI: -5.84, -0.33) to be associated with more neck pain, increased neck disability, and decreased work productivity in women after a rehabilitation intervention.

Evidence Synthesis and Rationale

For individuals with general musculoskeletal or upper extremity problems, physical demand/type of work was the most consistent work-related risk factor for delayed RTW.^{4,101,133,143,148,177,251,297} Worker-colleague relationships were also consistently identified in the literature as impacting RTW.^{263,279,289,323} The influence of factors related to nonphysical work demands, such as psychological demands, meaningfulness, satisfaction with work, and influence on work planning, was also found across subgroups.^{67,132,263,267,278,279,289} Across multiple studies, work policy factors related to employer response following injury, specifically the availability of RTW programs, modified duties, or ergonomic changes, were noted to serve as a facilitator of or barrier to RTW outcomes.14,48,100,101,232 While some information on job demands may be identified during history and examination, worker reporting and knowledge of RTW programs may be limited, negatively impacting the physical therapist's ability to plan for timely and appropriate RTW. Timely and appropriate RTW can be significantly influenced by the clinician's knowledge of risks/barriers and facilitators that can impact care planning, as well as influencing determination if health services need to supplement or replace graduated RTW. Routine communication of information on job demands and availability of RTW programs could aid in minimizing RTW delays, although there are limited systems to accomplish this and case-by-case queries are routine. The time and effort of therapist communication between supervisors and stakeholders can be seen as inefficient and costly, yet there are few systems that routinely facilitate communication of RTW programs, policies, and job information. Employer policy and job description information may be difficult to access or lack detail relevant to rehabilitation. Process improvement related to accessing accurate and relevant job content and RTW policy could improve efficiency in the rehabilitation process.

Recommendation

B Physical therapists should assess work demands, work-related psychosocial factors, and workplace policies regarding the availability of transitional or modified work to identify potential RTW barriers and inform the treatment plan.

CLINICAL PRACTICE GUIDELINES Examination

BODY FUNCTIONS AND STRUCTURES

There were few articles identified in the literature search regarding body function and structure examination measures specifically associated with RTW. As the focus of this CPG considers the ICF domains of activities and participation related to work, readers are reminded that this document is meant to be used as a companion to complement condition-specific CPGs/best practices.

Assessment of Body Functions and Structures

Hunt et al¹⁶⁰ evaluated whether physical examination variables could predict RTW status in sick-listed workers with subacute LBP. Only lumbar extension mobility was statistically significant (P = .039) at 3 months and allowed correct prediction of RTW in 62.9% of cases. There was a trend for significance for a functional test composite score created from the McKenzie push-up, prone active extension, active sit-up, bilateral straight leg raise, and timed walk (P = .055). This functional composite score had an overall correct classification rate of 61.6%, and the authors concluded that medical variables alone were not strongly predictive of RTW status at 3-month follow-up.

Werneke and Hart³⁴⁵ investigated anatomical pain patterns to assess the validity of the modified Quebec Task Force Classification system and the Pain Pattern Classification system to classify patients, and to predict pain and disability at discharge and work status at 1 year. They reported that the Pain Pattern Classification system predicted pain intensity and disability at the time of discharge from rehabilitation. Although this study lacked precision, patients classified as having noncentralized symptoms were almost 9 times more likely not to RTW (OR = 8.8; 95% CI: 1.9, 40.1).

Evidence Synthesis and Rationale

While assessment of body functions and structures is often considered a standard of practice during examination, there were limited studies to support the use of body structure and function measures when used in isolation to predict RTW outcomes. Detection of red flag contraindications and client safety often involves body function and structure examination, necessitating systems review and targeted examination of a worker as part of a baseline evaluation to avoid significant harm. Several studies in the Risk Factors section refer to elements of body function and structure examination that support the use of examination measures in this area.

Recommendation

Physical therapists may screen for red flags and examine body functions and structures that underlie functional limitations in conjunction with activities and participation measures to develop an RTW prognosis and plan of care.

SELF-REPORT MEASURES Work Ability Index

Roelen et al²⁶⁵ examined the predictive ability of the Work Ability Index (WAI) to identify male construction workers at risk of premature work exit. While scores on the WAI did not correlate with risk of early retirement (area under the curve [AUC] = 0.58; 95% CI: 0.53, 0.61) or unemployment (AUC = 0.51; 95% CI: 0.47, 0.55), the WAI was found to have a sensitivity of 0.63 and specificity of 0.83 for risk of disability pension at follow-up, as well as fair discrimination (95% CI: 0.70, 0.77), with discriminative ability of the WAI decreasing with age.

Bethge et al²⁸ examined whether the WAI was asso-ciated with modifiable behavioral and occupational health risks, health service utilization, and intended rehabilitation and pension requests in people aged 40 to 54 years who received sickness benefits in 2012. They found that lower scores on the WAI were associated with a higher prevalence of occupational risk (relative risk [RR] = 1.74-2.4, P<.0001) for factors such as high job demands, high effort-reward ratio, or low procedural/relational justice, but were only slightly increased for behavioral health risks (RR = 1.26-1.54, P<.001), including factors such as high body mass index or exercising less than 2 h/wk. People with low WAI scores had 4 times the health care utilization as those with high scores. Risk of intended rehabilitation and pension requests was 4 to 6 times higher in those with low WAI scores. The authors concluded that the WAI is a useful screening tool for identifying those workers on sick leave with a probable need for rehabilitation.

Notenbomer et al²⁴¹ explored the association between work ability as determined by the WAI and the frequency and duration of sickness absence. Scores on the WAI were negatively associated with frequent (OR = 0.85; 95% CI: 0.82, 0.88), long-term (OR = 0.79; 95% CI: 0.75, 0.82), and combined sickness absence (OR = 0.74; 95% CI: 0.71, 0.77; P<.001), with WAI scores for these participants being significantly lower (mean WAI score,

37.2-41.2) than those for the individuals in the reference group (mean WAI score, 43.2). Kinnunen and Nätti¹⁸³ investigated 2 items of the WAI as predictors of disability pension and long-term sickness absence over a 3-year follow-up. These items were "current work ability compared with lifetime best" (work ability score) and "Do you believe that, from your health perspective, you will be able to do your current job 2 years from now?" (future work ability). Risk of disability pension was higher for the response of poor current work ability (HR = 9.84; 95% CI: 6.68, 14.49) than for moderate current work ability (HR = 1.59; 95% CI: 1.32, 1.92). Similarly, disability pension risk was high for those who reported poor future work ability (HR = 8.19; 95% CI: 4.71, 14.23). These same measures predicted an increase in the number of days of long-term sickness absence. At 3-year follow-up, work ability score (IRR = 3.08; 95% CI: 2.19, 4.32) was a better predictor of long-term sickness absence days than future work ability (IRR = 1.51; 95% CI: 0.97, 2.36).

The DASH

Armijo-Olivo et al14 investigated the addition of the DASH tool to a generic model predicting RTW in individuals with upper extremity musculoskeletal conditions (including fractures, dislocation, sprains, strains, contusions, nerve damage, or joint disorders); AUC improved from 0.70 to 0.76 with use of the DASH. Various combinations of factors were explored to find the best predictive model. The final model included the generic model plus the DASH and the Medical Outcomes Study 36-Item Short-Form Health Survey (SF-36) (AUC = 0.77). The authors also looked specifically at the predictive validity of item 23 on the DASH, which has to do specifically with work. They found no statistically significant difference when adding the full DASH score (AUC = 0.77) or item 23 alone (AUC = 0.76) to the final model for analysis. The authors concluded that the DASH tool contributes significantly to predictability for RTW beyond generic factors, and that item 23 has equal predictive ability to the total score of the DASH. Dale et al⁷⁴ evaluated the responsiveness to change of a modified version of the work portion of the DASH questionnaire. Changes in modified DASH work subscale scores at 1 year were moderately correlated with changes in work ability (r = 0.47), work productivity (r = 0.44), and symptom severity (r = 0.36).

Moshe et al²³¹ identified predictors of RTW in patients with upper-limb conditions. Participants' scores on the DASH questionnaire were the only significant independent predictor of RTW (OR = 0.92; 95% CI: 0.84, 0.99), with average DASH score in the non-RTW group (55.7) being significantly higher than in the RTW group (26.6).

Other Self-report Measures

Abegglen et al⁵ examined the validity of the WHQ in workers with minor to moderate injuries. They also examined the prognostic ability of the WHQ to identify workers at risk of a complicated rehabilitation. Good model fit was found with the following 5 factors: job design, work support, job strain, somatic condition/pain, and anxiety/worries. Internal validity of the WHQ in workers with an insurance claim for a mild to moderate injury was supported. Furthermore, the WHQ was found to have good psychometric properties useful in identifying workers with multiple psychosocial risk factors. Increased number of days of disability were found to be related to older age (P<.001), male sex (P<.001), and higher scores on the following WHQ subscales: job design (P<.05), somatic condition/pain (P<.001), and anxiety/worries (P<.001).

Bergström et al²² and Gabel et al¹⁰⁵ examined the T predictive ability of the original Örebro Musculoskeletal Pain Screening Questionnaire (generally related to spinal conditions) and the broader Örebro Musculoskeletal Screening Questionnaire, which applied to a broader group of musculoskeletal conditions. Cronbach's alpha for the internal consistency of the total Örebro Musculoskeletal Pain Screening Questionnaire score was .87,22 whereas that of the Örebro Musculoskeletal Screening Questionnaire was .83.105 The Örebro Musculoskeletal Screening Questionnaire was found to have high test-retest reliability (r = 0.978, P < .001).¹⁰⁵ The AUC for the Örebro Musculoskeletal Pain Screening Questionnaire ranged from 0.67 (least accurate; for predicting sickness presenteeism) to 0.93 (most accurate; for predicting disability pension).²² For prediction of long-term sick leave, accuracy decreased with time (AUC = 0.81 from 0-6 months, AUC = 0.69 from 13-24 months). Gabel et al¹⁰⁵ showed predictive validity of the Örebro Musculoskeletal Screening Questionnaire through positive likelihood ratios for absenteeism, long-term (28 days or more) absenteeism, functional status, problem severity, high cost, no absenteeism, and low cost. Sensitivity of the Örebro Musculoskeletal Pain Screening Questionnaire was 0.89, with a cutoff score of 90, but specificity was 0.46.22 Findings suggest that routine assessment of psychosocial risk factors in employees with LBP could be useful in predicting future work disability, and that the Örebro Musculoskeletal Screening Questionnaire was shown to retain the predictive capacity of the original Örebro Musculoskeletal Pain Screening Questionnaire.

Gatchel et al¹⁰⁹ examined the association between Pain Disability Questionnaire scores taken before and after an interdisciplinary functional restoration program and health-related outcomes at 1-year follow-up in people with chronic disabling musculoskeletal

disorders. Higher prerehabilitation Pain Disability Questionnaire scores were associated with decreased work retention. Higher postrehabilitation Pain Disability Questionnaire scores were associated with decreased rates of RTW, decreased work retention, and an increase in the number of individuals seeking care from another provider. Furthermore, Pain Disability Questionnaire scores were found to be associated with psychosocial factors such as perceived pain intensity and depression.

Roy et al²⁷⁰ examined the discriminative validity of the Chronic Pain Grade Questionnaire and its ability to predict disability and work status in workers with chronic upper extremity injuries. Baseline scores on the Chronic Pain Grade Questionnaire did not predict outcomes related to upper extremity disability, work productivity loss, or work instability. Initial scores on the Chronic Pain Grade Questionnaire predicted work status at 6 months, but only when considering those participants who were not working at baseline. The Chronic Pain Grade Questionnaire was not predictive of RTW.

Shaw et al²⁸² investigated the validity of the Back Disability Risk Questionnaire (BDRQ) for predicting the development of chronic back disability. Classification accuracy of the BDRQ was 75.0% (sensitivity, 44.8%; specificity, 88.8%). The presence of persistent pain, functional limitation, or impaired work status was predicted by the following 7 factors in the BDRQ: injury type, work absence preceding medical evaluation, job tenure, prior back surgery, worries about reinjury, expectation for early RTW, and stress. Thus, the BDRQ may be useful in providing prognostic factors for disability in workers with back pain.

Trippolini et al³⁰⁵ investigated the reliability and validity of the 20-item Modified Spinal Function Sort (M-SFS) using a test-retest design. The M-SFS measures a worker's perceived self-efficacy to perform work-related tasks. The authors reported no ceiling or floor effects. The M-SFS total score for all participants was 54.4 ± 16.4 and 56.1 ± 16.4 for test and retest, respectively. Internal consistency was: Cronbach's α = .94 and .95 for test and retest, respectively. The test-retest reliability measured with the intraclass correlation coefficient (ICC) was 0.90 (95% CI: 0.84, 0.94).

Backman et al¹⁹ designed and pilot tested the Ergonomic Assessment Tool for Arthritis (EATA) in a population of workers with inflammatory arthritis. The EATA consists of both self-report and clinician-assessment components. Assessment forms were individualized based on job demands. At 12 months, 85% of ergonomic recommendations based on the EATA had been implemented for 73% of participants. The authors concluded that the EATA is an effective tool to identify and implement solutions to reduce ergonomic risk factors by collaborating between occupational therapists and their clients in a single consultation. The EATA was able to assess workers in a range of occupations with varying job demands.

Ross et al²⁶⁹ examined the ability of the Worker-Based Outcomes Assessment System (WBOAS) to improve treatment effectiveness and decrease cost of care delivered by physical and occupational therapists. The WBOAS includes the following self-report measures in part or in entirety: the SF-36, Treatment Outcomes in Pain Survey, and Work Limitations Questionnaire. Physical and occupational therapy care that included the WBOAS was found to improve physical functioning, injury avoidance, and cost-adjusted income based on these dimensions ($P \le .05$). Mental health, pain symptoms, and RTW or stay-at-work success, as well as cost-adjusted outcome on these dimensions, were not improved (P > .05).

van Schaaijk et al326 evaluated the reproducibility of the Work Ability and Work Functioning instruments. Work ability is the extent to which people are capable of doing their job satisfactorily with respect to the job demands and their health. Work functioning is described as the relationship between health-related capacities and the ability to fulfill obligations to meet expectations in the workplace. The participants completed the Work Ability questions and composite Work Functioning questionnaire twice, 1 week apart. General, physical, and mental/emotional Work Ability items had moderate ICC values of 0.52, 0.69, and 0.56, respectively. The ICC values for the Work Functioning instrument were found to have good reliability at 0.85. Generally, the standard error of measurement of the Work Ability instrument ranged from 0.71 to 0.75 across multiple dimensions. The smallest detectable change in the Work Ability elements ranged from 1.98 to 2.09. The standard error of measurement of the Work Functioning score was 4.78, and the smallest detectable change was 13.25.

Wästberg et al³⁴² performed a psychometric analysis of the Worker Role Self-assessment instrument. Test-retest reliability using Altman categories ranged from "fair" to "very good," with most items showing "good" or "moderate" agreement. Internal consistency was measured in 2 samples, with a Cronbach alpha at the 1- to 2-week interval between sampling of .75 at the first measurement and .83 at the second measurement, while values for the first visit and the completion of the work training portion of the intervention were .65 and .78, respectively. One item showed good predictive validity of rehabilitation outcomes (*P*

RESTRICTED WORK PARTICIPATION: CLINICAL PRACTICE GUIDELINES

= .009; "I do not think work will be part of my life in the future"). The utility of the Worker Role Self-assessment was found to be good, but a ceiling effect was found that caused limitations to assess change. Because of this, the authors recommend revision of the Worker Role Self-assessment, with further testing to follow.



Many other studies found varying degrees of support for additional measures, including the Readiness for Return-to-Work (RRTW) scale,35,256 the RMDQ,⁸¹ and the Worker Role Interview.³²⁸

Haraldsson et al¹³⁹ reported good content validity \mathbf{IV} of the Structured Multidisciplinary work Evaluation Tool, a questionnaire that evaluated 3 areas of work: physically experienced, psychosocially experienced, and environmentally experienced demands.

Gaps in Knowledge

Future research may identify the optimal questionnaire or battery of questionnaires and examination measures to identify risk of delayed recovery in individuals with work-limiting injury or illness and stratify the degree of risk.

Evidence Synthesis

Many self-report measures have been published (TABLE 6). The WAI was found to be predictive of disability pension, long-term sickness absence, and workers who would benefit from a rehabilitation program, but not of unemployment or early retirement.^{28,241,265} Scores on the DASH were found to be predictive of RTW outcomes in workers with upper extremity conditions.14,231 The DASH work subscale, or item 23 alone, may be considered in place of the full DASH questionnaire. The WBOAS, Worker Role Self-assessment, and Chronic Pain Grade Questionnaire were found to have conflicting ev-

Self-report Measures Examined in the Literature

Outcome Measure/Study	LoE	Population	Validated for
BDRQ Shaw et al ²⁸²	I	Adults with nonspecific low back or thoracic pain of occupa- tional origin, with onset or exacerbation in the past 14 days	Sensitivity, 44.8%; specificity, 88.8%. May be useful in providing prognostic factors for disability in workers with back pain
CPGQ Roy et al ²⁷⁰	I	Individuals with work-related injuries attending upper extrem- ity specialty clinics	Baseline CPGQ scores could predict work status at 6 months, but could not predict outcomes related to upper extremity disability, work productivity los or work instability
DASH			
Armijo-Olivo et al ¹⁴	II	Workers' compensation claimants with upper extremity injuries	Adding the DASH to a generic model aids in predicting return to work. Item 23 alone has equal predictive ability to the total DASH score
Moshe et al ²³¹	III	Patients with upper-limb disorders referred for an occupation- al fitness evaluation	The DASH score was a significant predictor of return to work
DASH work subscale Dale et al ⁷⁴	II	Healthy workers possibly at risk for carpal tunnel syndrome	Changes in DASH work subscale scores at 1-year recall were moderately cor- related with changes in work ability, work productivity, and symptom severit
EATA Backman et al ¹⁹	II	Workers with inflammatory arthritis	Helps provide and implement solutions to reduce ergonomic risk factors
M-SFS Trippolini et al ³⁰⁵	I	Patients with chronic (>3 months), nonspecific musculoskel- etal disorders	Recommended to assess perceived self-efficacy for work-related tasks
ÖMPSQ Bergström et al ²²	I	Employees with back pain	Good internal consistency. Sensitivity, 0.89 with a cutoff score of 90; specificity 0.46. Most accurate for predicting disability pension and least accurate for predicting sickness presenteeism. Accuracy in predicting long-term sick leave decreased with time
ÖMSQ Gabel et al ¹⁰⁵	I	Patients with acute musculoskeletal injuries	Good internal consistency and high test-retest reliability. Predictive validity for absenteeism, long-term absenteeism, functional status, problem severity, high cost, no absenteeism, and low cost
PDQ Gatchel et al ¹⁰⁹	I	Patients with chronic, disabling musculoskeletal disorders	Higher scores are associated with decreased work retention, decreased rate of return to work, increased number of patients seeking care from another provider, and psychosocial factors
RMDQ Denis et al ⁸¹	III	Female nurses with low back pain	Worse disability on the RMDQ is correlated with increased work limitation. The RMDQ scores showed strong discrimination between nurses in the regular group and those in the off/modified work group
RRTW			
Braathen et al ³⁵	III	Patients in a 5-day inpatient rehabilitation program with musculoskeletal disorders, mental health problems, or fatigue syndromes	Satisfactory content validity and internal consistency
		fatigue syndromes	Table continues on page C

Self-report Measures Examined in the Literature and Their Recommended Uses (continued)

Outcome Measure/Study	LoE	Population	Validated for
Park et al ²⁵⁶	III	Patients with open workers' compensation claims for muscu- loskeletal disorders	Satisfactory construct validity and concurrent validity
SMET Haraldsson et al ¹³⁹	IV	Not available	Evaluates physically, environmentally, and psychosocially experienced demands. Very good content validity; good pragmatic and communicative validity
WAI			
Roelen et al ²⁶⁵	Ι	Male construction workers	Scores on the WAI are associated with risk of disability pension. No correlation with risk of early retirement or unemployment was found
Bethge et al ²⁸	III	People aged 40-54 years who received sickness benefits in 2012	The WAI is sensitive for identifying workers with a probable need for rehabilita- tion. Lower scores were associated with higher prevalence of occupational and behavioral health risks, as well as increased health care utilization
Notenborner et al ²⁴¹	III	Employees in the Netherlands who participated in an occupa- tional health survey	Poor to moderate scores are associated with disability pension and increased number of days of long-term sickness absence
WBOAS Ross et al ²⁶⁹	II	Patients with musculoskeletal injuries referred to physical/ occupational therapy	Physical/occupational therapy care including the WBOAS improved physical functioning and injury avoidance. It did not improve mental health, pain/ symptoms, or return-to-work or stay-at-work success
WHQ Abegglen et al⁵	Ι	Workers with minor to moderate injuries	Internal validity is supported; good psychometric properties are useful for identifying workers with multiple psychosocial risk factors
WRI Velozo et al ³²⁸	III	Workers with low back pain recruited from industrial rehabilitation, workers of all injury types recruited from work-hardening programs	The WRI is not supported as a valid measure for predicting return-to-work outcomes
WRS Wästberg et al ³⁴²	II	Unemployed patients with chronic pain syndromes, stress-re- lated disorders, and/or medical/social problems	Satisfactory test-retest reliability and internal consistency. A ceiling effect affected sensitivity to change. Authors of this CPG recommend revision and further testing
Work Ability and Work Functioning instruments van Schaaijk et al ³²⁶	II	People working at least 12 h/wk at the same job for the past 4 weeks	The Work Ability instrument showed moderate reliability and the Work Function ing instrument showed good reliability

Abbreviations: BDRQ, Back Disability Risk Questionnaire; CPG, clinical practice guideline; CPGQ, Chronic Pain Grade Questionnaire; DASH, Disabilities of the Arm, Shoulder and Hand questionnaire; EATA, Ergonomic Assessment Tool for Arthritis; LoE, Level of Evidence; M-SFS, Modified Spinal Function Sort; ÖMPSQ, Örebro Musculoskeletal Pain Screening Questionnaire; ÖMSQ, Örebro Musculoskeletal Screening Questionnaire; PDQ, Pain Disability Questionnaire; RMDQ, Roland-Morris Disability Questionnaire; RRTW, Readiness for Return-to-Work scale; SMET, Structured Multidisciplinary work Evaluation Tool; WAI, Work Ability Index; WBOAS, Worker-Based Outcomes Assessment System; WHQ, Work and Health Questionnaire; WRI, Worker Role Interview; WRS, Worker Role Self-assessment instrument.

idence in RTW outcomes.^{269,270,342} The benefits of using these self-report measures (establishing an RTW prognosis, determining suitability for rehabilitation, and informing the plan of care) outweigh the time to administer and score the tools. Patients who have a higher risk of delayed RTW may need different treatment from that for those who have low risk. This will be discussed in the Interventions section.

Recommendation

B Physical therapists should, during the initial evaluation, use validated self-report measures, such as the WAI and DASH work subscale, that specifically address RTW in order to estimate RTW-related outcomes and guide the course of treatment.

ACTIVITY LIMITATIONS – PHYSICAL PERFORMANCE MEASURES

Physical performance measures in work rehabilitation are performance-based tests used to evaluate the worker's abil-

ity to perform physical tasks related to work. Most of the investigations assessed worker ability with a commercially available Functional Capacity Evaluation (FCE), a series of performance-based tests that include material handling, mobility, and sustained positional tolerance. There are additional indications for physical performance measures (FCE) that are beyond the scope of this guideline.

Use of Physical Performance Tests to Identify Work Ability

Gross and Battié¹²³ investigated the Isernhagen Work Systems FCE and reported that this FCE was a weak predictor of work ability in 336 patients with upper extremity work-related injuries. They reported that heavier weights lifted from waist height to overhead (HR = 1.5-1.7) and floor to waist (HR = 1.2-1.3) were modestly associated with faster RTW. Similarly, Kuijer et al¹⁸⁸ explored to what extent the standardized Isernhagen Work Systems FCE matched observed work demands in workers with chronic LBP. They reported that 7 of the 11 FCE activities analyzed could be directly matched with work demands. The standardized Isernhagen Work Systems FCE was not able to match all observed work demands in the 18 occupations studied.

Matheson et al²¹⁶ evaluated the ability of the Isernhagen Work Systems FCE tests of lifting ability and grip force to determine RTW in a population of out-of-work individuals. The Isernhagen Work Systems FCE lifting ability (floor to waist, waist to crown, horizontal) and 2 measures of grip force (whole-hand isometric grip force) were used in the study. For each Isernhagen Work Systems FCE performance variable, those who returned to work performed better than those who did not RTW (all, P<.05). Of the performance variables, only floor-to-waist lift (P = .028) was related to RTW, with greater lift ability related to improved likelihood of RTW. Grip test performance was not related to RTW.

A study by Chapman-Day et al⁶¹ investigated the Π impact of symptom magnification syndrome on rehabilitation and RTW. The presence of symptom magnification was determined from information gathered from 13 measures during intake and from results of an FCE, which was used to establish a work-conditioning/ work-hardening program. The RTW status was determined by the therapist by comparing the patient's current functional ability to the employer's job description or self-reported job demands described at intake. If the therapist deemed the patient to be able to perform all functions, the patient was categorized as RTW "full duty." If the patient could meet some but not all demands, RTW "modified duty" was recommended. Some patients were determined to need further medical care and were discharged from the program to return to active care with their physician. Following discharge from the program, chi-square analysis found no relationship between symptom magnification scores and status at discharge. The RTW full-duty rate for those with symptom magnification was 72% and for those without was 80%, a nonsignificant difference, suggesting that symptom magnification does not affect RTW.

Denis et al^{\$1} reported that the RMDQ and Sørensen back extensor endurance test correctly classified 87% of the nurses' work status. The authors noted that the RMDQ was the single best measure to discriminate between the off/modified work group and the regular work group of nurses, with 92% sensitivity and 83% specificity (based on a cutoff score of 2.5 on the RMDQ and 67 seconds for the Sørensen test). The authors concluded that both the RMDQ and Sørensen test can be used as diagnostic and prognostic tools in this Canadian nursing population. Gross et al¹³⁰ used the WorkWell FCE (formerly the Isernhagen Work Systems FCE) at the beginning and end of the rehabilitation program to evaluate the rate of clinically important functional change in workers with musculoskeletal disorders. The clinically important rate of change, 5 kg/wk, was based on workers who returned to work at their preaccident status.

Gross et al¹²⁹ reported that better performance on the Isernhagen Work Systems FCE was related to faster time to total temporary disability suspension and claim closure. Claimants were approximately 9% less likely to experience total temporary disability suspension at any time in the follow-up year for each FCE task item rated as "failed." Greater amounts of weight on the floor-to-waist lift were crudely associated with case closure. Increased number of failed tasks was related to longer time to claim closure.

Short-Form FCE (an Abbreviated Physical Performance Test) to Predict Work Ability

Branton et al³⁶ evaluated the ability of a short-form FCE to predict future timely and sustained RTW. They reported good predictive work ability: subjects who did not fail any FCE items were 5.5 times (95% CI: 3.42, 8.89) more likely to have benefits suspended, and 5.5 times (95% CI: 2.73, 10.85) more likely to have their claim closed over the following year, compared to subjects who failed 1 or more items. This compared favorably with the full FCE from which it was derived. Similar to the full FCE, they reported that overall FCE performance was not significantly associated with future recurrence (OR = 1.31; 95% CI: 0.48, 3.60).

Gross et al¹²⁸ found no statistically or clinically relevant differences between the short-form FCE, which takes less time to complete, and the standard FCE regarding median claim duration, days to claim closure, and recurrence.

Gross et al¹²⁷ developed a short-form FCE based on 3 items from the Isernhagen Work Systems FCE, and then validated the data from a cohort of participants who had undergone the Isernhagen Work Systems FCE. A second validation was composed of participants who had undergone a modified 1-day FCE. After Cox regression analysis, only 3 items remained independently predictive. These 3 items were maintained within the short-form FCE and included floor-to-waist lifting, crouching, and standing. They reported that data analysis of the 3-item FCE was comparable to the predictive ability of the Isernhagen Work Systems FCE (*P* = .05). Ability of FCEs to Predict Sustained Work Ability

Kuijer et al¹⁸⁸ used the standardized Isernhagen Work Systems FCE in a small sample of 18 participants to determine whether the FCE results could be matched to the participants' job demands. They found that the general (not job specific) FCE result did not predict participants' ability to perform specific job demands and did not predict sick leave.

Gross and Battié¹²⁴ found that 46 of 226 patients (20%) experienced a recurrent back-related event within the year following FCE, with 16% of those with a higher number of failed tasks having recurrent events, in contrast to 25% of those with fewer (fewer than 8) failed tasks having recurrent events after RTW. Gross et al¹²² also reported that the FCE did not predict sustained work ability in 336 patients with upper extremity work-related injuries, with no difference found based on the type of upper extremity injury.

Chapman-Day et al^{61} identified the presence of symptom magnification during intake and FCE. They reported that at 6-month follow-up the relationship between symptom magnification and work status was statistically significant (P = .006), but not immediately following an industrial rehabilitation program. This suggests that although symptom magnification does not predict RTW (study details discussed above), it may impact sustained work ability several months later.

Gross and Battié¹²³ reported that the Isernhagen Work Systems FCE performance indicators were not significantly correlated with self-reported outcomes of work status (future recurrence) (r = 0.02-0.07), pain intensity (r = 0.02-0.09), and disability (r = 0.08-0.26).

Reliability and/or Validity of FCE Models Job-Specific FCE

Cheng and Cheng⁶³ examined the predictive validity of a job-specific FCE for RTW of patients with distal radius fractures. The FCE protocol used a psychophysical testing approach and was customized to be job specific. Among the patients, 63.9% were classified with a pass rating and 36.1% had a fail rating. The recommendation to "return to previous job" (94.83%) was correct more often than the recommendations "do not work at the moment" (60.47%), "change job" (52.63%), and "return to previous job with modifications" (9.38%). A longer period from injury to FCE and compensable injury reduced the predictive ability of the job-specific FCE. The authors concluded that the job-specific FCE could have better predictive validity in patients with a specific injury versus a nonspecific injury, particularly in determining whether workers can return to their previous job.

The Ergo-Kit FCE

Gouttebarge et al¹¹⁵ reported poor criterion-related validity for future work disability for the 2 isometric Ergo-Kit FCE lifting tests (-0.17 < r < 0.07) and moderate validity for the 3 dynamic lifting tests (-0.47 < r < -0.31), especially the carrying/lifting strength test. Predictive validity for sustainable RTW was poor.

Caron et al⁵⁶ evaluated the relevance of the Ergo-Kit FCE findings for health care professionals making RTW determinations, and also explored the relationship between the patient's self-report and test findings. Discriminative validity and convergent validity evaluated with Pearson correlation coefficients showed poor convergent validity between the scores on the Von Korff questionnaire and the Ergo-Kit FCE lifting tests (-0.29 < r < 0.05).

The Physical Work Performance Evaluation

Lechner et al¹⁹⁴ examined the predictive validity of the Physical Work Performance Evaluation by determining whether the test results accurately predicted the worker's RTW status at discharge and at 3 and 6 months post discharge from a work rehabilitation program (n = 30). They reported moderate agreement ($\kappa = 0.69-0.74$) between the recommendations for RTW based on the FCE and actual RTW actions, suggesting that the FCE is a valid predictor of RTW ability.

Tuckwell et al³⁰⁶ evaluated the test-retest reliability for 9 tasks in the "dynamic strength," "position tolerance," and "mobility" sections of the Physical Work Performance Evaluation. The authors reported substantial test-retest reliability ($\kappa = 0.75 \cdot 0.77$) for 4 dynamic strength tasks of the Physical Work Performance Evaluation. Percentage agreement for the 3 "position tolerance" tasks ranged from 66.7% to 83%, and the kappa coefficients also varied widely ($\kappa = 0.38 \cdot 0.70$), with sitting being the weakest and better scores for standing and kneeling. Mobility tasks had variable agreement ($\kappa = 0.19 \cdot 0.60$), with better agreement for squatting and walking than for stair climbing.

The Blankenship FCE

Brubaker et al⁴⁰ determined the sensitivity and specificity of the validity criteria of 4 components of the Blankenship FCE, and reported a sensitivity of 80% and a specificity of 84.2% in determining submaximal effort. The 70% cutoff score developed by the Blankenship group was shown to provide the greatest diagnostic accuracy for determining effort. Five indicators of validity were shown to have 70% sensitivity or greater and 12 indicators had 100% specificity.

Progressive Isoinertial Lifting Evaluation

Haldorsen et al¹³⁵ used physical testing to place a patient into a prognostic category for RTW. The evaluation included a self-report questionnaire, spinal mobility, number of tender points, the sock test, and the progressive isoinertial lifting evaluation. They reported that the instrument differentiated patients with different prognoses for RTW, independent of the type of treatment, especially for patients classified with poor prognosis. For those with poor prognosis, 44% returned to work after 14 months, compared to 61% among patients with good prognosis and 57% among patients with medium prognosis.

The Progressive Isoinertial Lifting Evaluation was Π used to investigate the sensitivity and specificity of maximal-effort testing in FCE by Lemstra et al¹⁹⁶ in a population of out-of-work workers with back pain. One group was instructed to perform maximally and the other group was instructed to perform at 60% of their perceived maximum, but to act as if they were performing maximally. The test protocol, performed by a physical therapist, included the Progressive Isoinertial Lifting Evaluation, hand-grip tests, and a clinical examination. The evaluator correctly identified maximal performance in 30 of 46 (65.2%) workers (sensitivity). Submaximal performance was correctly identified in 37 of 44 (84.1%) workers (specificity). The probability that the worker was correctly classified in the 100%-effort group was 30 of 37 (81.1%) (positive predictive value). The probability that the worker was correctly classified as submaximal was 37 of 53 (69.8%) (negative predictive value). The false-negative rate was 34.8% (workers performing maximally who were classified as performing submaximally).

Semi-structured Interviews to Determine Work Ability

Gross et al¹²¹ compared the improvement in func-tional levels at baseline and at discharge between WorkWell FCE results and the patient's report during a semi-structured functional interview based on the WorkWell FCE. They found that claimants undergoing FCE had 15% higher average functional work levels recommended at time of assessment (P<.002), but differences at other follow-up times were smaller (0%-8%) in favor of functional interviewing and not statistically significant. Gross et al¹²⁰ compared the functional outcome and difference in compensation between a semi-structured interview and the Work-Well FCE. The interview took place during a half-day session (1.5-3 hours). Functional levels were similar across groups (mean, 2.4 out of 4 for FCE, 2.3 out of 4 for interview; P =.58), representing a mean difference of 3%. In regard to compensation outcomes, there were no statistically significant differences between groups.

The Joule FCE

The interrater reliability for the Joule FCE was investigated by Mitchell et al²²⁴ for lifting and carrying (bilateral and unilateral) and forceful tasks (lifting, bilateral and unilateral carrying). Interrater reliability for determining the last safe weight lifted for each forceful task subtest of this FCE protocol was high as evaluated by the ICC (greater than 0.90), with narrow CIs ranging from 0.738 to 0.987 for unilateral nondominant carry and from 0.939 to 0.997 for waist-to-floor carry. Reasons for terminating tests and identifying maximum safe capacity were also identified as having high interrater reliability as determined by percentages of agreement, ranging from 97.2% to 100% for reasons for terminating tests and from 97.2% to 98.6% for identifying maximum safe capacity, but full agreement for identification of last weight safely lifted in forceful tasks was only between 8.3% and 50%.

Although the study by Scheman et al²⁷⁵ did not as-Ш sess a specific FCE model, the authors investigated whether an evaluator's instructions impacted results. Pretesting and posttesting was done as part of a pain management program, and there were 2 patient cohorts. The 2 groups comprising the first cohort received different instructions, while the instructions were the same for the second cohort groups. There was no significant difference in performance between groups when the 2 groups received the same instructions prior to testing. But when a patient group was instructed that test results would determine job classification, there was less improvement in their performance following 3 weeks of treatment than for patients advised to perform to the best of their ability. Patients told to do their best improved significantly more than the other group on all 3 measures (floor-to-waist lift, waist-to-chest lift, and weight carried).

Evidence Synthesis and Rationale

Most of the studies included in this systematic review investigated specific commercially available FCE models to evaluate work ability. Investigations used varied methodology, making comparative analysis challenging. Full FCE protocols generally include 11 to 15 performance tasks and last 3 to 6 hours over 1 day. There is moderate evidence that lifting tests (primarily floor to waist) predict time to recovery and current work ability.^{122,129,135,216} Material handling tasks have demonstrated better reliability than mobility and positional tolerance tests.³⁰⁶ There is strong evidence that FCE does not predict sustained RTW, which is not surprising, because there are multiple psychosocial, workplace, and environmental factors that impact sustained work that are beyond the clinician's ability to control and assess. Standardized FCEs may not match a worker's specific job requirements,188 an important consideration because job-specific testing is report-

RESTRICTED WORK PARTICIPATION: CLINICAL PRACTICE GUIDELINES

ed to have better predictive validity.63 When determining a worker's ability to return to a particular job, a job-specific test is indicated. Users of FCEs should be aware of the reliability and validity outcomes that support or refute the FCE model or specific performance measures used, and should be aware that not all studies demonstrated validity or consistency across all subtests of a model. Physical therapists need to consider the worker's stage of healing, symptom reports, and physiological responses during performance testing to ensure safety. Additional research on test method reliability, validity, usefulness, and safety is available outside the specific scope of this systematic review. Barriers to implementing FCE include the evaluator's time to administer the test and report the results and the costs associated with the full test battery. A short-form FCE and semi-structured interviews have been found to mitigate these barriers without negatively impacting outcomes.

The short-form FCE and semi-structured interviews had similar outcomes (predicting time to recovery) as those of a full FCE,^{36,128} which improves the utility and cost-effectiveness of these performance measures. Gross et al¹²⁸ also reported good worker satisfaction with the shortened test battery. The short-form FCE has protocols for the trunk and upper and lower extremities, with 5 primary tasks per protocol (combinations of material handling, mobility, and positional tolerance). Therapists can add additional measures if needed. Both the short-form FCE and semi-structured interviews take 1.5 to 3 hours to perform. Full-battery FCE, short-form FCE, and semi-structured interviews are most often performed at the end of a subacute treatment episode, when a fitness-to-work determination is needed. These tests are also performed prior to initiating and at the termination of an RTW program.

Clinicians engaged in treating workers with work-limiting conditions are able to evaluate the worker's ability to perform his or her essential job functions during the course of care by administering relevant and reliable physical performance tests. The use of selected item performance tests (with therapist discretion to add relevant tests) is supported by moderate evidence.^{81,122,128,129,135,216} In addition to cost savings, testing in this manner can be more easily integrated into a treatment session than longer, more comprehensive testing. By using physical performance tests throughout the treatment episode, the clinician can monitor the worker's response to testing and adjust the activity/exercise program as necessary. Testing throughout the episode of care provides stakeholders with specific information regarding the worker's ability and tolerance for RTW. Testing relevant performance measures during the course of care would preclude the need for a comprehensive test at the end of a treatment episode.

Gaps in Knowledge

Future research should aim to elucidate the most efficient testing methodology, especially for evaluation of movement and positional tolerance, sustained work tolerance, and clinician training protocols.

Recommendation

B Physical therapists should use valid and reliable physical performance tests throughout the episode of care to measure the individual's work ability, and to inform treatment and prognosis, which may include a full FCE, a short-form FCE, job-specific functional testing, or other performance measures.

PSYCHOSOCIAL FACTORS

The following studies validated tools that evaluate both work and psychosocial factors to identify people at risk of delayed recovery or delayed RTW.

Abegglen et al⁵ reported that the WHQ has good psychometric qualities (internal validity), with high clinical utility to identify injured workers with multiple psychosocial risk factors for a complicated recovery. They identified 5 subscales, and each subscale was predictive of at least 1 of the evaluated outcomes 18 months post injury. The 5 coefficients demonstrated a significant relationship with days of working disability: sex, age, job design (P<.05), somatic condition/pain (P<.001), and anxiety/worries (P<.001).

Margison and French²¹¹ reported that the Örebro Musculoskeletal Pain Questionnaire could correctly predict clinical discharge status ("fit" versus "not fit" for RTW) for 85% of claimants after a standardized 6-week physical therapy-based work-conditioning program. The derived Örebro Musculoskeletal Pain Questionnaire cutoff score of 147 was tested in 2 language groups, both separately and combined. The combined validation group showed that 85% of 211 cases were correctly classified. Sensitivity was 37.5%, specificity was 89.2%, the positive predictive value was 28.6%, and the negative predictive value was 94.6%.

Haldorsen et al¹³⁵ developed and validated a brief standardized screening instrument to differentiate patients with good, medium, or poor prognosis for RTW. The screening instrument consisted of a patient-completed questionnaire (15 questions related to psychological and motivational factors, based on earlier research) and physical therapy evaluation that included flexibility, tender points, the sock test, and the Progressive Isoinertial Lifting Evaluation. Their instrument differentiated patients with different prognoses for RTW, independent of the type of treatment. This was especially the case for patients classified to have poor prognosis

RESTRICTED WORK PARTICIPATION: CLINICAL PRACTICE GUIDELINES

(44% returned to work after 14 months, compared to 61% among patients with good prognosis and 57% among patients with medium prognosis).

The following studies validated tools that evaluate fear-avoidance beliefs to predict people at risk for delayed recovery or delayed RTW.

Fritz and George¹⁰² reported that the work subscale of the FABQ was the strongest predictor of work status of the variables tested on 78 workers with LBP. The negative likelihood ratio was 0.08 for scores less than 30, and the positive likelihood ratio (meaning the presence of fear-avoidance beliefs) was 3.33 for scores greater than 34.

Wideman and Sullivan³⁴⁶ developed a cumulative prognostic factor index to better evaluate prognosis and to facilitate decisions regarding clinical management. They reported that the risk associated with problematic recovery increases with cumulative prognostic factor index scores above 0 and that levels of risk are most severe with elevated scores on all 3 psychosocial factors (fear of movement, depression, and pain catastrophizing).

The risk of delayed recovery for workers with subacute LBP was investigated with the following tools.

Schultz et al²⁷⁶ determined the predictive validity of a Psychosocial Risk for Occupational Disability Scale using a paper-and-pencil version. Stepwise backward elimination resulted in a model with these predictors: expectations of recovery, SF-36 vitality, SF-36 mental health, and Waddell symptoms. The correct classification of RTW/non-RTW was 79%, with sensitivity (non-RTW) of 61% and specificity (RTW) of 89%.

Shaw et al²⁸² assessed the validity of the BDRQ to predict development of chronic back disability. The BDRQ is a 16-item patient questionnaire that provides a self-assessment of factors related to prognosis for work-related back pain. The study included 519 working adults seeking outpatient care for acute, work-related back pain. Classification accuracy of the BDRQ was 75.0% (sensitivity, 44.8%; specificity, 88.8%). Classification accuracy at 3 months was 76.3%.

Fritz et al¹⁰³ reported that nonorganic tests, using the definitions given by the Waddell symptoms screen, did not demonstrate predictive validity for RTW for people with subacute LBP.

Carleton et al⁵³ reported an association between Waddell's symptoms screen and measures of psychological distress, pain, and treatment outcomes. Patients who endorsed more than 2 of Waddell's symptoms reported higher levels of psychological distress, perceived disability, pain intensity, and pain duration. Patients in the negative symptoms group were significantly more likely to RTW (50%) in comparison to people in the positive symptoms group.

Franche et al⁹⁹ reported acceptable internal validity and concurrent validity of the RRTW scale. The RRTW scale was used to assess the stage of readiness for RTW in a cohort of workers who had been absent from work due to a work-related back or upper extremity musculoskeletal disorder. For workers not working, 60% of the variance was explained by 4 factors: (1) precontemplation, (2) contemplation, (3) prepared for action: self-evaluative, and (4) prepared for action: behavioral. For those working, 58% of the variance was explained by 2 factors: (1) uncertain maintenance and (2) proactive maintenance.

Park et al²⁵⁶ examined the construct and concurrent validity of the RRTW scale in a population of claimants enrolled in an occupational rehabilitation program. They reported that construct and concurrent validity of the RRTW scale was supported based on their analysis. Mental health was found to significantly compromise RTW with the non-job attached/not working group.

Evidence Synthesis and Rationale

Tools and screening examinations have been investigated for their reliability and validity in identifying the presence of psychosocial factors, alone or in combination, that contribute to delayed recovery or delayed RTW. These tools are listed in **TABLE 7**. Pain severity, pain catastrophizing, fear of pain, readiness for change, and psychosocial factors at the workplace may impact recovery, and their presence can be identified through questionnaires and some exam processes. While Waddell's nonorganic signs and symptoms may suggest the presence of psychosocial factors that might interfere with recovery, diagnostic accuracy has not been demonstrated. As seen in the Ernstsen and Lillefjell⁸⁹ investigation, self-reported physical function was inversely TABLE 7

Exam Questionnaires Validated for the Indicated Psychosocial Construct

-	
Psychosocial Factor	Validated Questionnaire
Psychosocial and work factors	Work and Health Questionnaire ⁵ Örebro Musculoskeletal Pain Questionnaire ²¹¹ Plan of Action for a Case ¹⁶³
Fear-avoidance beliefs	Fear-Avoidance Beliefs Questionnaire ^{102,154} Cumulative prognostic factor index ³⁴⁶
Psychosocial factors and low back pain	Psychosocial Risk for Occupational Disability Scale ²⁷⁶ Back Disability Risk Questionnaire ²⁸² Waddell's symptoms screen ⁵³
Stage of change	Readiness for Return-to-Work scale99,256

related to RTW in patients with comorbid depression, indicating that RTW is impacted by more than physical factors. The use of screening tools can enhance the information obtained during verbal patient interaction, and the results can be used to inform treatment and monitor progress during the course of care.

Recommendation

A Physical therapists should administer reliable and valid tools, as part of the evaluation and throughout treatment, to identify the presence of fear avoidance, psychosocial risk, or readiness for change, which impact RTW outcomes, to guide patient management.

JOB DEMANDS

Understanding job demands is a key component of activity and participation prognosis, care planning, and RTW decision making. Job demands form the goal or standard in assessing vocational abilities. Several studies identified measures that aim to characterize work demands as a discrete activity or as part of a job-matching activity.

Baker and Jacobs²⁰ evaluated the accuracy of using remote methods (tele-ergonomics) to identify demands/risks and potential mismatches between workers and their computer workstations. Sixteen diagnostic questions of the Computer Workstation Checklist were used, with photographs to supplement the questions. Remote ergonomic evaluation was compared to results of an onsite computer workstation visit, with 92% of mismatches identified, sensitivity of 0.97, and specificity of 0.88.

Backman et al¹⁹ looked at development of the EATA, which included a self-report instrument component and semi-structured ergonomic assessment interview (with supplemental photographs). The interview components include a work task summary, questions about work organization/work process, and physical demand questions related to sitting, standing/walking, upper extremity use, and material handling. In addition to a content validation process, the tool was evaluated in pilot testing, demonstrating feasibility as a comprehensive ergonomic assessment and usefulness/flexibility to assess both office work and physically demanding jobs. At 1 year, 85% of recommendations were implemented by 73% of the participants.

Velozo et al³²⁸ researched the Worker Role Interview, which examines a worker's physical status and functional performance, motivation, lifestyle, capacity, and environmental elements. The 3 studies included in the article found that the semi-structured interview had good measurement properties/reliability and was independent of diagnosis; however, none of the variables predicted RTW, with ORs of 0.33 to 1.00. The authors concluded that the semi-structured interview may help identify potential worker-work disconnects between perceptions/ability or help identify barriers to RTW.

Escorpizo et al90 reviewed ICF core sets for arthri-IV tis and musculoskeletal problems to identify measures that related to productivity and employment, linking questionnaires to domains relevant to ICF core sets for arthritis and musculoskeletal problems. All of the questionnaires considered ICF-relevant information related to activities and participation (including employment). The aim of the study was not to propose which questionnaires were preferred; however, the Workplace Activity Limitations Scale, Work Role Functioning Questionnaire, and 25item Work Limitations Questionnaire had the highest coverage of ICF work-related activities commonly discussed in this CPG, including carrying, moving, and handling objects (d430-d445), interpersonal relationships (d710-d760), and elements of general tasks and demands (d210-d240). The overall kappa coefficients for percentage of linkage agreement with ICF categories were 0.75 for the Workplace Activity Limitations Scale (bootstrap CI: 0.61, 0.94), 0.66 for the Work Role Functioning Questionnaire (CI: 0.47, 0.94), and 0.73 for the 25-item Work Limitations Questionnaire (CI: 0.66, 0.84).90

Clinical Application of Job-Demand Information

Bernacki et al²³ noted that for RTW planning to be effective, a task or job analysis should be performed. Lambeek et al¹⁹² completed a process evaluation of an integrated care program that focused on achieving patient, supervisor, and therapist consensus on the best ways to promote graded activity and RTW. Physical workload (36.4%) and work design (25.5%) were the most frequently identified work barriers. Common RTW solutions focused on work design (25.3%), training (22.2%), and equipment changes (20.7%). Michel et al²²² analyzed patterns of data collection for work rehabilitation programs, finding that job-related information was most often collected at program entry (89%) or at the end of the program (66%). The most common methods of data collection were individual interview (91%) and self-administered questionnaire (71%). Obstacles to RTW (84%) and feasibility of work modification (90%) were commonly discussed as part of care, but collection information on fitness for work data occurred in less than 50% of cases. Job information was used to adapt programs in less than 20% of centers, although it was almost always used in requests for RTW medical examination and approximately two thirds of requests for determining disability status.

The use of job-demand information found in the Methods section of a number of intervention studies illustrates the need for a practical examination method that helps identify the abilities or gaps in work ability at the time of evaluation/re-evaluation. Common examination methods identified in intervention studies in this CPG that were used to establish and progress a plan of care include job analysis and related questionnaires,^{23,63,76,98,205,276,292} ergonomic assessment,^{68,70,172,252,262} and functional/performance-based examination.^{34,61,63,89,187,188,266,304}

Gaps in Knowledge

Job analysis or description is seen as a key element of determining worker needs and goals, yet research on the topic is limited. There is a research gap in understanding what specific data-collection methods and job information are relevant and necessary for developing an effective plan of care, as well as information on the accuracy of worker- or employer-provided job information for RTW interventions or stay-at-work planning.

Evidence Synthesis and Rationale

This CPG did not identify any specific examination measures of job demands, although several studies^{19,20,90,328} identified measures that considered situational or generalized descriptors of worker status/job demands that may help the clinician identify potential RTW (or stay-at-work) barriers. Prospective studies discussing ergonomic assessment^{19,20} and interview³²⁸ had limited strength and modest sample sizes and provided minimal specifics on assessment criteria. Baker and Jacobs²⁰ showed good sensitivity and specificity in clinical determination of mismatches between workers and work, but the study was small. Although information provided by the employer or case manager is often considered as a best-practice standard, no relevant studies were identified in this search, and there is no regulatory or policy guidance in most states on providing health care providers with this information.

Job taxonomies may provide some generalizable information on jobs and are often used as a starting point for interviews, but they lack individual specificity when used in isolation and require validation/adaptation with the worker to meet the intent of the ADA. The benefit of employer-provided information compared to worker-reported information may be the employer stakeholder understanding essential functions/demands, although explicit review with a worker can also provide insights into problem areas, dated or inaccurate data, and barriers to/facilitators of RTW. Because job descriptions are not routinely provided to physical therapists, decisions about how to obtain data often relate to feasibility and resource use as well as worker reporting ability. Data requests to an employer and data triangulation between the employer and worker may provide the strongest content validity, although physical therapists may find this impractical and rely on easily available information. The human resources cost of performing a formal job analysis on every job may be considered cost prohibitive, although some type of measurement (or semi-structured interview) may help clinicians objectively document/determine worker status and progress. From a systems perspective, multiple medical and case management stakeholders rely on work-related information, and future efforts to obtain job descriptions and provide them as a standard part of injury reporting, claim submission, or medical referral should be considered.

While research on job analysis was limited in this study, the need/value of relevant information in identifying clear RTW limitation and goals is long-standing.²⁹⁰ Job information is critical to RTW decisions, as well as staging clinical/home activity progression of the worker. Articles identified in this literature search illustrated that job information is consistently sought and used by clinicians in the development of a clinical plan of care,^{23,34,61,63,68,70,76,89,98,172,187,188,205,252,262,266,276,292,304} with low quality evidence that most information is likely generated from interviews, self-administered questionnaires, or ergonomic analysis.^{23,63,68,70,76,98,172,205,222,252,262,276,292} Not understanding the job/possible modifications may limit therapist development of effective intervention options and negatively increase the costs and duration of care.¹⁹²

Recommendation

Physical therapists should document essential functions and exertional job-demand information as part of examination to develop an RTW prognosis and plan of care, and to guide RTW decision making. Information sources may include job or ergonomic analysis, company documents, and/or interviews.

ADMINISTRATIVE AND ECONOMIC OUTCOME MEASURES

Administrative measures, such as case closure or DAFW, and economic measures, such as employer-related costs and medical costs, are cited as primary or secondary outcomes in the literature. Case closure is an administrative measure

that marks the regulatory end of a work-related injury or illness. This indicates that the worker has achieved maximum medical improvement with the primary rehabilitation goal of returning to work. Return to work is described further as sustained work over a period of time, return to restricted or modified work, or modified productivity expectations. Economic measures include both direct and indirect costs to the employer and costs of services rendered from the time of injury to case closure. This information is tracked for individual workers or at a program level.

Wasiak et al³⁴¹ suggested an expanded phase-based conceptualization of RTW outcomes, with descriptions including off work, work reintegration, work maintenance, and work advancement. After reviewing current literature, these are also categorized as "tasks and actions," "contextual," or "process-driven" outcomes.

Cheng et al,⁶⁵ rather than defining outcome by "achieving" or "not achieving" physical therapy goals such as the absence of impairment or pathology, recommended that measures of outcome should consider the perspectives of the employer, patient, and physical therapist. For the employer, successful treatment results in the return of an injured worker to her or his job responsibilities. In this study, rehabilitation provider goals and employer goals were moderately correlated, 81% of patients achieved rehabilitation provider goals, and 77% achieved desired employer outcomes. Vogel et al³³⁷ suggested that in contrast to using RTW as a singular outcome, alternative metrics should be used to evaluate the success or effectiveness of rehabilitation programs, as well as for administrative benefits. Proposed measures include attempts to RTW (no attempt, failed attempt, successful attempt), current working status (working/not working), duration of RTW (greater or less than 3 months in duration), and number of working hours (less than preinjury or equal to/greater than preinjury).

Gaps in Knowledge

There is a lack of consistency and comprehensiveness of RTW measurements.^{337,341} Further research is needed to measure and determine factors that affect RTW and control for specific work status, such as being unemployed, off work, on restricted duty, or having a job change.

Evidence Summary

Administrative and outcome measures are not typically the focus of research; however, they are relied on to objectively measure change with intervention. The level of work returned to by the worker, case closure, case costs, and disability duration are examples of administrative and economic measures that are monitored over the course of care. There is moderate evidence that administrative and economic measures need to be relevant to the employee and the employer, as well as to justify interventions taken by the physical therapy provider.⁶⁵

CLINICAL PRACTICE GUIDELINES Interventions

COMMUNICATION AND COORDINATION OF SERVICES

Communication refers to sharing appropriate information among stakeholders such as the employer, employee, medical providers, therapy providers, and payers. This communication identifies the availability of modified or graded RTW, RTW barriers, or the need for workplace adaptation. Communication leads to the development of a coordinated plan of care that reflects common work-related goals between all stakeholders.

A secondary analysis of prognostic factors of a randomized trial with a population of 351 workers sick listed for 3 to 16 weeks due to LBP compared usual care (medical consultation and physical therapy) with coordination of services with a case manager, integrating care between the rehabilitation physician, physical therapist, occupational therapist, social workers, specialists of social medicine, and the employer.²⁸⁹ Coordination of services was more effective than brief intervention (usual care) when measuring RTW only in 3 subgroups of patients with low job satisfaction (HRR = 1.41; 95% CI: 0.77, 2.57), no influence on work planning (HRR = 1.23; 95% CI: 0.67, 2.25), and feeling at risk of losing their jobs due to their sick leave (HRR = 1.95; 95% CI: 0.78, 4.88).

Coordination of services between medical providers, rehabilitation team members, and the workplace was shown to be cost beneficial in a 6-year follow-up study in a population with occupation-related back pain.²⁰⁶ In the original study, workers with LBP and work absence of more than 4 weeks were assigned to 1 of 4 interventions: usual care, clinical rehabilitation, occupational intervention, or combined clinical and occupational intervention (referred to as the Sherbrooke model). Consequence-of-disease costs at 1-year follow-up were higher in the usual-care group (\$7133) than in the experimental arms (respectively, \$6458, \$6529, and \$6515) and much higher in the subsequent 5.4 years (\$16 384 compared to \$3586, \$6291, and \$545).

Comparison between usual care alone and the addition of case coordination in populations with neck or back pain found no differences in RTW rates or employment status at 1-, 2-, and 5-year follow-ups.^{233,258} The intervention groups met with a case worker to discuss work history, family life, obstacles to RTW, and facilitation of communication with the employer. No difference was found in the rate of RTW between groups involved in advice and education from a team and the same program with the addition of a case manager for coordination of communication among stakeholders.^{166,227} Cost-effectiveness and cost-benefit analysis found that the brief intervention resulted in fewer sick-leave weeks and was less expensive than the addition of case management.¹⁶⁷

A systematic literature review showed no significant difference in work status outcomes when comparing usual care to the addition of case management for workers on sick leave or disability for at least 4 weeks.³³⁸

A comparison of usual stroke care to the addition of workability assessment and workplace visits by the therapist and worker in a population of 80 previously employed stroke survivors aged 26 to 60 years was performed.²⁴² At 6-month follow-up, 60% in the intervention group returned to work, versus 20% in the usual-care group.

A systematic review of studies that included workplace intervention, defined as promotion of changes in work design and organization, working conditions, or work environment through communication between workers and supervisors, included 14 RCTs involving 1897 workers.³²⁷ Moderate-quality evidence supports workplace interventions to reduce time to first RTW. The effectiveness of workplace interventions differs based on cause of work disability.

Communication, initiated by the physical therapist, directly with a workplace representative and the patient to identify workplace adjustments and to agree on an RTW plan was compared to standard physical therapy treatment.²⁷¹ There was a significant increase in quality-adjusted life-years after 12 months in the intervention group compared to the reference group (0.033, P = .01). Eighty-six percent of the intervention group was working for at least 4 weeks in a row at 12-month follow-up without report of sick leave, compared to 74% of the reference group (P = .01).

The employee, the case manager, the occupational therapist/ergonomist, and the employer met at the employee's workplace to design an RTW plan within 1 week of sick listing.¹⁵ Compared to traditional case man-

RESTRICTED WORK PARTICIPATION: CLINICAL PRACTICE GUIDELINES

agement, this early work-focused intervention resulted in a total mean number of sick days of 110 in the intervention group, compared to 131.1 in the reference group (P<.05), during 0 to 6 months and 144.8 versus 197.9 sick days, respectively (P<.01), during 0 to 12 months.

Comparison of a coordinated and tailored work rehabilitation approach with conventional case management showed a net benefit of the tailored approach of approximately \$10 666 per person.⁴³ The coordinated and tailored approach included the occupational physician, physical therapist, chiropractor, psychologist, and a social worker who maintained contact with the workplace.

A systematic review included 10 studies showing strong evidence that duration of work disability is reduced by work accommodation offers and contact between the health care provider and workplace, and moderate evidence that disability duration is reduced by interventions that include early contact with the worker by the workplace, ergonomic worksite visits, and presence of an RTW coordinator.¹⁰⁰ There is weak evidence that these interventions have an impact on quality-of-life outcomes.

Lambeek et al¹⁹² performed a study of a workplace intervention consisting of communication between the therapist, the patient, and the worker's supervisor that focused on work adjustments to facilitate RTW. Application of the program was appropriate when there were problems with communication with the employer and when patients showed chronic pain behavior. Application of the program was not recommended if the patient had any juridical conflict with the employer, lacked motivation, had uncomplicated LBP, or was physically very fit.

A multidisciplinary program involving physicians, specialists, and physical therapists was compared to the same program with the addition of case management with an RTW focus.²¹⁰ The caseworkers contacted participants' employers by phone to inform them of the program and inquire about possible temporary modifications at work. The patients created an RTW schedule with the caseworker and the multidisciplinary team. The work-focused intervention had the same effect on pain and disability as control interventions.

A pilot study compared RTW outcomes of conventional case management and an integrated occupational, clinical, and case management approach for 72 workers with nonspecific back pain lasting 4 to 10 weeks and with medium and high risks for disability.²⁷⁷ By 6 months after the onset of back pain, workers with estimated high risk of work disability who received the integrated intervention were more likely to RTW than high-risk workers who received conventional case management. The intervention group had 87 workdays lost, compared to 120 days in the control group (P = .016).

Usual care was compared to a participatory RTW Π program in a population of workers sick listed due to musculoskeletal disorders between 2 and 8 weeks.332 The RTW plan consisted of communication between insurance representatives, the labor expert of the Dutch Social Security Agency, the sick-listed worker, and the RTW coordinator. The median duration until sustainable first RTW was 161 days in the participatory RTW program group, compared to 299 days in the usual-care group (logrank test, P = .12). The median total number of days at work during the follow-up period was 128 days (interquartile range [IQR], 0-247 days) in the participatory RTW program group and 46 days (IQR, 0-246 days) in the usual-care group. An economic evaluation found that for each 1-day gain in time to RTW, there was a cost of approximately 80 euros (USD\$106) using the participatory RTW program.³³⁴

To be most effective, an RTW program includes a task or job analysis and identification of alternative work assignments, with participation of medical providers, safety professionals, injured employees, and supervisors and an individual trained in ergonomics to facilitate the job placement process.²³ In this study of the Johns Hopkins Facilitated Early Return to Work Program in Baltimore, MD, the number of lost workday cases decreased from 20 per 1000 to 10 per 1000 employees in the same periods.

Evidence Synthesis and Rationale

There is conflicting evidence regarding the impact of communication and coordination between all stakeholders on RTW. In the studies that controlled for risk of delayed recovery,^{19,2,277,289,327} communication and coordination of services between all providers improve RTW outcomes and lead to cost savings. In the presence of an estimated risk of delayed RTW, when goals are not being achieved as expected, communication and coordination of services are indicated. Communication between the therapy provider, worker, and work supervisors identifies barriers to RTW, the availability of graded or transitional work, or the need for workplace modifications. Regarding workers with an estimated low risk for delayed RTW, multidisciplinary case management meetings are not beneficial in promoting RTW. A workplace visit with stroke survivors led to an improved rate of RTW in this population.

Recommendation

B Physical therapists should communicate and coordinate services with the employer, the employee, case managers, and health care providers in the presence of an estimated high risk for delayed RTW.

GRADED, MODIFIED, OR TRANSITIONAL WORK AS PART OF THE PLAN OF CARE

van Vilsteren et al³²⁷ performed a Cochrane review and found moderate-quality evidence that workplace interventions resulted in a reduction of work absence in workers with musculoskeletal disorders and of time to first RTW (HR = 1.55; 95% CI: 1.20, 2.01). High-quality evidence was found regarding the role of workplace adaptations, changes in work design/organization, equipment, or work environment changes in cumulative work absence, with a mean difference of 33.33 fewer days (95% CI: -49.54, -17.12). There was no evidence that workplace interventions impacted time to RTW in workers with mental health problems or cancer.327 Ntsiea et al242 found that workplace intervention for individuals employed prior to experiencing a stroke resulted in a 60% RTW rate, which was 3 times higher than a usual-care group at 6-month follow-up. Intervention was tailored according to functional ability and workplace challenges for individuals between 18 and 60 years of age and fewer than 8 weeks since the onset of stroke.242 Those who received workplace intervention had better functional mobility, activities of daily living scores, and higher quality-of-life scores compared to those in the usual-care group.242

Roels et al²⁶⁶ performed a systematic review to identify interventions enhancing employment in individuals following spinal cord injury. There was significant variability of rehabilitation settings, duration of time since injury, and types of interventions. Only 1 high-quality RCT looked at supported employment: the results confirmed that a vocational intervention improved employment rate for people with spinal cord injury at 1- and 2-year follow-ups.²⁶⁶ Even considering a number of cases of extended work absence, the results after 1 year found that the employment rate was 26% for competitive work (defined as a paying job earning at least minimum wage), compared to 10.5% in the treatment-as-usual interventional site control group and 2.3% in the treatment-as-usual observational control group.²⁶⁶

van Duijn and Burdorf³²⁴ found that individuals who engaged in modified work as part of their rehabilitation during their first episode of sick leave were less likely to have a recurrence of musculoskeletal sick leave compared to those returning directly to full duty (univariate association OR = 0.37; 95% CI: 0.18, 0.75; multivariate model OR = 0.35; 95% CI: 0.16, 0.78). Bethge²⁶ explored the long-term effects of graded RTW following a rehabilitation program for patients at the end of an orthopaedic, cardiac, oncologic, or psychosomatic rehabilitation program. The probability of disability pension was decreased by about 40% in the gradual RTW group (5.4% versus 8.6%; HR = 0.62; 95% CI: 0.49, 0.80), and accumulated time loss was reduced by 52 days (95% CI: 40, 64). One RCT found limited support (P = .10) for reducing work hours to part-time (and workload in some cases), with earlier sustained RTW (of 4 weeks) in the intervention group.³³⁶ One cohort study in the review by Williams et al³⁴⁸ found that adaptation of work hours and job tasks was effective for RTW after 200 days of sick leave, with an HRs of 1.41 and 1.78, respectively (95% CIs: 1.12 to 1.76 and 1.42 to 2.23, respectively).

A systematic review with 1 RCT and 1 consecutive Ш cohort study by Khan et al¹⁸¹ found inconclusive evidence to support vocational rehabilitation as an intervention to improve job retention or RTW for individuals with multiple sclerosis, noting methodological limitations of studies and a need for clinicians to be aware of timing of interventions and the importance of identifying/managing barriers to work. van Duijn et al³²⁵ found duration of sick leave to be influenced by chronicity and disability but not by modified work. van Duijn et al³²⁵ identified conditions that may impact modified work feasibility: workers were less likely to return to modified jobs that required frequent lifting (OR = 0.16; 95% CI: 0.07, 0.40) or if they had low support from coworkers (OR = 0.29; 95% CI: 0.12, 0.69), but were more likely to return to modified duty for jobs with prolonged standing (OR = 5.21; 95% CI: 2.13, 12.75).

Gaps in Knowledge

Although research in this area shows consistent benefits of graded or modified work, there is a gap in research on the interplay of diagnostic groupings, job demands, and timing of intervention delivery.

Evidence Synthesis and Rationale

Research in this area spanned a number of conditions; however, there was moderate to strong evidence in favor of graded/modified work strategies reducing the duration of leave compared to usual care,327,336,348 along with improved worker coping over subsequent episodes of care.^{242,266,325} Individuals with musculoskeletal problems, those experiencing their first episode of work absence, those who have been out of work for 12 to 16 weeks, or those attempting to go back to work following cardiac conditions, stroke, or spinal cord injury may benefit most from this category of interventions.^{242,266} There is mixed or no evidence of the benefits of modified work for individuals with multiple sclerosis, traumatic upper extremity injuries, and oncologic or mental health problems.156,181,327 van Duijn et al's³²⁵ results questioned whether jobs with frequent/prolonged demands may be less amenable to modified or graduated work, and whether delivery timing contributes to limited success in individuals with chronic progressive conditions. Additional information on the use of graded/ modified work as part of a multicomponent intervention is discussed later.

The practical application of graded/modified work is consistent with physical/social benefits of work engagement and minimizing future disability. There are a number of potential barriers to implementation of graded or transitional RTW, which may include acute tissue healing, workplace familiarity and training of medical stakeholders to develop transitional work recommendations, and workplace or systems barriers. Barriers to transitional or modified work may extend beyond physical contraindications, so the term is used broadly-examples include jobs with frequent material handling that may not be amenable to modification and work/workplace limitations to implementing an intervention.325 Physical therapist professional development, consultation with physical therapists proficient in RTW skills, and communication with stakeholders are viable options for enhancing clinical care. Conflicting evidence regarding recurrence is the only construct that might be considered related to harm, although the literature only identified recurrence of sick leave (which may be impacted by multiple factors), not reinjury. This is an important point because provider fear of worker reinjury could lead to medicalization (and iatrogenic disability), which may negatively impact clinician exploration of this intervention and reduce clinical effectiveness of care. Strategies such as designation of key contacts, shared job information, and communication among stakeholders may help reduce the impact of barriers and foster team competence/confidence and promote clear recommendations that promote transitional work programs. This section supports the premise that interventions can respect healing, while optimizing tissue remodeling and function.

As noted earlier in this review, a number of employers are integrating modified RTW into their policies and processes based on research, and expect health providers to partner with them in collaborative RTW planning. Because graded RTW is often combined with other strategies, cost information is presented later in this review. If transitional or modified duty barriers limit this intervention, progressive home and work simulation activities should be included in care until the barriers are addressed as part of stakeholder meetings.

Recommendation

B Physical therapists should provide consultation and recommendations to patients, employers, and the health care team for graded, modified, or transitional duties that promote work reintegration, while taking contraindications and barriers into consideration.

ERGONOMICS/PARTICIPATORY ERGONOMICS

Ergonomics is a broad term in occupational health, with a range of definitions and applications that address the efficiency and safety of work. This section considers studies focusing on ergonomic interventions impacting stay at work/

RTW (secondary/tertiary prevention). The term *participatory ergonomics* used in this section considers the common definition applied at the individual worker/clinician level: actively involving workers in developing and implementing workplace changes that aim to reduce risks and improve productivity.^{172,230} Ergonomic interventions will also be discussed as a component of multimodal interventions later in this section.

Anema et al¹³ found that worksite assessment and ergonomic work adjustment interventions had a beneficial effect on RTW in an RCT involving individuals out of work for 2 to 6 weeks due to back pain. The authors found that workplace modifications/adaptation of job tasks reduced the time needed to RTW by 27 days (*P* = .002) compared to usual care, with an HR of 1.7 (95% CI: 1.2, 2.3) for RTW.¹³ The authors considered both the changes to physical demands and the process of collaborative assessment as mediators of positive outcomes.

Franche et al¹⁰⁰ completed a systematic review (4 Π high-quality RCTs, 3 high-quality prospective cohorts, 3 high-quality non-RCT or pre-post design studies) to synthesize evidence on effectiveness of workplace-based RTW interventions and strategies that assist workers with musculoskeletal and other pain-related conditions to RTW after a period of work absence. Interventions included early contact with the worker, ergonomic site visit, supervisor training, and work accommodation. There was strong evidence that work disability duration is significantly reduced with work accommodation offers, and moderate evidence that it is reduced by interventions that include early contact with the worker by the workplace and ergonomic worksite visits. There was limited or insufficient evidence of sustainability of effects. Steenstra et al²⁹² found that work assessment and modification based on participatory ergonomics resulted in RTW 30 days earlier than usual care (95% CI: 3.1, 51.3). Arnetz et al¹⁵ found that workplace ergonomics assessment and interventions reduced sickness absence compared to the reference group with case management, which had an OR of 1.9 at 6 months (95% CI: 1.0, 3.6) and an OR of 2.5 at 12 months (95% CI: 1.2, 5.1). Ergonomic improvements often included multiple interventions such as changes in work organization, work methods or task changes, tool changes, or vocational training. Franche et al100 found moderate evidence that costs were decreased with early workplace/worker/health provider contact, ergonomic site visit, and work accommodation, although there was limited evidence of sustainability over 1 year. A cost-benefit ratio of 6.8 was reported (in addition to a shortened disability duration) by Arnetz et al,¹⁵ with direct savings of USD\$1195 per case in the intervention group (this is a conservative calculation, as indirect cost savings tend to be greater than direct costs).

Steenstra et al²⁹² reported that the workplace intervention group had slightly higher direct costs than the reference group.

Verhagen et al³³⁰ performed a Cochrane review on Ш a range of conservative interventions for work-related complaints of the upper extremities, reporting the results of 2 studies relevant to the impact of ergonomic interventions that showed decreased sick leave (RR = 0.48; 95% CI: 0.32, 0.76); however, ergonomic interventions were not more beneficial compared to other interventions. Interventions largely included adjustments to office furniture, keyboards, and computer mice. Martimo et al²¹⁴ reported increased on-the-job productivity at 8 and 12 weeks when ergonomic improvements were made for injured workers with upper extremity disorders. Following ergonomic assessment, technical and administrative interventions included changes to tool/instrument use, education and self-care, work task adaptation, and new tools/equipment. While productivity losses decreased for both groups at 8 weeks, there were no significant differences between groups. At 12 weeks, both the proportion and magnitude of productivity loss were lower/more improved in the intervention group (P<.001).²¹⁴

Gaps in Knowledge

Client needs and employer willingness to adapt workstations vary from case to case. Additional research into intervention clusters or patterns, and the impact of varying levels of worker-workplace interaction, may be helpful in determining best practices for work adaptation for individuals dealing with a work-limiting injury or illness.

Evidence Synthesis and Rationale

The majority of studies demonstrated improved RTW with ergonomic interventions, with a moderate to strong effect when compared to usual care.^{13,15,100,292} Most programs involved a structured ergonomics element, although others noted informal, case-specific interventions for work-worker matching using modified work or other strategies to reduce stress/force/risk, consistent with secondary and tertiary prevention (which resulted in some vagueness in the recommendation). Higher levels of worker/stakeholder involvement may improve RTW outcomes.²¹⁴ The effect of ergonomics compared to other interventions or supplementing exercise is not clear. The use of ergonomics as a sole intervention aimed at minimizing time away from work was addressed in a limited number of studies; the largest application may be related to promoting "stay at work" (preventing or minimizing time out of work). Ergonomic interventions may not show an impact for 8 to 12 weeks.²¹⁴ Ergonomics principles (matching the worker and work) are consistent with the ADA and the Americans With Disabilities Act Amendments Act (fostering work participation with/without accommodations).319

While not all physical therapists may be comfortable performing ergonomic assessments, developing recommendations, or providing specialty adaptive equipment, ergonomics services are commonly available in many local settings and across provider networks or disciplines (such as ergonomist, engineering, etc). Beyond professional degree training, a growing number of physical therapists have advanced ergonomics training, certifications, or academic degrees. Physical therapists may also draw on internal practice referrals or clinical peer consultation services, depending on their setting and professional network. Practical and logistical considerations of video, photo, or workplace observations have been briefly discussed in the literature noted above, and employers may be willing to share information to minimize clinician time out of the clinic. Logistics for scheduling workplace visits often involves coordinated availability of both clinicians and stakeholders, which improves as processes are established and relationships are developed. The literature did not directly address payment, but work integration/reintegration is a common finding on fee schedules for individuals with work-limiting injury or illness. In some cases, employers or case managers can request performance of and payment for a workplace ergonomics/RTW assessment to help facilitate RTW. No harm was associated with ergonomic interventions. There were some conflicting cost/cost-benefit outcomes included in this group of articles, although costs of providing ergonomics were largely positive. Ergonomic interventions were found to be slightly more expensive than usual care/ other intervention in the studies noting higher direct costs of the intervention. There was variability of direct/indirect costs studied in this section; later sections of this review will look at case/longer-term costs related to ergonomics as part of a multicomponent intervention.

Recommendation

B Physical therapists should offer ergonomic consultation and recommendations to stakeholders and workers when work demands exceed the worker's ability, in an effort to temporarily assist workers in job performance during rehabilitation or to permanently accommodate workers.

PSYCHOLOGICALLY INFORMED PRACTICE

Psychologically informed physical therapy treatment addresses both physical and psychosocial factors by integrating behaviorally based techniques into conventional physical therapy. This intervention is focused on influencing a patient's pain perception, behaviors, attitudes and beliefs, and his or her response to a painful experience. Examples of this treatment include graded activity, graded exposure, motivational interviewing, coaching, and education regarding pain neuroscience, activity, and body mechanics. This approach can be incorporated into work rehabilitation programs. Improved RTW Following Psychologically Informed Intervention Gross et al¹³¹ reported that workers with musculoskeletal disorders who received motivational interviewing added to a rehabilitation program were more likely to collect temporary disability benefits during the follow-up year (mean, 8.2 versus 0.2 days; P<.001) and receive job search allowance (mean, 3.1 versus 1.0 days; P = .01), but were less likely to experience any recurrence (4.5% versus 9.1%, P = .04) and to experience recurrence of partial temporary disability benefits (2.9% versus 7.7%, P<.05), compared with those who had the same intervention without motivational interviewing.

Hara et al¹³⁸ investigated the impact of the use of a cognitive behavioral-based follow-up phone call on RTW outcomes. Workers received at least monthly telephone follow-up after completion of an occupational rehabilitation program and were compared to a group that received no phone follow-up. The telephone follow-up was delivered over 6 months. Acceptance and commitment therapy, a type of CBT, was used in the booster phone follow-up. One year after discharge, the intervention group had 87% increased odds (OR = 1.87; 95% CI: 1.06, 3.31) of (re)entry to competitive work 1 day or more per week compared with the controls, with similar positive results in the sensitivity analysis of participation half-time (2.5 days or more per week). The cost of boosted follow-up was 390.5 euros (USD\$461) per participant.

Heathcote et al¹⁴² performed a systematic review and meta-analysis of resilience training programs compared with rehabilitation providing standard care for out-of-work patients with physical injuries. The authors defined resilience as a positive adaptation or adjustment in the face of adversity that is related to self-efficacy. They reported that resilience rehabilitation programs significantly increased the likelihood of ever returning to work (OR = 2.09; 95% CI: 0.99, 4.44), decreased the number of days taken to RTW (mean difference, -7.80; 95% CI: -13.16, -2.45), and increased total self-efficacy scores (mean difference, 5.19; 95% CI: 3.12, 7.26).

Kool et al¹⁸⁷ reported improved RTW outcomes for workers with nonacute LBP who received function-centered treatment emphasizing improved self-efficacy versus pain-centered treatment. At the 3-month follow-up, RTW was 47% in the function-centered group and 27% in the pain-centered group (P =.037). In a follow-up study, Kool et al¹⁸⁶ reported that function-centered treatment significantly increased the average number of workdays during the follow-up year. The benefit was 40 days (increase in average) and the effect size was 0.35. Linton et al²⁰⁰ compared 2 interventions to prevent chronic disability with a control group who received minimal intervention (examination, reassurance, and activity advice). Intervention groups received minimal intervention plus CBT or CBT plus physical therapy. At follow-up, the control group had the highest percentage of individuals on sick leave (9%-14%), the CBT group fell in the middle (6%-8%), and the CBT plus physical therapy group had the lowest percentage on sick leave (2%-5%).

Godges et al¹¹³ investigated whether education and counseling on pain management, physical activity, and exercise could significantly decrease the number of days off work for workers with LBP (compared with conventional care). Patients who scored 50 points or higher on the FABQ were randomly assigned to the education or control group. The median number of days to RTW was 19 and 35 days for the education and comparison groups, respectively. All those in the education group returned to work within 90 days, versus 83.3% in the comparison group (P = .27).

Olsson et al²⁴⁹ reported that the Redesigning Daily Occupations Program improved the participant's work ability at 1-year follow-up (WAI single item, *P* = .003). This program focused on changing women's perceptions regarding their work ability.

Park et al²⁵⁵ compared motivational interviewing added to functional restoration versus functional restoration alone for injured workers with a work-related musculoskeletal disorder. Return to work at the time of discharge was 12.1% higher for the intervention group (21.6% versus 9.5%, P = .03).

Wisenthal et al³⁴⁹ reported improvement in depressed patients' perceptions regarding RTW readiness following a cognitive work-hardening program performed by occupational therapists. The program included identification of work barriers, pacing techniques, targeted coping and behavioral skill development, and customized work simulation based on individual need. The therapists used education, role playing, coaching, and goal-setting techniques during the intervention. Scores on the WAI, Multidimensional Assessment of Fatigue, and Beck Depression Inventory-II improved significantly from pretest to posttest (*P*<.05).

Nicholas et al²³⁷ reported benefit of a multimodal intervention program that targeted workers identified as having high risk for delayed recovery based on psychosocial risk factors (using a cut-point score greater than 50 on the short version of the Örebro Musculoskeletal Pain Screening Questionnaire) within 1 to 3

weeks following injury. The intervention included several stakeholders (including an RTW coordinator, psychologist, physical therapist, and insurance case manager) who focused on the worker's perceived barriers to RTW. The physical therapists used an activity-based approach to treatment. Lost days of work for this program were compared with results for workers receiving usual care (risk factors were addressed if there was a poor response to the initial care after 6 to 8 weeks). Workers were followed for 2 years. The mean number of lost workdays for the control group was 66.5 ± 116.2 , versus 20 ± 30 days (median, 10.1 days) for the intervention group.

Conflicting Results Following Psychologically Informed Intervention

Palmer et al²⁵² performed a systematic review to evaluate the effectiveness of RTW interventions. Among the interventions in the 42 included studies, 37 promoted behavioral change, with interventions often applied in combination with exercises. The psychological interventions included CBT or coping and relaxation, or were vocationally focused on overcoming psychosocial barriers to working, or on attitudes toward and perceptions of work. The authors reported that most of the behavioral interventions were effective. There was no clear benefit of one behavioral intervention over another, although studies that involved setting graded tasks were slightly more positive (the median RR for RTW was 1.21 overall, and the RR for avoiding musculoskeletal disorder-related job loss was 1.25; the median reduction in sickness absence was 1.11 overall).

Staal et al²⁸⁸ developed a graded exercise program (physical exercise based on operant-conditioning principles) for workers with LBP and compared the treatment to usual care. The median number of days of absence from work over 6 months of follow-up was 58 days in the graded activity group and 87 days in the usual-care group. The intervention had no statistically significant effect on functional status and pain when compared with usual care. In a level II secondary analysis, Staal et al²⁸⁷ reported that workers who perceive their disability to be moderate, and workers with moderate scores for fear-avoidance beliefs, have a better chance of a successful treatment result (ie, RTW) than workers with higher scores.

Doda et al⁸⁴ evaluated the prevention of musculoskeletal pain and discomfort between ergonomic interventions tailored to the employee's readiness for change (based on the stage-of-change model) and standard ergonomic interventions. They reported lowered risk of musculoskeletal symptoms with the tailored interventions for workers with LBP, but not other musculoskeletal complaints. Verhagen et al³³⁰ performed a Cochrane review to assess the effects of nonsurgical interventions for work-related complaints of the arm, neck, and shoulder and concluded that behavioral interventions had inconsistent effects on pain and disability, with some subgroups showing benefit and others showing no significant improvement when compared with no treatment, minor intervention controls, or other behavioral interventions.

Studies Refuting the Benefits of Psychologically Informed Intervention

Anema et al¹³ reported a negative effect during follow-up for the group that received graded activity with an operant-conditioning behavioral approach (HR = 0.4; 95% CI: 0.3, 0.6) compared with the group that received workplace intervention.

Meyer et al²²¹ reported no statistically significant improvement in RTW when a progressive exercise treatment by a rheumatologist was compared to an interdisciplinary work rehabilitation program (*P*>.46). The work rehabilitation program included an operant behavioral therapy approach to improve self-efficacy.

Heinrich et al¹⁴⁵ compared the effectiveness of physical training alone, physical training with a cognitive behavioral component and workplace-specific exercises, and usual care. Pain severity and functional status similarly improved in both intervention groups. At 12-month follow-up, there was no difference in claim duration between physical training and usual care (HR = 0.7; 95% CI: 0.4, 1.1) or the more comprehensive treatment approach and usual care (HR = 0.9; 95% CI: 0.6, 1.4).

Marchand et al²¹⁰ compared work-focused and control interventions. They also evaluated the influence of fear-avoidance beliefs on pain, disability, and RTW at 12 months. The physical therapist focused on reducing fear avoidance, advised patients on activities, and encouraged exercise. The changes in FABQ scores were not significantly different between the groups. It should be noted that the control interventions included education and cognitive behavioral interventions.

Two studies by Steenstra et al^{291,292} evaluated the addition of graded activity as part of a multistage RTW program for workers with LBP. They reported that graded activity did not significantly improve pain or functional status. In addition, they concluded that the clinical intervention of graded activity was associated with higher costs.

Gaps in Knowledge

There are gaps in our current knowledge in regard to how best to package and deliver psychologically informed treatment in

RESTRICTED WORK PARTICIPATION: CLINICAL PRACTICE GUIDELINES

work rehabilitation, in addition to identifying the subgroup of patients most likely to benefit from this intervention.

Evidence Synthesis and Rationale

The majority of investigations reported benefit following psychologically informed treatment. Some of the interventions that resulted in RTW included coaching on performance of activities that patients reported as problematic, individualized goal setting, motivational interviewing, workplace visits, practical sessions in ergonomics, instruction in relaxation and coping techniques, patient education regarding activity pacing and goal setting, and problem solving.113,131,237,255,349 A common element in these studies was that the intervention was directed to the identified barriers to RTW. For example, Godges et al¹¹³ demonstrated the benefit of education and counseling on pain management, physical activity, and exercise in patients with an elevated FABQ score (score greater than 27.5). Some studies combined several treatment elements (such as education, targeted coping and behavioral skill development, and progressive work simulation) into the intervention.^{142,237,249,347,349} Staal et al²⁸⁷ reported positive outcomes when treatment was directed to patients with moderate (versus higher) scores for perceived disability. The study by Nicholas et al²³⁷ demonstrated a long-term positive outcome when workers with high psychosocial risk factors were targeted in treatment. This suggests that there is a subgroup of people for whom psychologically informed treatment should be targeted. Communication with stakeholders regarding referral to other clinicians, such as a psychologist, is advised in cases where progress is slow or absent despite the clinician's best efforts to manage psychosocial factors.

Recommendation

B Physical therapists should incorporate psychologically informed practice, such as individual goal setting, motivational interviewing, education regarding activity pacing, problem solving, relaxation, and coping techniques, into the plan of care when psychosocial barriers are identified during the episode of care.

EDUCATION

The literature investigated the impact of sharing information with the worker or supervisors, using a verbal or written format, on the ability to work. Topics generally included information related to pain, return to activity, ergonomics advice, exercise, and symptom management.

Education about LBP, pain pathways, fear-avoidance beliefs and coping, training sessions in the workplace, and instruction in a home-based exercise program based on a booklet in a population with LBP lasting 3 months was no better than usual care.⁶⁰ Twenty-four percent in the intervention group and 21% in the control group had 1 or more recurrences of LBP with sick leave. Mean duration of sick leave due to LBP episodes was comparable between groups (25 ± 50 days in the control group compared to 32 ± 65 days in the intervention group, P = .940).

Patients with subacute LBP RTW sooner if they are referred to a clinic offering information regarding somatic findings, explanation of radiographic findings, and the importance to engage in physical activity as normally as possible.¹³⁴ The physical therapist instructed patients in training and stretching, how to manage back pain, and how to resume normal activities in a 1- to 1.5-hour session. The education intervention group had fewer days of sickness compensation (mean, 125.7 days per person) compared to the control group (169.6 days). The effect occurred during the first year after intervention. There were no significant long-term effects found in a follow-up study.²²⁶

Provision of an ergonomic training brochure to provide basic information on workstation evaluation for computer workers was compared with a control group.⁹³ Intensity, duration, and frequency of work-related upper extremity musculoskeletal disorders decreased significantly in the intervention group compared with the control group. There was no improvement of workdays lost between groups (P = .05).

Mailing an educational pamphlet to recently back-injured workers did not reduce subsequent work loss, speed recovery, or reduce health care visits.¹⁴¹ The pamphlet contained information to encourage selfcare and quick return to activities. A follow-up phone interview was made at 3 and 6 months post injury. At 3 months, 7.9% of those who received a pamphlet were not working, compared to 7.7% of those not receiving the pamphlet (P = 1.00). At 6 months, 6.5% of persons who received a pamphlet were not working, compared to 5.9% of those not receiving the pamphlet (P = .84).

Distribution of written information and 2 to 3 group training sessions for supervisors in the use of a participatory approach for dealing with employees' work functioning problems due to health concerns resulted in no difference in DAFW and perceived social norms.¹⁷⁹

Gaps in Knowledge

A therapeutic alliance is formed largely via the ability of the clinician to provide information that engages the worker in the RTW plan. More studies are needed to determine the effect of education on the rate of RTW. Studies are also needed to determine the value of education regarding personal health, such as sleep hygiene, nutrition, and the social determinants of health, which may impact RTW.

Evidence Synthesis and Rationale

There is moderate evidence that providing information to the worker on an individual basis regarding physical findings, the rationale for activity, and ergonomics training improves the level of work participation.¹³⁴ There is strong evidence that education exclusively by way of written material, training of supervisors, or group training of workers is not beneficial.^{93,141,179}

Recommendations

F Physical therapists may provide education regarding the worker's physical findings, the benefits of activity, and strategies to return to activity to improve work ability and limit time away from work.

B Physical therapists should not rely solely on written material or group education to improve work ability and limit time away from work.

PROGRESSIVE/GRADED EXERCISE

Schaafsma et al's274 Cochrane review of RCTs/cluster RCTs looked at the impact of light or intensive physical conditioning (including structured and graded exercise to increase physical, psychological, and emotional preparedness) on reducing time lost and promoting RTW in individuals with LBP. Physical conditioning focused on training to meet functional job demands and was composed of graded strengthening, endurance, cardiopulmonary function, and motor control and flexibility activities (which may have included work-related exercises). Fewer than 5 sessions (5 to 10 hours' total duration) were considered low intensity, while high intensity was defined as more than 5 sessions or full-time delivery for more than 2 weeks.274 (There was heterogeneity of high-intensity programs, where it was not uncommon to find 3 to 12 weeks of delivery with approximately 10 to 30 hours per week, but there were a number of studies with intervention durations of approximately 2 to 5 hours per week.) Schaafsma et al²⁷⁴ found low-quality evidence of little or no impact of physical conditioning on sickness absence duration compared with care as usual for workers with acute (less than 6 weeks) injuries, regardless of the level of exercise. There was low-quality evidence that light physical conditioning reduced sickness absence duration, and conflicting evidence supporting intense physical conditioning for workers with subacute (6-12 weeks) LBP. There was moderate-quality evidence that intense physical conditioning reduced sickness absence duration for workers with subacute LBP at 2 years, and that intense physical conditioning reduced absence duration in workers with chronic LBP (defined as more than 12 weeks) at 12 to 24 months compared to usual care. Another study9 found tailored physical activity to be more effective than a reference group at 12 weeks, but there was not a significant difference compared to a chronic pain self-management program at 12 weeks or 11 months.9,10

Sundstrup et al³⁰⁰ studied a workplace-based, high-intensity progressive upper extremity strength training program compared to job-specific ergonomic analysis/training. Strength training prevented deterioration of work ability for individuals with chronic problems who were exposed to forceful and repetitive job tasks, with improved work ability (medium effect size: Cohen d = 0.52).

Gaps in Knowledge

Building clinical research capacity for exploring practical progressive exercise interventions may help yield more specific exercise interventions and results by expanding sample sizes, reducing variability, and studying subgroups to improve data for an updated Cochrane review. Exploring graded exercise or activities based on occupational groupings may also provide insight into optimal content and dosage. Stratification of light and intense exercise levels within several studies may provide some insight to key parameters of service provision for therapists to consider in their use of progressive exercise.

Evidence Synthesis and Rationale

There are conflicting findings regarding the benefits of graded exercise/conditioning on work-related outcomes compared to usual care, with little support for the role of graded exercise as a sole intervention in the acute stages of care (less than 6 weeks).²⁷⁴ High levels of intervention variability make aggregating the results of different studies difficult and limit generation of specific recommendations about intervention content. Intense graded activity based on client presentation and overload principles, work demands, and worksite integration shows a small effect on RTW and duration outcomes,^{9,10,264,289} with inconsistent findings on benefits at 6-, 12-, and 24-month follow-ups.^{10,264} Light exercise as an isolated intervention does not appear to be effective in positively impacting RTW. This evidence focuses on exercise as an RTW intervention at the activities and participation level; however, the reader should also consider body function and structure CPGs for additional guidance that may support different patterns of exercise during acute care, etc. Therapeutic exercise is one of the most frequently billed services in physical therapy; while no harms were identified in studies, understanding which exercises are appropriate and cost-effective could make a significant impact on the efficacy and cost benefits of future service delivery. Research in this area looked at graded exercise or activity intervention comparisons to usual care; multimodal care, including graded exercise and activity, is discussed in the next section.

Recommendations

Physical therapists may prescribe intense graded exercise, including work-oriented functional activities and strengthening, cardiopulmonary, endurance, and motor control exercises, for workers who have not returned to work 6 weeks post injury, as part of a rehabilitation plan focused on specific RTW goals.

B Physical therapy providers should not use light exercise as an isolated intervention to address RTW goals, except when there is an explicit reason documented, such as psychosocial or psychological involvement, catastrophic injury, and/or condition-specific or postsurgical guidelines.

CARE INVOLVING MULTIPLE COMPONENTS

The design of programs described in the literature with RTW measures as the primary outcome varies widely in content and type of provider. Combinations of various approaches and components of the treatment are described in the studies. For clarity in this section, programs with multiple components have been divided into 3 broad categories. Exercise plus behavioral interventions are clinic based and include a combination of education and general or nonspecific exercise such as strengthening, stretching, or conditioning, and a psychosocial or behavioral component. Work-focused interventions are clinic based and target achieving goals related to RTW, such as the inclusion of graded work-specific activities (ie, lift, push, carry, squat, etc), and developing an RTW plan, which may include contact with the workplace. The third category, addition of jobsite interventions, includes active involvement of the worker, the employer, and rehabilitation professionals in the workplace. Examples of jobsite interventions include job coaching, ergonomic assessment and modifications, or planning for transitional work with the employee and supervisor. Jobsite interventions may be combined with a behavioral approach, with musculoskeletal interventions, or with a work-focused intervention. The programs may include combinations of professionals such as medical providers, physical therapists, occupational therapists, social workers, psychologists, providers of behavior-based care, case managers, vocational consultants, and social workers.

For each intervention (exercise plus behavioral approach, work focused, and jobsite), the studies are divided into the following groups, based on the results related to improving RTW outcomes: those that support the intervention, studies that provide conflicting evidence (some, but not all, outcome measures support the intervention), studies that show no difference, and studies that refute the intervention (outcomes are worse with the intervention).

Exercise Plus a Behavioral Approach Studies Supporting Exercise Plus a Behavioral Approach

Extensive multidisciplinary treatment was shown to have better RTW outcomes for a population classified as having a poor prognosis.¹³⁵ A statistically significant difference was found in favor of extensive multidisciplinary treatment over ordinary treatments (55% and 36% RTW rate, respectively; P<.05). Extensive multidisciplinary treatment for patients with good prognosis did not result in higher RTW rate. This RCT compared groups assigned to ordinary care, a "light multidisciplinary program" of 1 hour of education and 3 to 12 visits for exercise, and an "extensive multidisciplinary program" that consisted of 4 weeks of 7-hour sessions, 5 days per week, including cognitive behavioral modification, education, and exercise interventions. The extensive multidisciplinary program encouraged patients to focus on their functioning and not to focus on their pain. Good, medium, and poor prognoses were determined by physical therapists scoring the ability to relax and spinal mobility, number of tender points, the sock test, and a lifting test.

Problem-solving therapy in addition to behavioral graded activity resulted in fewer days of sick leave (50%) during the second half-year after the intervention, compared to patients not receiving additional problem-solving therapy. Graded activity with problem-solving therapy resulted in 85% returning to full employment, compared to 63% of workers participating in behavioral graded activity and group lectures, in a population of workers on leave due to LBP for 6 to 20 weeks.³²²

Workers with neck, low back, or lower extremity disorders lasting greater than 3 months^{140,218,260} to 3 years¹⁰⁶ participated in programs involving exercise, a behavioral component, and education. The studies demonstrated a 90% rate of RTW and work-retention rates of 55% to 91% when compared to work status at initiation of the program.

Studies Showing Conflicting Evidence for Exercise Plus a Behavioral Approach

A brief exercise plus behavioral intervention approach, involving 1 consultation with a physician and 2 physical therapist visits, based on a noninjury model for LBP was compared to a program using the Interdisciplinary Structured Interview and Visual Educational Tool in a population of workers on a mean sick leave of 147 ± 60.1 days due to musculoskeletal pain.³⁷ There were no significant differences in the level of RTW between the groups at 12 months or 24 months, but patients in the Interdisciplinary Structured Interview and Visual Educational Tool group returned to work faster than patients in the brief intervention group.

Compared to behavior-oriented physical therapy alone, women with 1 to 6 months of nonspecific neck or back pain, participating in combined physical therapy (exercise) and CBT provided by a psychologist,

returned to work faster compared to the control group (HR = 1.9; 95% CI: 1.1, 3.5).¹⁶⁸ Outcomes for men were not significantly different from treatment as usual.

Cognitive behavioral treatment with routine musculoskeletal care involving diagnostic tests and physical therapy, initiated between 4 and 8 weeks after the onset of temporary disability, led to a 20% reduction in days of temporary work disability compared to routine rheumatologic (musculoskeletal) care. Relapse episodes were shorter in the intervention groups.¹⁹⁷ However, no significant difference was noted in the rate of RTW between groups. Direct and indirect costs were significantly lower in the intervention group, saving \$1796 per patient.

A stepped-wedge study with gradual introduction of an intervention, including a 12-week program of ergonomics, physical training, and work tasks with an integrated cognitive behavioral approach, by physical and occupational therapists showed a significant reduction in measures of fear-avoidance beliefs, but no significant effects were found for sick leave duration due to LBP or work ability after the intervention.²⁶²

No significant differences in health outcomes (quality-adjusted life-years) or costs were found by the addition of a cognitive behavioral program to 3 weeks of daily exercise, massage, electromodalities, and education in a population with LBP lasting 6 months or more.²⁸⁰ Patients in the intervention group were absent from work an average of 5.4 days (95% CI: -1.4, 12.1) fewer than patients receiving usual treatment. Indirect costs were lower for those in the CBT group: 751 euros (USD\$946; 95% CI: 145, 1641).

Studies Showing No Difference With Exercise Plus a Behavioral Approach

There was no difference in time until sustainable RTW or sickness absence days when comparing an outpatient behavioral approach, using acceptance and commitment therapy, to an inpatient program of physical training, acceptance and commitment therapy, and work-related problem solving.³

There was no difference in the rate of RTW in patients with LBP lasting 4 to 12 weeks when comparing usual care with coordinated multidisciplinary care.⁵⁰ Usual care was described as care offered by a single discipline, including passive modalities, exercises, back class, or spinal manipulation. The intervention group participated in a program including aerobic conditioning, strength training, and flexibility exercises and CBT. Workers with chronic widespread pain lasting more than 3 months participated in a multimodal program consisting of aerobic training, CBT, relaxation, and body awareness, or the same program with the addition of group training in body awareness and functional training of the body as a whole (Norwegian Psychomotor Physiotherapy) over the next 1.5 years.¹¹ After 1 year, 65% of the intervention group and 35% of the control group were back at work. The group difference was not statistically significant (P = .09). After 1.5 years, the difference was smaller, as 57% of those in the intervention group and 47% of the controls were working.

Study Refuting Exercise Plus a Behavioral Approach

A comparison was made between usual care and early assessment by a psychotherapist, physical therapist, and occupational therapist in a population of workers sick listed less than 28 days.⁵⁴ The total number of sick leave days was significantly higher in the intervention group.

Addition of Work-Focused Interventions

Studies Supporting Addition of Work-Focused Interventions

Improved rates of RTW were found using func-tion-centered treatment, work simulation, and strength and endurance training compared to pain-centered treatment, back school, passive and active mobilization, stretching, and low-intensity strength training in a population of workers with at least 6 weeks of sick leave in the previous 6 months due to LBP. Results included RTW at 3-month follow-up of 47% in the function-centered treatment group, compared to 27% in the pain-centered treatment group (P = .037).¹⁸⁷ In a follow-up study comparing the 2 groups, the function-centered treatment group showed an increase in the average number of workdays during the follow-up year.¹⁸⁶ Additionally, more patients returned to work from the function-centered treatment group (59.8%), compared with 41.4% of the pain-centered treatment group (OR = 2.11; 95% CI: 1.15, 3.85).

A systematic literature review included moderateto high-quality studies, including 6 studies (594 participants) that concluded work-focused rehabilitation to be more effective at returning people to work (OR = 3.18; 95% CI: 1.41, 7.15; P<.01) than no work-related training (OR = 0.55; 95% CI: 0.24, 1.23; P = .76).¹⁴² Based on the 21 studies included, it was also suggested that effective interventions consider psychosocial factors in addition to medical and occupational factors in the RTW assessment.

Conventional care was compared to a program based on a cognitive behavioral approach with a work-related emphasis on education and work task

simulation. The study included a population having greater than 12 weeks of sick leave in the prior year or expectation of long-term restrictions or health-related unemployment.²⁷ The intervention group was 2.4 times more likely to have a positive work status than the control group at 3 months. At 12 months, the chance of a positive work status was still higher but was not statistically significant.

Conventional case management was compared to coordinated, tailored work-focused rehabilitation in a population of workers absent from work 4 to 12 weeks due to musculoskeletal pain.⁴³ The tailored approach included a social worker for workplace coordination on the team of a physician, psychologist, physical therapist, and chiropractor. Work status outcomes showed that 42% had returned to work at 3-month follow-up (tailored, 45%; case management, 37%). At 6-month follow-up, 69% had returned to work in the tailored approach group, compared to 48% in the case management group. At 12 months, 71% of all participants had returned to work, 78% in the tailored approach group and 62% in the case management group.

Conversations discussing RTW and making an RTW plan were significantly associated with RTW in a logistic multiple regression analysis, compared to those that did not discuss RTW or make an RTW plan with occupational health professionals.³³⁵ Occupational health professional intervention of "discussing and making a RTW action plan" was reported by only 19% of sick-listed workers. Seventy-four percent of workers reported that no RTW plan was made by the insurance company's occupational health physician.

A behavioral approach, acceptance and commitment therapy, alone was compared to a program combining acceptance and commitment therapy with physical exercise, work-related problem solving, and development of a written RTW plan.¹¹² Participants in the more comprehensive program had a median of 85 (IQR, 33-149) sickness absence days at 12-month follow-up, compared to 117 days in the acceptance and commitment therapy-alone group (IQR, 59-189; *P* = .034).

III a systematic review, multidisciplinary biopsychosocial rehabilitation was defined as an intervention that included a physical component in combination with a psychological, social, or occupational component.²¹³ Nine studies were included. The occupational component in 8 studies included a worksite visit or a work rehabilitation plan or both. Low- to very low-quality evidence shows that persons experiencing LBP lasting 6 to 12 weeks and receiving this approach demonstrated better outcomes than if they had received the control interventions. Strength in work simulation lifting and RTW status improved with an interdisciplinary program including work simulation, cardiovascular activity, overall strengthening, and coordination with employers.³³⁹

Studies Showing Conflicting Evidence for Addition of Work-Focused Interventions

A functional restoration program including graded exercise, conditioning, work simulation, and education was compared to active individual therapy (3 exercise sessions each week for 5 weeks and instruction in a home exercise program) in a population of individuals with nonspecific back pain of 3 or more months.²⁶⁴ There was no significant difference between groups for RTW (86.8% versus 85.7%). The functional restoration program group improved in subjective and objective measures of ability to RTW (95.5% compared to 78.1% in the individual therapy group, P<.01).

A systematic review determined that there is low- to moderate-certainty evidence that a combination of psychological counseling, work-directed counseling, and physical conditioning in a population with coronary heart disease increases RTW rate up to 6 months and reduces the time away from work.¹⁴⁴ These programs may have little or no effect on rate of RTW after 6 months in this population.

Studies Showing No Significant Differences With Addition of Work-Focused Interventions

The addition of a meeting between the employer, the worker, and the therapist during participation in a multimodal program based on acceptance and commitment therapy did not change work participation in a population sick listed for 2 to 12 months, compared to the multimodal program alone.²⁸⁵

Ordinary care was compared to coordinated and tailored programs offered by a multidisciplinary group including RTW coordinators, a psychologist, a physical therapist, an ergonomist, a social worker, a dietitian, a psychiatrist, and a physician.²⁶¹ A positive effect with respect to increasing the recovery rate from long-term sickness absence was driven by location and contextual factors rather than by a specific intervention.

A Cochrane review found low-quality evidence due to high risk of bias in 7 of 9 studies that neither supported nor refuted the benefits of any specific work-related intervention for relief of neck pain, and moderate-quality evidence that a multiple-component intervention reduced sickness absence in the intermediate term, which was not sustained over time.² Work-related interventions in-

cluded education regarding mental health, ergonomics, anatomy, musculoskeletal disorders, and the importance of physical activity.

The establishment of an RTW team, introduction of standardized work ability assessment procedures, and a comprehensive RTW training course for all team members did not facilitate RTW more than ordinary sickness management in a population sick listed up to 8 weeks.²²⁸

Usual care, compared to an outpatient training program including graded activity training, education to eliminate inappropriate pain behavior, cognitive techniques to set goals and improve coping strategies, and preparation to RTW, showed no significant difference compared to the intervention group (P = .840).²²⁰ The percentage of RTW over time was significant for both groups (P<.001). The multidisciplinary treatment was significantly more expensive than usual care. However, a higher reduction in productivity costs led to insignificant total cost differences after 12 months.

Study Refuting Addition of Work-Focused Interventions

After 5 years of follow-up, no differences were found in work status when comparing groups participating in standard examination and treatment to a group that included meeting with a case manager, review of an RTW plan by a multidisciplinary medical team, and arranging a meeting with a workplace representative.²⁵⁸ Participants in the standard examination and treatment groups had spent 1.1 weeks less on permanent support, 4.2 weeks less on temporary support, 5.5 weeks less on sickness absence, and 10.8 weeks more in work compared to participants in the multidisciplinary intervention.

Jobsite Intervention

Studies Supporting the Addition of Jobsite Intervention

A systematic review of the effectiveness and cost-effectiveness of interventions involving consultation and consensus between the employee, the workplace, and occupational health professionals and subsequent work modifications found them to be more effective at returning to work people on sick leave with back pain for more than 2 weeks than interventions that do not involve such elements.⁵⁸

Multidisciplinary biopsychosocial rehabilitation with a comprehensive occupational or workplace intervention shows moderate evidence of a positive effect regarding RTW, sick leave duration, and subjective disability, based on 2 relevant trials included in a systematic review of RCTs and nonrandomized controlled clinical trials on multidisciplinary rehabilitation for subacute LBP among working-age adults.¹⁷⁶ Based on 16 studies investigating RTW interventions in populations with chronic pain, there was no conclusive evidence to support any specific RTW intervention for workers with chronic pain; however, programs including workplace interventions such as job coaching, coordination with the employer for transitional work, and job redesign and adaptations were more effective than clinic-based rehabilitation in promoting RTW in a population with chronic pain.³⁴³

A workplace-based rehabilitation program including job coaching was compared to clinic-based rehabilitation programs in a population with work-related rotator cuff disorders greater than 90 days from claim filing or date of injury.⁶⁴ Return to work in the workplace-based program was 71.4%, compared to 37% in clinic-based rehabilitation (P<.01).

In a systematic review,⁷³ multidomain interventions had a strong level of evidence showing a positive effect, with 4 high- and 10 medium-quality studies, on the primary outcome of lost time due to musculoskeletal and pain-related conditions. Multidomain interventions included at least 2 of 3 interventions: musculoskeletal and pain-related (health-focused), service coordination, and work-modification interventions. Cognitive behavioral therapy alone offered no effect on time lost due to mental health conditions.

Integrated care, including service coordination, a workplace intervention, and a graded activity program based on cognitive behavioral principles, was found to be more cost-effective than usual care in a population of patients sick listed greater than 12 weeks due to LBP.¹⁹¹⁻¹⁹³ During the 12 months of follow-up, the median number of days of sick leave in the integrated-care group was 82 (IQR, 51-164 days), compared with 175 (IQR, 91-365) in the usual-care group (P = .003).

Linking clinical and rehabilitation interventions with an occupational intervention including a participatory ergonomic intervention engaging the worker, employee representatives, and a union representative demonstrated a cost benefit²⁰⁶ and saved more workday benefits than other models in a population of workers with an absence of more than 4 weeks due to back pain.²⁰⁵

The rate of RTW was improved with the addition of motivational interviewing to a program based on graded activity, therapeutic exercise, and workplace accommodations in a population with a disability duration of 140.3 ± 183.8 days due to musculoskeletal disorders.²⁵⁵ Successful RTW at program discharge was 12.1% higher for un-

RESTRICTED WORK PARTICIPATION: CLINICAL PRACTICE GUIDELINES

employed claimants in the intervention group versus 9.5% in the control group (P = .03), and 3.0% higher for job-attached claimants compared to the control group (P = .10). Successful RTW percentage increased to 47.4% when the motivational interviewing-adherent intervention included RTW as the target behavior.

A systematic review concluded that clinical inter-ventions combined with workplace-based interventions are effective for RTW.348 The workplace-based interventions consisted of early RTW, modified work, work-related clinical interventions, ergonomics, lumbar supports, exercises, a workplace visit, and supervisor involvement with RTW. Studies included were of medium to very high quality.

Studies Showing Conflicting Results With the Addition of Jobsite Interventions

A systematic review showed conflicting evidence addressing exercise, behavioral change, and workplace adaptation, finding that outcomes were more dependent on chronicity and complexity of the injury.²⁵² Workplace-level approaches included ergonomic changes to the physical environment, job modifications (eg, lighter duties, reduced hours), and interventions directed at managers (education and advice).

Study Showing No Difference With the Addition of Jobsite Interventions

A program for the prevention of and early interven-IT tion for LBP in physically demanding jobs showed no significant difference in sickness absence, costs, or health care utilization related to LBP.161 The program included group sessions tailored to the actual worksite and immediate treatment of subacute LBP through onsite services.

Evidence Synthesis and Rationale

There is moderate evidence that a behavioral approach with musculoskeletal interventions improves outcomes in the presence of an estimated high risk for prolonged disability.^{135,322} There is moderate support for a behavioral approach with musculoskeletal interventions including intensive muscle training,79 and for graded activity with problem-solving therapy.³²² There is low-level evidence to support exercise, a psychological component, and education.^{106,140,218,260} In the absence of risk for delayed recovery, assessment within the first 28 days of injury by a multidisciplinary team including a psychologist, physical therapist, and occupational therapist may increase the length of sick leave.54

Moderate evidence supports the inclusion of work-focused goals and interventions in the plan of care to improve work status.^{27,43,142,186} The evidence supports a coordinated approach that addresses physical, behavioral, and workplace barriers impacting work status. The estimated level of risk for delayed RTW guides the provider in appropriate treatment planning. Assessment of risk is described in detail in the Examination section. Individuals with an estimated low risk of prolonged disability demonstrate improved outcomes with a combination of a behavioral approach with routine musculoskeletal care and work-focused interventions that include combinations of functional capacity training, graded work activity, RTW planning, case management, and education.

There is moderate evidence that a combination of work-focused care and jobsite intervention improves work status in a population with an estimated higher risk for prolonged work disability.58,64,176,191-193,205,206,343,348 Studies defined jobsite interventions as any combination of graded RTW, job coaching, biomechanics training, or ergonomic education. Programs including jobsite interventions were more effective than clinic-based rehabilitation to decrease perceived pain and disability, improve functional capabilities, and prevent further work disability in populations with an estimated risk of delayed RTW.

Gaps in Knowledge

There is a need to focus on the cost-effectiveness of interventions with multiple components, including those initiated by the employer, to improve RTW outcomes.²⁵² Further research related to interventions with multiple components should include topics related to participant waiting times before the start of interventions, matching participants' risk profiles to intervention type and intensity, and incorporating collaborative strategies between the various stakeholders in the RTW process.³⁴³ A large number of the studies cited here were completed in Europe. There is a need for studies based in systems that are common in the jurisdiction of practice.

Recommendations



Physical therapy providers should treat workers with an estimated low risk of delayed RTW with a combination of condition-specific exercise and clinic-based, work-focused interventions such as work task replication to improve work status.



Physical therapy providers should treat workers with an estimated high risk of delayed RTW with a combination of clinic-based, work-focused interventions and jobsite interventions to improve work status.

Physical therapy providers should include a behav-B ioral approach in the treatment plan for individuals with an estimated high risk for delayed RTW to improve work status.



Physical therapists should modify the components included in the plan of care based on the estimated level of risk to avoid needless delay in RTW.

CONCLUSION Limitations

Rehabilitation of the worker after injury or illness is a process that requires consideration of multiple factors, using various approaches to examination, intervention, and outcome measurement. The literature included in this guideline is inconsistent in the use and definition of terminology and in the content of examination and the interventions studied. These variations make direct comparison between interventions difficult. Measures of work-related outcomes are also diverse (eg, duration of absence, level of RTW, costs); however, the studies consistently included some measure of the ability to work to indicate efficacy of the intervention. Because of the limited number of articles directly studying the validity and reliability of outcome measurement tools related to RTW, this CPG does not include recommendations for specific outcome measures. However, an overview of specific outcome measures that are referenced in the cited literature is provided. There is a need for additional high-quality diagnostic studies, prospective studies, RCTs, or systematic reviews (level I) to inform the course of care focused on resolving work participation restrictions and activity limitations.

Some important foundational research has not been included due to the date range of the literature search. The clinician must acknowledge that some research assumptions have a foundation in these earlier studies. This is not to exclude the entirety of research on the subject validated in previous literature but to bring a current understanding as stated in the citations considered here.

The studies included in this review are representative of various cultures and regulatory factors that impact the RTW process. While most of the conclusions are applicable across all settings, the physical therapist will need to consider the local culture and comply with applicable regulatory guidance.

Psychosocial factors were often cited as secondary factors, not a primary treatment focus. Physical therapists involved in the rehabilitation process of a worker after illness or injury are encouraged to consult available evidence and gain understanding of psychologically informed care. Communication with stakeholders regarding referral to other clinicians is advised where progress is slow or absent despite the physical therapy provider's best efforts to address psychosocial factors.

The recommendations in this document are meant to be used in conjunction with other guidelines. The APTA and other organizations maintain a list of relevant guidelines. The physical therapist is encouraged to use condition-specific guidelines in addition to the recommendations included in this CPG to achieve RTW goals.

Summary

Implementation of these recommendations will benefit the worker, the clinician, and the employer in terms of achieving RTW goals, managing the associated costs, and improving productivity. A decision tree (FIGURES 1 and 2) and a professional development checklist (FIGURE 3) are provided to assist with clinical decision making related to the recommendations in this CPG. Improvements in the duration of restricted work participation or limited activity can be expected when physical therapists develop a treatment plan based on specific work demands and address the assessed risks for needless delays in RTW using validated tools. Additionally, the therapy provider must develop an alliance with the worker in achieving work-related goals, relying on both subjective status reports and objective measures to guide the rehabilitation process. Improved achievement of RTW goals will be realized when intervention includes using an active, function-centered approach rather than a passive, pain-centered approach, especially 6 weeks after injury.

Future Direction

Primary prevention strategies aimed at improving or maintaining the health of workers and promoting workplace safety and productivity are an important area of occupational health and safety that is outside the scope of this document. Components of primary prevention strategies may include topics such as sleep hygiene, nutrition, and consideration of the social determinants of health. In addition to primary prevention goals, these factors also impact recovery following injury or illness. Additional insight is needed regarding the effect of primary prevention programs on the rate of injury and duration of work absence.

This CPG has focused on the rehabilitation process of the worker after injury or illness that resulted in activity limitation and restricted work participation. Entry into the workforce and sustaining work by persons with developmental disability fall outside the scope of this document. Recommendations related to the process of optimizing work participation in populations with developmental disability or non-work-related chronic disability should be considered.

Further investigation is needed regarding the effect of the timing of initial physical therapy contact after injury or illness on costs and time to RTW. Additionally, outcome studies that consider worker satisfaction and employer costs relative to physical therapy involvement are needed to validate strategies used to achieve RTW.

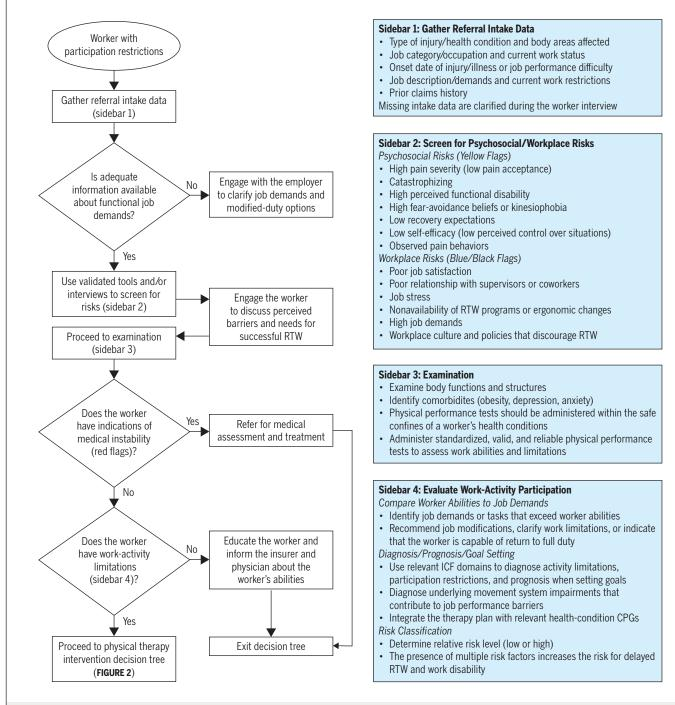
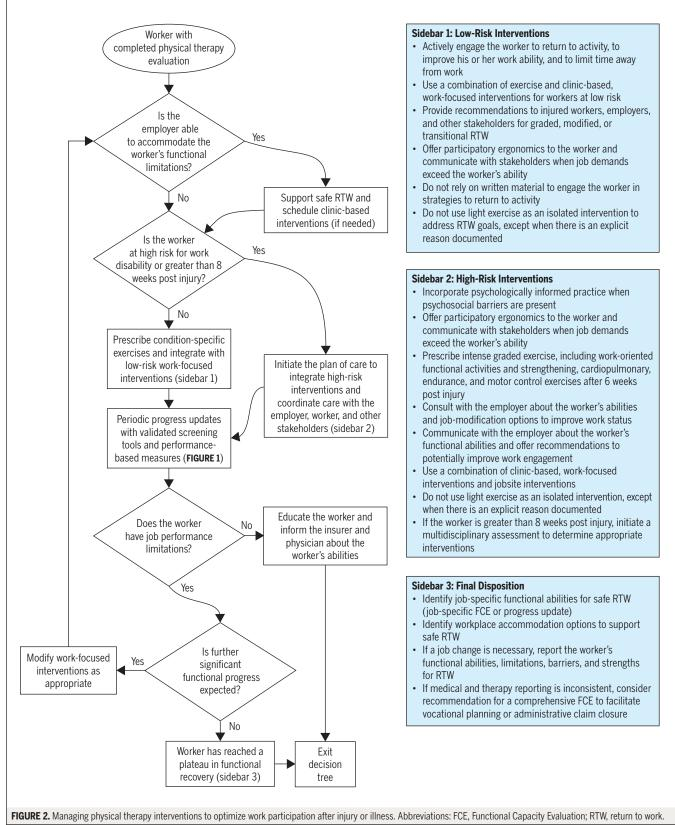


FIGURE 1. Physical therapy evaluation of workers with participation restrictions after injury or illness. Abbreviations: CPG, clinical practice guideline; ICF, International Classification of Functioning, Disability and Health; RTW, return to work.

RESTRICTED WORK PARTICIPATION: CLINICAL PRACTICE GUIDELINES



Optimizing Work Participation: Professional Development Checklist and Audit

This professional development checklist and audit is designed to help physical therapists develop awareness and skill related to best practices for optimizing work participation. The tool provides a simple and objective method to help clinicians integrate key examination and intervention recommendations into clinical practice, while also fostering self-reflection.

After reviewing the CPG, the checklist can help remind clinicians of key examination and intervention elements to include in developing a plan of care. Over time, clinicians can assess progress in their scores as an individual or as part of a comprehensive group continuous improvement process that includes outcomes evaluation. Clinicians are encouraged to use the checklist as an internal audit to evaluate areas where they may want/need to seek additional professional development and/or mentoring. The checklist can be paired with body structure and function-specific CPGs for a tailored approach to care that is based on specific conditions. For each item, score as present or included (V), depending on use as a checklist or audit: missing (Θ): or NA.

For each it		core as present or included (\vee), depending on use as a checklist or audit; missing (Θ); or NA.				
Score	History					
	1.	Type of injury				
	2.	Job title/occupational category				
	3.	Previous work-limiting injury or illness ^{ab}				
	4.	Extended work absence prior to referral ^{ab}				
	5.	Comorbidities ^{ab}				
	6.	Availability of transitional or modified work duties (lack of policies is a risk factor)				
	7.	Presence of attitudes, beliefs, and behaviors reflecting high levels of perceived or self-reported functional disability, high levels of pain, low recovery expectations, or low self-efficacy ^{ab}				
	8.	Perceptions of high work demands and/or limited support at work ^{ab}				
	9.	Worker concerns related to diagnosis, care, or work participation are documented ^{bc}				
	Exa	mination				
	10.	Use of valid/reliable self-report measures that address RTW, such as the WAI, ÖMPSQ, or DASH work subscaled				
	11.	Use of valid/reliable self-report measures that assess fear avoidance, psychosocial risk, and/or readiness for changed				
	12.	Description of work demands: essential functions and exertional job-demand information ^e				
	13.	Patient report of work-related psychosocial factors related to work demands and/or limited support noted ^b				
	14.	Body functions and structures are examined to identify red flags, safety considerations, or impairments ^b				
	15.	Ability to engage in work activities is assessed using standardized, valid, and reliable physical performance tests ⁴				
	Ass	sessment, Diagnosis, and Prognosis				
	16.	Worker goals and care preferences are identified∞				
	17.	RTW barriers and facilitators are identified ^b				
	18.	Estimated level of risk for delayed RTW is described ^g				
	19.	Work-limiting diagnoses and RTW goals are included ^{bh}				
	20.	RTW prognosis and plan of care are linked to occupational demands and identified risk factors				
	Plan of Care/Interventions					
	21.	Recommendations for graded, modified, or transitional duties to promote work reintegration, unless contraindications or barriers are identified				
	22.	Plan-of-care components were appropriate for the risks identified (respond to 1 or more areas as appropriate) a. Psychologically informed practice was included when psychosocial barriers were identified ¹				
		b. When a low risk for delayed RTW or work absence was estimated, the plan of care involved:				
		- a combination of condition-specific exercise and clinic-based, work-focused interventions				
		c. When a <u>high risk</u> of delayed RTW or work absence was estimated, the plan of care involved:				
		 a combination of clinic-based, work-focused interventions and jobsite interventions a behavioral approach 				
		 communication and coordination of services with the patient, employer, and other medical providers 				
	23.	Education included information on physical findings, pain neuroscience, the benefits of physical activity in the healing process, and strategies to return to activity				
	24.	Ergonomic consultation and recommendations were offered to the employee/workplace when work demands exceeded worker ability ^k				
	25.	Light exercise was not used as an isolated intervention except when there was an explicit reason documented				
		The therapist recommended multidisciplinary assessment at 6 to 8 weeks post injury				
	Outcomes and Program Evaluation					
	27.	Functional performance and activity tolerance were documented to support RTW recommendations ^m				
	28.	If the physical therapist is the first health care provider, was the initial consultation completed within 7 days of injury?				
		Number of points/total possible points for this case =%				
FIGURE 3. Optimizing work participation after injury or illness: professional development checklist and audit.						
^a This risk factor may impact RTW.						
^b Relevant information is documented (or none noted).						
^c Associated with a positive therapeutic alliance.						
		Figure continues on page CPG57.				

^dOne or more are documented.

^eData are present and the source is identified as ergonomic analysis, company documents, and/or interviews.

¹Using the Functional Capacity Evaluation test battery, a short-form Functional Capacity Evaluation, job-specific functional testing, or semi-structured interviews, based on worker presentation, job demands, and rehabilitative status. Findings identify abilities and performance deficits or gaps.

[®]Risk level is based on 1 or more self-report instruments, client history, or interview/observation. Several low-level risks may be addressed in the course of physical therapist management, using psychologically informed practice. The risks of a traumatic injury may be addressed through appropriate care management. Risk factors such as moderate fear avoidance, anxiety, and/or catastrophizing could be cumulative and may need to be monitored for impact on care/communication with the referrer.

^hIncluding lift/carry, posture/positional changes, walking/moving around, hand/arm use, self-care/transfers, ability to use transportation, and interpersonal relationship skills. ⁱIf transitional work is not available, then this should be documented and intentional graded activity goals should be noted.

Content includes relevant interventions such as individual goal setting, motivational interviewing, education regarding activity pacing, problem solving, relaxation, and coping techniques, and/or communication with the referrer.

^kTiming and content of ergonomics assessment and RTW examination may vary, based on the type of problem and client presentation. Testing may not necessarily occur at the first visit, although basic understanding of functional performance for transfers, walking, lifting, carrying, etc will also help the therapist advise on modifications and optimizing activities of daily living/instrumental activities of daily living/work task performance, as well as program updates during care. Testing protocols may be modified during the acute phase or when a client is unable to perform a task.

¹Complete only when care extends beyond 8 weeks post injury and when postsurgical or practice guidelines do not outline condition-specific extended care plans. ^mReturn-to-work recommendations were not made solely based on impairment data.

Abbreviations: CPG, clinical practice guideline; DASH, Disabilities of the Arm, Shoulder and Hand questionnaire; NA, not applicable; ÖMPSQ, Örebro Musculoskeletal Pain Screening Questionnaire; RTW, return to work; WAI, Work Ability Index.

AFFILIATIONS AND CONTACTS

AUTHORS

Deirdre Daley, PT, DPT Director of Clinical Practice WorkWell Prevention & Care New Ipswich, NH NHDeePT@gmail.com

Lorena Pettet Payne, PT, MPA, OCS Practice Chair Occupational Health Special Interest Group, AOPT Manhattan, MT Lpettet@aol.com

Jill Galper, PT, MEd Retired (Vice President, Occupational Health Services) IMX Medical Management Services Philadelphia, PA jsgalper@comcast.net

Anthony Cheung, PT, DPT, OCS Vice President, PT Professional Development Nova Medical Centers Houston, TX anthonycheung@n-o-v-a.com

Lori Deal, PT, DPT Director, Client Operations Premise Health Hillsboro, OR Lori.Deal@premisehealth.com

Michelle Despres, PT Vice President, National Product Leader One Call Jacksonville, FL mmdespres1@gmail.com

Jodan D. Garcia, PT, DPT, OCS, FAAOMPT Clinical Associate Professor Department of Physical Therapy Georgia State University Atlanta, GA jgarcia19@gsu.edu

Frances Kistner, PT, PhD Assistant Professor and Director School of Physical Therapy Massachusetts College of Pharmacy and Health Sciences University Worcester, MA Frances.kistner@mcphs.edu

Neil MacKenzie, PT, DPT, OCS Physical Therapist Cioffredi & Associates Lebanon, NH neil@cioffredi.com

Trisha Perry, PT, DPT Senior Vice President, Physical Therapy Services Nova Medical Centers Houston, TX trishaperry@n-o-v-a.com

Christine Richards, PT, DPT, OCS Physical Therapist Tomsic Physical Therapy Durango, CO christine@tomsicpt.com

Reuben Escorpizo, PT, DPT, MSc Clinical Associate Professor Department of Rehabilitation and Movement Science The University of Vermont Burlington, VT reuben.escorpizo@med.uvm.edu

REVIEWERS

Kurt T. Hegmann, MD, MPH Professor and Center Director Dr Paul S. Richards Endowed Chair Occupational Safety and Health University of Utah Salt Lake City, UT Kurt.hegmann@hsc.utah.edu

Kathryn Mueller, MD Professor Department of Medicine University of Colorado Aurora, CO American College of Occupational and Environmental Medicine Kathryn.mueller@cuanschutz.edu

Pamela A. Warren, PhD Carle Physician Group Urbana, IL American College of Occupational and Environmental Medicine pawarren3@gmail.com

Bryan Conner Manager and Drew Cashatt Kathy Woychick Annette Griffith Workers' Compensation Team American Airlines Fort Worth, TX Bryan.conner@aa.com

Sue Isernhagen, PT Director, DSI Work Solutions Duluth, MN susanjisernhagen@gmail.com

Brian D. Lowe, PhD, CPE National Institute for Occupational Safety and Health Cincinnati, OH Bfl4@cdc.gov

Bonnie Lyytinen-Hale, MC, CRC Vocational Case Manager Genex Services Las Vegas, NV Bonnie.Lyytinen-Hale@ genexservices.com

Sarah Martin, OTR/L Therapy Services Manager Washington State Department of Labor and Industries Tumwater, WA MASA235@Ini.wa.gov

Kathy Maltchev, OTR/L, MPH Health Services Manager Disney Health Services Burbank, CA Kathy.Maltchev@disney.com

Sonia Paquette, OTD, OTR/L, CPE Ergonomics Program Manager Mid-Atlantic Permanente Medical Group Rockville, MD and Assistant Professor Rocky Mountain University of Health Professions Provo, UT soniapaquette@gmail.com

Jason Parker, BHK Work Disability Consultant New Westminster, Canada jparker@centrixdm.com Kathy Rockefeller, PT, ScD, MPH Professor and Faculty Residency Coordinator Department of Physical Therapy Dr Pallavi Patel College of Health Care Sciences Nova Southeastern University Clearwater, FL krockefeller@nova.edu

Michael D. Ross, PT, DHSc, OCS, FAAOMPT Associate Professor Physical Therapy Department Daemen College Amherst, NY mross@daemen.edu

Gwen Simons, Esq, PT, OCS, FAAOMPT Simons & Associates Law, PA Scarborough, ME gwen@simonsassociateslaw.com

Edward P. Steffan, MS, CRC, LPC Certified Rehabilitation Counselor EPS Rehabilitation, Inc Tinley Park, IL epsteffan@epsrehab.com

Rick Wickstrom, PT, DPT, CPE President WorkAbility Systems and WorkerFIT West Chester, OH rick@workability.us

Steve Wurzelbacher, PhD, CPE, ARM Director Center for Workers' Compensation Studies National Institute for Occupational Safety and Health Centers for Disease Control and Prevention Cincinnati, OH srw3@cdc.gov Morgan Young, DC

Associate Medical Director-Chiropractic Washington State Department of Labor and Industries Tumwater, WA Yomo235@Ini.wa.gov

AFFILIATIONS AND CONTACTS					
GUIDELINES EDITORS Christine M. McDonough, PT, PhD Editor ICF-Based Clinical Practice Guidelines Academy of Orthopaedic Physical Therapy, APTA, Inc La Crosse, WI and Assistant Professor of Physical	Sciences University of Pittsburgh Pittsburgh, PA cmm295@pitt.edu RobRoy Martin, PT, PhD, CSCS Editor ICF-Based Clinical Practice Guidelines Academy of Orthopaedic Physical Therapy, APTA, Inc	Professor Department of Physical Therapy Rangos School of Health Science Duquesne University Pittsburgh, PA and Staff Physical Therapist UPMC Center for Sports Medicine Pittsburgh, PA martinr280@duq.edu	ICF-Based Clinical Practice Guidelines Academy of Orthopaedic Physical Therapy, APTA, Inc La Crosse, WI and Professor Physical Therapy Marquette University		
Therapy School of Health and Rehabilitation	La Crosse, WI and	Guy Simoneau, PT, PhD, FAPTA Editor	Marquette, WI guy.simoneau@marquette.edu		

ACKNOWLEDGMENTS: The authors would like to acknowledge the contribution of Nancy Bianchi, MSLIS, for guidance and assistance regarding the design and implementation of the literature search, and Steve Allison, PT, DPT, OCS; David A. Hoyle, PT, DPT, MA, OCS; and Rick Wickstrom, PT, DPT, CPE, for decision tree development, concept development, and data extraction in early phases of the project. Katie McBee, PT, DPT, OCS, MA; Margot Miller, PT, DPT; and Bob Patterson, PT, MPT, MBA, also contributed to concept development and data extraction in early phases of the project. The authors also appreciate the support of the APTA and the AOPT, especially the CPG support team.

REFERENCES

- Aas RW, Haveraaen LA, Brouwers EPM, Skarpaas LS. Who among patients with acquired brain injury returned to work after occupational rehabilitation? The rapid-return-to-work-cohort-study. *Disabil Rehabil*. 2018;40:2561-2570. https://doi.org/10.1080/09638288.2017.1354234
- Aas RW, Tuntland H, Holte KA, et al. Workplace interventions for neck pain in workers. Cochrane Database Syst Rev. 2011:CD008160. https://doi. org/10.1002/14651858.CD008160.pub2
- Aasdahl L, Pape K, Vasseljen O, et al. Effect of inpatient multicomponent occupational rehabilitation versus less comprehensive outpatient rehabilitation on sickness absence in persons with musculoskeletal- or mental health disorders: a randomized clinical trial. *J Occup Rehabil*. 2018;28:170-179. https://doi.org/10.1007/s10926-017-9708-z
- Abásolo L, Carmona L, Lajas C, et al. Prognostic factors in short-term disability due to musculoskeletal disorders. *Arthritis Rheum*. 2008;59:489-496. https://doi.org/10.1002/art.23537
- Abegglen S, Hoffmann-Richter U, Schade V, Znoj HJ. Work and Health Questionnaire (WHQ): a screening tool for identifying injured workers at risk for a complicated rehabilitation. J Occup Rehabil. 2017;27:268-283. https://doi.org/10.1007/s10926-016-9654-1
- Alexy WD, Webb PM. Utility of the MMPI-2 in work-hardening rehabilitation. *Rehabil Psychol*. 1999;44:266-273. https://doi. org/10.1037/0090-5550.44.3.266
- 7. American College of Occupational and Environmental Medicine. Occupational Medicine Practice Guidelines. Elk Grove Village, IL: American College of Occupational and Environmental Medicine; 2017.
- Andersen LL, Persson R, Jakobsen MD, Sundstrup E. Psychosocial effects of workplace physical exercise among workers with chronic pain: randomized controlled trial. *Medicine (Baltimore)*. 2017;96:e5709. https://doi. org/10.1097/MD.00000000005709
- 9. Andersen LN, Juul-Kristensen B, Sørensen TL, Herborg LG, Roessler KK, Søgaard K. Efficacy of Tailored Physical Activity or Chronic Pain Self-management Programme on return to work for sick-listed citizens: a 3-month randomised controlled trial. Scand J Public Health. 2015;43:694-703. https://doi.org/10.1177/1403494815591687
- Andersen LN, Juul-Kristensen B, Sørensen TL, Herborg LG, Roessler KK, Søgaard K. Longer term follow-up on effects of Tailored Physical Activity or Chronic Pain Self-management Programme on return-to-work: a randomized controlled trial. J Rehabil Med. 2016;48:887-892. https://doi. org/10.2340/16501977-2159
- Anderson B, Strand LI, Råheim M. The effect of long-term body awareness training succeeding a multimodal cognitive behavior program for patients with widespread pain. J Musculoskelet Pain. 2007;15:19-29. https://doi. org/10.1300/J094v15n03_04
- 12. Anema JR, Cuelenaere B, van der Beek AJ, Knol DL, de Vet HC, van Mechelen W. The effectiveness of ergonomic interventions on return-to-work after low back pain; a prospective two year cohort study in six countries on low back pain patients sicklisted for 3–4 months. Occup Environ Med. 2004;61:289-294. https://doi.org/10.1136/oem.2002.006460
- Anema JR, Steenstra IA, Bongers PM, et al. Multidisciplinary rehabilitation for subacute low back pain: graded activity or workplace intervention or both? A randomized controlled trial. *Spine (Phila Pa 1976)*. 2007;32:291-298; discussion 299-300. https://doi.org/10.1097/01. brs.0000253604.90039.ad
- 14. Armijo-Olivo S, Woodhouse LJ, Steenstra IA, Gross DP. Predictive value of the DASH tool for predicting return to work of injured workers with musculoskeletal disorders of the upper extremity. Occup Environ Med. 2016;73:807-815. https://doi.org/10.1136/oemed-2016-103791

- 15. Arnetz BB, Sjögren B, Rydéhn B, Meisel R. Early workplace intervention for employees with musculoskeletal-related absenteeism: a prospective controlled intervention study. *J Occup Environ Med*. 2003;45:499-506. https://doi.org/10.1097/01.jom.0000063628.37065.45
- Awang H, Tan LY, Mansor N, Tongkumchum P, Eso M. Factors related to successful return to work following multidisciplinary rehabilitation. J Rehabil Med. 2017;49:520-525. https://doi.org/10.2340/16501977-2233
- Azoulay L, Ehrmann-Feldman D, Truchon M, Rossignol M. Effects of patient-clinician disagreement in occupational low back pain: a pilot study. *Disabil Rehabil*. 2005;27:817-823. https://doi. org/10.1080/09638280400018684
- Babatunde OO, Bishop A, Cottrell E, et al. A systematic review and evidence synthesis of non-medical triage, self-referral and direct access services for patients with musculoskeletal pain. *PLoS One*. 2020;15:e0235364. https://doi.org/10.1371/journal.pone.0235364
- Backman CL, Village J, Lacaille D. The Ergonomic Assessment Tool for Arthritis: development and pilot testing. *Arthritis Rheum*. 2008;59:1495-1503. https://doi.org/10.1002/art.24116
- 20. Baker NA, Jacobs K. The feasibility and accuracy of using a remote method to assess computer workstations. *Hum Factors*. 2014;56:784-788. https://doi.org/10.1177/0018720813503985
- Baldwin ML, Butler RJ, Johnson WG, Côté P. Self-reported severity measures as predictors of return-to-work outcomes in occupational back pain. J Occup Rehabil. 2007;17:683-700. https://doi.org/10.1007/ s10926-007-9102-3
- 22. Bergström G, Hagberg J, Busch H, Jensen I, Björklund C. Prediction of sickness absenteeism, disability pension and sickness presenteeism among employees with back pain. J Occup Rehabil. 2014;24:278-286. https://doi.org/10.1007/s10926-013-9454-9
- 23. Bernacki EJ, Guidera JA, Schaefer JA, Tsai S. A facilitated early return to work program at a large urban medical center. J Occup Environ Med. 2000;42:1172-1177. https://doi.org/10.1097/00043764-200012000-00010
- 24. Bernacki EJ, Leung N, Yuspeh L, et al. Increasing physical therapy visits as a marker for time lost from work and high workers' compensation claim costs. J Occup Environ Med. 2020;62:e328-e333. https://doi.org/10.1097/ JOM.000000000001891
- 25. Besen E, Young AE, Shaw WS. Returning to work following low back pain: towards a model of individual psychosocial factors. *J Occup Rehabil*. 2015;25:25-37. https://doi.org/10.1007/s10926-014-9522-9
- Bethge M. Effects of graded return-to-work: a propensity-score-matched analysis. Scand J Work Environ Health. 2016;42:273-279. https://doi. org/10.5271/sjweh.3562
- Bethge M, Herbold D, Trowitzsch L, Jacobi C. Work status and health-related quality of life following multimodal work hardening: a cluster randomised trial. J Back Musculoskelet Rehabil. 2011;24:161-172. https://doi. org/10.3233/BMR-2011-0290
- 28. Bethge M, Spanier K, Neugebauer T, Mohnberg I, Radoschewski FM. Self-reported poor work ability—an indicator of need for rehabilitation? A cross-sectional study of a sample of German employees. *Arn J Phys Med Rehabil.* 2015;94:958-966. https://doi.org/10.1097/ PHM.00000000000281
- 29. Bhatia S, Piasecki DP, Nho SJ, et al. Early return to work in workers' compensation patients after arthroscopic full-thickness rotator cuff repair. Arthroscopy. 2010;26:1027-1034. https://doi.org/10.1016/j. arthro.2009.12.016
- 30. Blanchette MA, Rivard M, Dionne CE, Steenstra I, Hogg-Johnson S. Which characteristics are associated with the timing of the first healthcare consultation, and does the time to care influence the duration of compensation for occupational back pain? J Occup Rehabil. 2017;27:359-368.

https://doi.org/10.1007/s10926-016-9665-y

- 31. Blangsted AK, Søgaard K, Hansen EA, Hannerz H, Sjøgaard G. One-year randomized controlled trial with different physical-activity programs to reduce musculoskeletal symptoms in the neck and shoulders among office workers. Scand J Work Environ Health. 2008;34:55-65. https://doi. org/10.5271/sjweh.1192
- 32. Bogefeldt J, Grunnesjö MI, Svärdsudd K, Blomberg S. Sick leave reductions from a comprehensive manual therapy programme for low back pain: the Gotland Low Back Pain Study. *Clin Rehabil*. 2008;22:529-541. https://doi.org/10.1177/0269215507087294
- 33. Bondesson T, Petersson LM, Wennman-Larsen A, Alexanderson K, Kjeldgård L, Nilsson MI. A study to examine the influence of health professionals' advice and support on work capacity and sick leave after breast cancer surgery. Support Care Cancer. 2016;24:4141-4148. https://doi. org/10.1007/s00520-016-3239-6
- 34. Bontoux L, Dubus V, Roquelaure Y, et al. Return to work of 87 severely impaired low back pain patients two years after a program of intensive functional rehabilitation. Ann Phys Rehabil Med. 2009;52:17-29. https:// doi.org/10.1016/j.rehab.2008.12.005
- 35. Braathen TN, Brage S, Tellnes G, Eftedal M. Psychometric properties of the Readiness for Return to Work scale in inpatient occupational rehabilitation in Norway. J Occup Rehabil. 2013;23:371-380. https://doi.org/10.1007/ s10926-012-9414-9
- 36. Branton EN, Arnold KM, Appelt SR, Hodges MM, Battié MC, Gross DP. A short-form functional capacity evaluation predicts time to recovery but not sustained return-to-work. J Occup Rehabil. 2010;20:387-393. https:// doi.org/10.1007/s10926-010-9233-9
- 37. Brendbekken R, Eriksen HR, Grasdal A, Harris A, Hagen EM, Tangen T. Return to work in patients with chronic musculoskeletal pain: multidisciplinary intervention versus brief intervention: a randomized clinical trial. J Occup Rehabil. 2017;27:82-91. https://doi.org/10.1007/s10926-016-9634-5
- 38. Brouwer S, Reneman MF, Bültmann U, van der Klink JJ, Groothoff JW. A prospective study of return to work across health conditions: perceived work attitude, self-efficacy and perceived social support. J Occup Rehabil. 2010;20:104-112. https://doi.org/10.1007/s10926-009-9214-z
- 39. Brox JI, Frøystein O. Health-related quality of life and sickness absence in community nursing home employees: randomized controlled trial of physical exercise. Occup Med (Lond). 2005;55:558-563. https://doi. org/10.1093/occmed/kqi153
- 40. Brubaker PN, Fearon FJ, Smith SM, et al. Sensitivity and specificity of the Blankenship FCE system's indicators of submaximal effort. J Orthop Sports Phys Ther. 2007;37:161-168. https://doi.org/10.2519/ jospt.2007.2261
- 41. Brusco NK, Watts JJ, Shields N, Chan SP, Taylor NF. Does additional acute phase inpatient rehabilitation help people return to work? A subgroup analysis from a randomized controlled trial. *Clin Rehabil*. 2014;28:754-761. https://doi.org/10.1177/0269215514520774
- 42. Buijs PC, Lambeek LC, Koppenrade V, Hooftman WE, Anema JR. Can workers with chronic back pain shift from pain elimination to function restore at work? Qualitative evaluation of an innovative work related multidisciplinary programme. J Back Musculoskelet Rehabil. 2009;22:65-73. https://doi.org/10.3233/BMR-2009-0215
- 43. Bültmann U, Sherson D, Olsen J, Hansen CL, Lund T, Kilsgaard J. Coordinated and tailored work rehabilitation: a randomized controlled trial with economic evaluation undertaken with workers on sick leave due to musculoskeletal disorders. J Occup Rehabil. 2009;19:81-93. https://doi. org/10.1007/s10926-009-9162-7
- 44. Burns JW, Higdon LJ, Mullen JT, Lansky D, Wei JM. Relationships among patient hostility, anger expression, depression, and the working alliance

in a work hardening program. Ann Behav Med. 1999;21:77-82. https://doi.org/10.1007/BF02895037

- Burton A, Bartys S, Wright I, Main CJ. Obstacles to Recovery From Musculoskeletal Disorders in Industry. London, UK: HSE Books; 2005.
- 46. Burton K. The psychosocial flags framework: overcoming obstacles to work [video]. Available at: https://hstalks.com/t/3087/the-psychosocial-flags-framework-overcoming-obstac/. Accessed February 2, 2021.
- Busch H, Björk Brämberg E, Hagberg J, Bodin L, Jensen I. The effects of multimodal rehabilitation on pain-related sickness absence – an observational study. *Disabil Rehabil*. 2018;40:1646-1653. https://doi.org/10.1080/ 09638288.2017.1305456
- 48. Busse JW, Ebrahim S, Heels-Ansdell D, Wang L, Couban R, Walter SD. Association of worker characteristics and early reimbursement for physical therapy, chiropractic and opioid prescriptions with workers' compensation claim duration, for cases of acute low back pain: an observational cohort study. *BMJ Open*. 2015;5:e007836. https://doi.org/10.1136/bmjopen-2015-007836
- Butler RJ, Johnson WG. Satisfaction with low back pain care. Spine J. 2008;8:510-521. https://doi.org/10.1016/j.spinee.2007.04.006
- 50. Campello M, Ziemke G, Hiebert R, et al. Implementation of a multidisciplinary program for active duty personnel seeking care for low back pain in a U.S. Navy Medical Center: a feasibility study. *Mil Med.* 2012;177:1075-1080. https://doi.org/10.7205/milmed-d-12-00118
- Cancelliere C, Donovan J, Stochkendahl MJ, et al. Factors affecting return to work after injury or illness: best evidence synthesis of systematic reviews. *Chiropr Man Therap.* 2016;24:32. https://doi.org/10.1186/ s12998-016-0113-z
- 52. Carlesso LC, Raja Rampersaud Y, Davis AM. Clinical classes of injured workers with chronic low back pain: a latent class analysis with relationship to working status. *Eur Spine J.* 2018;27:117-124. https://doi. org/10.1007/s00586-017-4966-1
- 53. Carleton RN, Kachur SS, Abrams MP, Asmundson GJ. Waddell's symptoms as indicators of psychological distress, perceived disability, and treatment outcome. J Occup Rehabil. 2009;19:41-48. https://doi.org/10.1007/ s10926-009-9165-4
- 54. Carlsson L, Englund L, Hallqvist J, Wallman T. Early multidisciplinary assessment was associated with longer periods of sick leave: a randomized controlled trial in a primary health care centre. *Scand J Prim Health Care*. 2013;31:141-146. https://doi.org/10.3109/02813432.2013.811943
- 55. Carlsson L, Lytsy P, Anderzén I, Hallqvist J, Wallman T, Gustavsson C. Motivation for return to work and actual return to work among people on long-term sick leave due to pain syndrome or mental health conditions. *Disabil Rehabil*. 2019;41:3061-3070. https://doi.org/10.1080/09638288. 2018.1490462
- 56. Caron J, Ronzi Y, Bodin J, et al. Interest of the Ergo-Kit® for the clinical practice of the occupational physician. A study of 149 patients recruited in a rehabilitation program. Ann Phys Rehabil Med. 2015;58:289-297. https://doi.org/10.1016/j.rehab.2015.08.002
- Carriere JS, Thibault P, Sullivan MJ. The mediating role of recovery expectancies on the relation between depression and return-to-work. *J Occup Rehabil.* 2015;25:348-356. https://doi.org/10.1007/s10926-014-9543-4
- 58. Carroll C, Rick J, Pilgrim H, Cameron J, Hillage J. Workplace involvement improves return to work rates among employees with back pain on longterm sick leave: a systematic review of the effectiveness and cost-effectiveness of interventions. *Disabil Rehabil*. 2010;32:607-621. https://doi. org/10.3109/09638280903186301
- 59. Cella D, Choi SW, Condon DM, et al. PROMIS® adult health profiles: efficient short-form measures of seven health domains. *Value Health*. 2019;22:537-544. https://doi.org/10.1016/j.jval.2019.02.004

No other uses without permission.

- 60. Chaléat-Valayer E, Denis A, Abelin-Genevois K, et al. Long-term effectiveness of an educational and physical intervention for preventing low-back pain recurrence: a randomized controlled trial. Scand J Work Environ Health. 2016;42:510-519. https://doi.org/10.5271/sjweh.3597
- Chapman-Day KM, Matheson LN, Schimanski D, Leicht J, DeVries L. Preparing difficult clients to return to work. Work. 2011;40:359-367. https:// doi.org/10.3233/WOR-2011-1247
- 62. Chen YH, Hsu CY, Lien SH, et al. Entry into vocational rehabilitation program following work-related hand injury: potential candidates. Int J Occup Med Environ Health. 2016;29:101-111. https://doi.org/10.13075/ ijomeh.1896.00419
- 63. Cheng AS, Cheng SW. Use of job-specific functional capacity evaluation to predict the return to work of patients with a distal radius fracture. Am J Occup Ther. 2011;65:445-452. https://doi.org/10.5014/ajot.2011.001057
- 64. Cheng AS, Hung LK. Randomized controlled trial of workplace-based rehabilitation for work-related rotator cuff disorder. J Occup Rehabil. 2007;17:487-503. https://doi.org/10.1007/s10926-007-9085-0
- 65. Cheng MS, Amick BC, 3rd, Watkins MP, Rhea CD. Employer, physical therapist, and employee outcomes in the management of work-related upper extremity disorders. *J Occup Rehabil*. 2002;12:257-267. https://doi. org/10.1023/a:1020222623882
- 66. Chopp-Hurley JN, Brenneman EC, Wiebenga EG, Bulbrook B, Keir PJ, Maly MR. Randomized controlled trial investigating the role of exercise in the workplace to improve work ability, performance, and patient-reported symptoms among older workers with osteoarthritis. J Occup Environ Med. 2017;59:550-556. https://doi.org/10.1097/JOM.000000000001020
- 67. Clausen T, Friis Andersen M, Bang Christensen K, Lund T. Return to work among employees with long-term sickness absence in eldercare: a prospective analysis of register-based outcomes. Int J Rehabil Res. 2011;34:249-254. https://doi.org/10.1097/MRR.0b013e328348b171
- 68. Cochrane A, Higgins NM, FitzGerald O, et al. Early interventions to promote work participation in people with regional musculoskeletal pain: a systematic review and meta-analysis. *Clin Rehabil*. 2017;31:1466-1481. https://doi.org/10.1177/0269215517699976
- 69. Cochrane A, Higgins NM, Rothwell C, et al. Work outcomes in patients who stay at work despite musculoskeletal pain. J Occup Rehabil. 2018;28:559-567. https://doi.org/10.1007/s10926-017-9748-4
- 70. Comper MLC, Dennerlein JT, dos Santos Evangelista G, da Silva PR, Padula RS. Effectiveness of job rotation for preventing work-related musculoskeletal diseases: a cluster randomised controlled trial. Occup Environ Med. 2017;74:545-552. https://doi.org/10.1136/oemed-2016-104077
- Cougot B, Petit A, Paget C, et al. Chronic low back pain among French healthcare workers and prognostic factors of return to work (RTW): a non-randomized controlled trial. J Occup Med Toxicol. 2015;10:40. https:// doi.org/10.1186/s12995-015-0082-5
- Council of State and Territorial Epidemiologists. Occupational health: count them all. Available at: https://www.cste.org/group/OHCountthemall. Accessed June 22, 2021.
- 73. Cullen KL, Irvin E, Collie A, et al. Effectiveness of workplace interventions in return-to-work for musculoskeletal, pain-related and mental health conditions: an update of the evidence and messages for practitioners. J Occup Rehabil. 2018;28:1-15. https://doi.org/10.1007/s10926-016-9690-x
- 74. Dale AM, Gardner BT, Buckner-Petty S, Kaskutas V, Strickland J, Evanoff B. Responsiveness of a 1-year recall modified DASH work module in active workers with upper extremity musculoskeletal symptoms. J Occup Rehabil. 2015;25:638-647. https://doi.org/10.1007/s10926-015-9571-8
- 75. Davis J, Schutz M, Spidell B. Understanding the interplay between Social Security Disability Insurance and workers compensation. Available at: https://www.ncci.com/Articles/Pages/II_Insights_SSDI-WorkersComp.

aspx#. Accessed February 17, 2021.

- 76. de Buck PD, de Bock GH, van Dijk F, van den Hout WB, Vandenbroucke JP, Vliet Vlieland TP. Sick leave as a predictor of job loss in patients with chronic arthritis. Int Arch Occup Environ Health. 2006;80:160-170. https:// doi.org/10.1007/s00420-006-0116-5
- 77. de Buck PD, Schoones JW, Allaire SH, Vliet Vlieland TP. Vocational rehabilitation in patients with chronic rheumatic diseases: a systematic literature review. Semin Arthritis Rheum. 2002;32:196-203. https://doi.org/10.1053/ sarh.2002.34609
- 78. de Jong JR, Vlaeyen JWS, van Eijsden M, Loo C, Onghena P. Reduction of pain-related fear and increased function and participation in work-related upper extremity pain (WRUEP): effects of exposure in vivo. *Pain*. 2012;153:2109-2118. https://doi.org/10.1016/j.pain.2012.07.001
- 79. Dellve L, Ahlstrom L, Jonsson A, et al. Myofeedback training and intensive muscular strength training to decrease pain and improve work ability among female workers on long-term sick leave with neck pain: a randomized controlled trial. Int Arch Occup Environ Health. 2011;84:335-346. https://doi.org/10.1007/s00420-010-0568-5
- Demou E, Brown J, Sanati K, Kennedy M, Murray K, Macdonald EB. A novel approach to early sickness absence management: the EASY (Early Access to Support for You) way. Work. 2016;53:597-608. https://doi. org/10.3233/WOR-152137
- Denis S, Shannon HS, Wessel J, Stratford P, Weller I. Association of low back pain, impairment, disability & work limitations in nurses. J Occup Rehabil. 2007;17:213-226. https://doi.org/10.1007/s10926-007-9065-4
- 82. Dersh J, Mayer T, Gatchel RJ, Towns B, Theodore B, Polatin P. Psychiatric comorbidity in chronic disabling occupational spinal disorders has minimal impact on functional restoration socioeconomic outcomes. Spine (Phila Pa 1976). 2007;32:1917-1925. https://doi.org/10.1097/BRS.0b013e31811329ac
- Desmeules F, Boudreault J, Dionne CE, et al. Efficacy of exercise therapy in workers with rotator cuff tendinopathy: a systematic review. J Occup Health. 2016;58:389-403. https://doi.org/10.1539/joh.15-0103-RA
- 84. Doda D, Rothmore P, Pisaniello D, et al. Relative benefit of a stage of change approach for the prevention of musculoskeletal pain and discomfort: a cluster randomised trial. Occup Environ Med. 2015;72:784-791. https://doi.org/10.1136/oemed-2015-102916
- 85. Donceel P, Du Bois M, Lahaye D. Return to work after surgery for lumbar disc herniation. A rehabilitation-oriented approach in insurance medicine. Spine (Phila Pa 1976). 1999;24:872-876. https://doi. org/10.1097/00007632-199905010-00007
- 86. Driessen M, Bosmans J, Proper K, Anema J, Bongers P, van der Beek A. The economic evaluation of a Participatory Ergonomics programme to prevent low back and neck pain. Work. 2012;41 suppl 1:2315-2320. https:// doi.org/10.3233/WOR-2012-0458-2315
- 87. Driessen MT, Proper KI, Anema JR, Knol DL, Bongers PM, van der Beek AJ. Participatory ergonomics to reduce exposure to psychosocial and physical risk factors for low back pain and neck pain: results of a cluster randomised controlled trial. Occup Environ Med. 2011;68:674-681. https:// doi.org/10.1136/bem.2010.056739
- 88. Employment and Training Administration. Dictionary of Occupational Titles (DOT) job descriptions. Available at: http://www.govtusa.com/dot/. Accessed February 15, 2021.
- 89. Ernstsen L, Lillefjell M. Physical functioning after occupational rehabilitation and returning to work among employees with chronic musculoskeletal pain and comorbid depressive symptoms. *J Multidiscip Healthc*. 2014;7:55-63. https://doi.org/10.2147/JMDH.S55828
- **90.** Escorpizo R, Cieza A, Beaton D, Boonen A. Content comparison of worker productivity questionnaires in arthritis and musculoskeletal conditions

using the International Classification of Functioning, Disability, and Health framework. *J Occup Rehabil*. 2009;19:382-397. https://doi.org/10.1007/s10926-009-9193-0

- 91. Escorpizo R, Ekholm J, Gmünder HP, Cieza A, Kostanjsek N, Stucki G. Developing a Core Set to describe functioning in vocational rehabilitation using the International Classification of Functioning, Disability, and Health (ICF). J Occup Rehabil. 2010;20:502-511. https://doi.org/10.1007/ s10926-010-9241-9
- 92. Escorpizo R, Kostanjsek N, Kennedy C, Nicol MM, Stucki G, Üstün TB. Harmonizing WHO's International Classification of Diseases (ICD) and International Classification of Functioning, Disability and Health (ICF): importance and methods to link disease and functioning. *BMC Public Health*. 2013;13:742. https://doi.org/10.1186/1471-2458-13-742
- 93. Esmaeilzadeh S, Ozcan E, Capan N. Effects of ergonomic intervention on work-related upper extremity musculoskeletal disorders among computer workers: a randomized controlled trial. Int Arch Occup Environ Health. 2014;87:73-83. https://doi.org/10.1007/s00420-012-0838-5
- 94. Evanoff BA, Bohr PC, Wolf LD. Effects of a participatory ergonomics team among hospital orderlies. Am J Ind Med. 1999;35:358-365. https://doi. org/10.1002/(sici)1097-0274(199904)35:4<358::aid-ajim6>3.0.co;2-r
- 95. Faber E, Kuiper JI, Burdorf A, Miedema HS, Verhaar JA. Treatment of impingement syndrome: a systematic review of the effects on functional limitations and return to work. J Occup Rehabil. 2006;16:7-25. https://doi. org/10.1007/s10926-005-9003-2
- 96. Fagan KM, Hodgson MJ. Under-recording of work-related injuries and illnesses: an OSHA priority. J Safety Res. 2017;60:79-83. https://doi. org/10.1016/j.jsr.2016.12.002
- 97. Ferreira PH, Ferreira ML, Maher CG, Refshauge KM, Latimer J, Adams RD. The therapeutic alliance between clinicians and patients predicts outcome in chronic low back pain. *Phys Ther.* 2013;93:470-478. https://doi. org/10.2522/ptj.20120137
- 98. Feuerstein M, Huang GD, Ortiz JM, Shaw WS, Miller VI, Wood PM. Integrated case management for work-related upper-extremity disorders: impact of patient satisfaction on health and work status. J Occup Environ Med. 2003;45:803-812. https://doi.org/10.1097/01.jom.0000079091.95532.92
- 99. Franche RL, Corbière M, Lee H, Breslin FC, Hepburn CG. The Readiness for Return-to-Work (RRTW) scale: development and validation of a self-report staging scale in lost-time claimants with musculoskeletal disorders. J Occup Rehabil. 2007;17:450-472. https://doi.org/10.1007/s10926-007-9097-9
- 100. Franche RL, Cullen K, Clarke J, et al. Workplace-based return-to-work interventions: a systematic review of the quantitative literature. J Occup Rehabil. 2005;15:607-631. https://doi.org/10.1007/s10926-005-8038-8
- 101. Fransen M, Woodward M, Norton R, Coggan C, Dawe M, Sheridan N. Risk factors associated with the transition from acute to chronic occupational back pain. Spine (Phila Pa 1976). 2002;27:92-98. https://doi. org/10.1097/00007632-200201010-00022
- 102. Fritz JM, George SZ. Identifying psychosocial variables in patients with acute work-related low back pain: the importance of fear-avoidance beliefs. Phys Ther. 2002;82:973-983. https://doi.org/10.1093/ptj/82.10.973
- 103. Fritz JM, Wainner RS, Hicks GE. The use of nonorganic signs and symptoms as a screening tool for return-to-work in patients with acute low back pain. Spine (Phila Pa 1976). 2000;25:1925-1931. https://doi. org/10.1097/00007632-200008010-00010
- 104. Fuentes J, Armijo-Olivo S, Funabashi M, et al. Enhanced therapeutic alliance modulates pain intensity and muscle pain sensitivity in patients with chronic low back pain: an experimental controlled study. *Phys Ther*. 2014;94:477-489. https://doi.org/10.2522/ptj.20130118
- 105. Gabel CP, Melloh M, Burkett B, Osborne J, Yelland M. The Örebro Musculoskeletal Screening Questionnaire: validation of a modified primary care

musculoskeletal screening tool in an acute work injured population. *Man Ther*. 2012;17:554-565. https://doi.org/10.1016/j.math.2012.05.014

- 106. Gagnon CM, Stanos SP, van der Ende G, Rader LR, Harden RN. Treatment outcomes for workers compensation patients in a US-based interdisciplinary pain management program. *Pain Pract*. 2013;13:282-288. https://doi. org/10.1111/j.1533-2500.2012.00586.x
- **107.** Galusha J. Managing volatility in catastrophic and medically complex cases. Available at: https://www.irmi.com/articles/expert-commentary/managing-volatility-in-catastrophic-and-medically-complex-cases. Accessed March 2, 2021.
- 108. Ganesh S, Chhabra D, Kumari N. The effectiveness of rehabilitation on pain-free farming in agriculture workers with low back pain in India. Work. 2016;55:399-411. https://doi.org/10.3233/WOR-162403
- 109. Gatchel RJ, Mayer TG, Theodore BR. The pain disability questionnaire: relationship to one-year functional and psychosocial rehabilitation outcomes. J Occup Rehabil. 2006;16:75-94. https://doi.org/10.1007/ s10926-005-9005-0
- 110. Gauthier N, Sullivan MJ, Adams H, Stanish WD, Thibault P. Investigating risk factors for chronicity: the importance of distinguishing between return-to-work status and self-report measures of disability. *J Occup Environ Med*. 2006;48:312-318. https://doi.org/10.1097/01. jom.0000184870.81120.49
- 111. George SZ, Beneciuk JM, Lentz TA, et al. Optimal Screening for Prediction of Referral and Outcome (OSPRO) for musculoskeletal pain conditions: results from the validation cohort. J Orthop Sports Phys Ther. 2018;48:460-475. https://doi.org/10.2519/jospt.2018.7811
- 112. Gismervik SØ, Aasdahl L, Vasseljen O, et al. Inpatient multimodal occupational rehabilitation reduces sickness absence among individuals with musculoskeletal and common mental health disorders: a randomized clinical trial. Scand J Work Environ Health. 2020;46:364-372. https://doi. org/10.5271/sjweh.3882
- 113. Godges JJ, Anger MA, Zimmerman G, Delitto A. Effects of education on return-to-work status for people with fear-avoidance beliefs and acute low back pain. *Phys Ther*. 2008;88:231-239. https://doi.org/10.2522/ ptj.20050121
- 114. Gouin MM, Coutu MF, Durand MJ. Return-to-work success despite conflicts: an exploration of decision-making during a work rehabilitation program. *Disabil Rehabil*. 2019;41:523-533. https://doi.org/10.1080/0963 8288.2017.1400592
- 115. Gouttebarge V, Kuijer PP, Wind H, van Duivenbooden C, Sluiter JK, Frings-Dresen MH. Criterion-related validity of functional capacity evaluation lifting tests on future work disability risk and return to work in the construction industry. *Occup Environ Med*. 2009;66:657-663. https://doi. org/10.1136/oem.2008.042903
- 116. Gouttebarge V, Wind H, Kuijer PP, Sluiter JK, Frings-Dresen MH. Construct validity of functional capacity evaluation lifting tests in construction workers on sick leave as a result of musculoskeletal disorders. Arch Phys Med Rehabil. 2009;90:302-308. https://doi.org/10.1016/j.apmr.2008.07.020
- 117. Gram B, Holtermann A, Bültmann U, Sjøgaard G, Søgaard K. Does an exercise intervention improving aerobic capacity among construction workers also improve musculoskeletal pain, work ability, productivity, perceived physical exertion, and sick leave? A randomized controlled trial. J Occup Environ Med. 2012;54:1520-1526. https://doi.org/10.1097/ JOM.0b013e318266484a
- 118. Gray H, Howe T. Physiotherapists' assessment and management of psychosocial factors (Yellow and Blue Flags) in individuals with back pain. *Phys Ther Rev.* 2013;18:379-394. https://doi.org/10.1179/1743288X1 3Y.0000000096
- 119. Gross DP. Are functional capacity evaluations affected by the patient's

pain? Curr Pain Headache Rep. 2006;10:107-113. https://doi.org/10.1007/ s11916-006-0021-3

- 120. Gross DP, Asante AK, Miciak M, et al. Are performance-based functional assessments superior to semistructured interviews for enhancing returnto-work outcomes? Arch Phys Med Rehabil. 2014;95:807-815.e1. https:// doi.org/10.1016/j.apmr.2014.01.017
- 121. Gross DP, Asante AK, Miciak M, et al. A cluster randomized clinical trial comparing functional capacity evaluation and functional interviewing as components of occupational rehabilitation programs. *J Occup Rehabil.* 2014;24:617-630. https://doi.org/10.1007/s10926-013-9491-4
- 122. Gross DP, Battié MC. Does functional capacity evaluation predict recovery in workers' compensation claimants with upper extremity disorders? Occup Environ Med. 2006;63:404-410. https://doi.org/10.1136/ oem.2005.020446
- 123. Gross DP, Battié MC. Functional capacity evaluation performance does not predict sustained return to work in claimants with chronic back pain. J Occup Rehabil. 2005;15:285-294. https://doi.org/10.1007/s10926-005-5937-7
- 124. Gross DP, Battié MC. The prognostic value of Functional Capacity Evaluation in patients with chronic low back pain: part 2: sustained recovery. Spine (Phila Pa 1976). 2004;29:920-924. https://doi. org/10.1097/00007632-200404150-00020
- 125. Gross DP, Battié MC. Recovery expectations predict recovery in workers with back pain but not other musculoskeletal conditions. J Spinal Disord Tech. 2010;23:451-456. https://doi.org/10.1097/BSD.0b013e3181d1e633
- 126. Gross DP, Battié MC. Reliability of safe maximum lifting determinations of a functional capacity evaluation. *Phys Ther*. 2002;82:364-371. https://doi. org/10.1093/ptj/82.4.364
- 127. Gross DP, Battié MC, Asante A. Development and validation of a shortform Functional Capacity Evaluation for use in claimants with low back disorders. J Occup Rehabil. 2006;16:53-62. https://doi.org/10.1007/ s10926-005-9008-x
- 128. Gross DP, Battié MC, Asante AK. Evaluation of a short-form Functional Capacity Evaluation: less may be best. J Occup Rehabil. 2007;17:422-435. https://doi.org/10.1007/s10926-007-9087-y
- 129. Gross DP, Battié MC, Cassidy JD. The prognostic value of Functional Capacity Evaluation in patients with chronic low back pain: part 1: timely return to work. Spine (Phila Pa 1976). 2004;29:914-919. https://doi. org/10.1097/00007632-200404150-00019
- 130. Gross DP, Haws C, Niemeläinen R. What is the rate of functional improvement during occupational rehabilitation in workers' compensation claimants? *J Occup Rehabil*. 2012;22:292-300. https://doi.org/10.1007/s10926-011-9346-9
- 131. Gross DP, Park J, Rayani F, Norris CM, Esmail S. Motivational interviewing improves sustainable return to work in injured workers after rehabilitation: a cluster randomized controlled trial. Arch Phys Med Rehabil. 2017;98:2355-2363. https://doi.org/10.1016/j.apmr.2017.06.003
- 132. Grossi G, Soares JJF, Ängeslevä J, Perski A. Psychosocial correlates of long-term sick-leave among patients with musculoskeletal pain. *Pain*. 1999;80:607-620. https://doi.org/10.1016/S0304-3959(98)00253-X
- **133.** Haahr JP, Andersen JH. Prognostic factors in lateral epicondylitis: a randomized trial with one-year follow-up in 266 new cases treated with minimal occupational intervention or the usual approach in general practice. *Rheumatology* (Oxford). 2003;42:1216-1225. https://doi.org/10.1093/rheumatology/keg360
- 134. Hagen EM, Eriksen HR, Ursin H. Does early intervention with a light mobilization program reduce long-term sick leave for low back pain? Spine (Phila Pa 1976). 2000;25:1973-1976. https://doi. org/10.1097/00007632-200008010-00017
- 135. Haldorsen EM, Grasdal AL, Skouen JS, Risa AE, Kronholm K, Ursin H.

Is there a right treatment for a particular patient group? Comparison of ordinary treatment, light multidisciplinary treatment, and extensive multidisciplinary treatment for long-term sick-listed employees with musculoskeletal pain. *Pain*. 2002;95:49-63. https://doi.org/10.1016/s0304-3959(01)00374-8

- 136. Hall AM, Ferreira PH, Maher CG, Latimer J, Ferreira ML. The influence of the therapist-patient relationship on treatment outcome in physical rehabilitation: a systematic review. *Phys Ther*. 2010;90:1099-1110. https://doi. org/10.2522/ptj.20090245
- 137. Hankins AB, Reid CA. Development and validation of a clinical prediction rule of the return-to-work status of injured employees in Minnesota. J Occup Rehabil. 2015;25:599-616. https://doi.org/10.1007/s10926-015-9568-3
- 138. Hara KW, Bjorngaard JH, Brage S, et al. Randomized controlled trial of adding telephone follow-up to an occupational rehabilitation program to increase work participation. J Occup Rehabil. 2018;28:265-278. https:// doi.org/10.1007/s10926-017-9711-4
- 139. Haraldsson P, Jonker D, Strengbom E, Areskoug-Josefsson K. Structured Multidisciplinary work Evaluation Tool: development and validation of a multidisciplinary work questionnaire. Work. 2016;55:883-891. https://doi. org/10.3233/WOR-162454
- 140. Hartzell MM, Mayer TG, Asih S, Neblett R, Gatchel RJ. Evaluation of functional restoration outcomes for chronic disabling occupational cervical disorders. *J Occup Environ Med*. 2014;56:959-964. https://doi. org/10.1097/JOM.00000000000204
- 141. Hazard RG, Reid S, Haugh LD, McFarlane G. A controlled trial of an educational pamphlet to prevent disability after occupational low back injury. Spine (Phila Pa 1976). 2000;25:1419-1423. https://doi. org/10.1097/00007632-200006010-00015
- **142.** Heathcote K, Wullschleger M, Sun J. The effectiveness of multi-dimensional resilience rehabilitation programs after traumatic physical injuries: a systematic review and meta-analysis. *Disabil Rehabil*. 2019;41:2865-2880. https://doi.org/10.1080/09638288.2018.1479780
- 143. Hebert JS, Ashworth NL. Predictors of return to work following traumatic work-related lower extremity amputation. *Disabil Rehabil*. 2006;28:613-618. https://doi.org/10.1080/09638280500265219
- 144. Hegewald J, Wegewitz UE, Euler U, et al. Interventions to support return to work for people with coronary heart disease. *Cochrane Database Syst Rev.* 2019;3:CD010748. https://doi.org/10.1002/14651858.CD010748.pub2
- 145. Heinrich J, Anema JR, de Vroome EM, Blatter BM. Effectiveness of physical training for self-employed persons with musculoskeletal disorders: a randomized controlled trial. *BMC Public Health*. 2009;9:200. https://doi. org/10.1186/1471-2458-9-200
- 146. Heymans MW, Anema JR, van Buuren S, Knol DL, van Mechelen W, de Vet HC. Return to work in a cohort of low back pain patients: development and validation of a clinical prediction rule. *J Occup Rehabil*. 2009;19:155-165. https://doi.org/10.1007/s10926-009-9166-3
- 147. Heymans MW, de Vet HC, Bongers PM, Knol DL, Koes BW, van Mechelen W. The effectiveness of high-intensity versus low-intensity back schools in an occupational setting: a pragmatic randomized controlled trial. *Spine (Phila Pa 1976)*. 2006;31:1075-1082. https://doi.org/10.1097/01. brs.0000216443.46783.4d
- 148. Heymans MW, de Vet HC, Knol DL, Bongers PM, Koes BW, van Mechelen W. Workers' beliefs and expectations affect return to work over 12 months. J Occup Rehabil. 2006;16:685-695. https://doi.org/10.1007/ s10926-006-9058-8
- 149. Heymans MW, Ford JJ, McMeeken JM, Chan A, de Vet HC, van Mechelen W. Exploring the contribution of patient-reported and clinician based variables for the prediction of low back work status. J Occup Rehabil. 2007;17:383-397. https://doi.org/10.1007/s10926-007-9084-1

RESTRICTED WORK PARTICIPATION: CLINICAL PRACTICE GUIDELINES

- 150. Hirth MJ, Bennett K, Mah E, et al. Early return to work and improved range of motion with modified relative motion splinting: a retrospective comparison with immobilization splinting for zones V and VI extensor tendon repairs. *Hand Ther*. 2011;16:86-94. https://doi.org/10.1258/ht.2011.011012
- 151. Hlobil H, Staal JB, Spoelstra M, Ariens GA, Smid T, van Mechelen W. Effectiveness of a return-to-work intervention for subacute low-back pain. *Scand J Work Environ Health*. 2005;31:249-257. https://doi.org/10.5271/ sjweh.880
- 152. Hlobil H, Staal JB, Twisk J, et al. The effects of a graded activity intervention for low back pain in occupational health on sick leave, functional status and pain: 12-month results of a randomized controlled trial. *J Occup Rehabil*. 2005;15:569-580. https://doi.org/10.1007/s10926-005-8035-y
- 153. Hlobil H, Uegaki K, Staal JB, de Bruyne MC, Smid T, van Mechelen W. Substantial sick-leave costs savings due to a graded activity intervention for workers with non-specific sub-acute low back pain. *Eur Spine J.* 2007;16:919-924. https://doi.org/10.1007/s00586-006-0283-9
- 154. Holden J, Davidson M, Tam J. Can the Fear-Avoidance Beliefs Questionnaire predict work status in people with work-related musculoskeletal disorders? J Back Musculoskelet Rehabil. 2010;23:201-208. https://doi. org/10.3233/BMR-2010-0268
- 155. Hoosain M, de Klerk S, Burger M. Workplace-based rehabilitation of upper limb conditions: a systematic review. J Occup Rehabil. 2019;29:175-193. https://doi.org/10.1007/s10926-018-9777-7
- 156. Hou WH, Chi CC, Lo HL, Chou YY, Kuo KN, Chuang HY. Vocational rehabilitation for enhancing return-to-work in workers with traumatic upper limb injuries. *Cochrane Database Syst Rev.* 2017;12:CD010002. https://doi. org/10.1002/14651858.CD010002.pub3
- 157. Hou WH, Tsauo JY, Lin CH, Liang HW, Du CL. Worker's compensation and return-to-work following orthopaedic injury to extremities. J Rehabil Med. 2008;40:440-445. https://doi.org/10.2340/16501977-0194
- 158. Houben RM, Ostelo RW, Vlaeyen JW, Wolters PM, Peters M, Stomp-van den Berg SG. Health care providers' orientations towards common low back pain predict perceived harmfulness of physical activities and recommendations regarding return to normal activity. *Eur J Pain*. 2005;9:173-183. https://doi.org/10.1016/j.ejpain.2004.05.002
- 159. Hoving JL, Broekhuizen ML, Frings-Dresen MH. Return to work of breast cancer survivors: a systematic review of intervention studies. *BMC Cancer*. 2009;9:117. https://doi.org/10.1186/1471-2407-9-117
- 160. Hunt DG, Zuberbier OA, Kozlowski AJ, et al. Are components of a comprehensive medical assessment predictive of work disability after an episode of occupational low back trouble? Spine (Phila Pa 1976). 2002;27:2715-2719. https://doi.org/10.1097/00007632-200212010-00011
- 161. IJzelenberg H, Meerding WJ, Burdorf A. Effectiveness of a back pain prevention program: a cluster randomized controlled trial in an occupational setting. Spine (Phila Pa 1976). 2007;32:711-719. https://doi.org/10.1097/01. brs.0000259072.14859.d9
- 162. Ikezawa Y, Battié MC, Beach J, Gross D. Do clinicians working within the same context make consistent return-to-work recommendations? J Occup Rehabil. 2010;20:367-377. https://doi.org/10.1007/s10926-010-9230-z
- 163. Iles RA, Sheehan LR, Gosling CM. Assessment of a new tool to improve case manager identification of delayed return to work in the first two weeks of a workers' compensation claim. *Clin Rehabil*. 2020;34:656-666. https://doi.org/10.1177/0269215520911417
- 164. Insurance Information Institute. Facts + statistics: workplace safety/ workers comp. Available at: https://www.iii.org/fact-statistic/facts-statistics-workplace-safety-workers-comp#Top%2010%20Private%20 Industry%20Occupations%20With%20The%20Largest%20Number%20 Of%20Injuries%20And%20IIInesses,%202019%20(1). Accessed April 10, 2021.

- 165. Jensen AG. A two-year follow-up on a program theory of return to work intervention. Work. 2013;44:165-175. https://doi.org/10.3233/WOR-121497
- 166. Jensen C, Jensen OK, Christiansen DH, Nielsen CV. One-year follow-up in employees sick-listed because of low back pain: randomized clinical trial comparing multidisciplinary and brief intervention. *Spine (Phila Pa 1976)*. 2011;36:1180-1189. https://doi.org/10.1097/BRS.0b013e3181eba711
- 167. Jensen C, Nielsen CV, Jensen OK, Petersen KD. Cost-effectiveness and cost-benefit analyses of a multidisciplinary intervention compared with a brief intervention to facilitate return to work in sick-listed patients with low back pain. Spine (Phila Pa 1976). 2013;38:1059-1067. https://doi. org/10.1097/BRS.0b013e31828ca0af
- 168. Jensen IB, Bergström G, Ljungquist T, Bodin L. A 3-year follow-up of a multidisciplinary rehabilitation programme for back and neck pain. *Pain*. 2005;115:273-283. https://doi.org/10.1016/j.pain.2005.03.005
- 169. Jousset N, Fanello S, Bontoux L, et al. Effects of functional restoration versus 3 hours per week physical therapy: a randomized controlled study. *Spine (Phila Pa 1976)*. 2004;29:487-493; discussion 494. https://doi. org/10.1097/01.brs.0000102320.35490.43
- 170. Joy JM, Lowy J, Mansoor JK. Increased pain tolerance as an indicator of return to work in low-back injuries after work hardening. Am J Occup Ther. 2001;55:200-205. https://doi.org/10.5014/ajot.55.2.200
- 171. Kaech Moll VM, Escorpizo R, Portmann Bergamaschi R, Finger ME. Validation of the Comprehensive ICF Core Set for vocational rehabilitation from the perspective of physical therapists: international Delphi survey. *Phys Ther.* 2016;96:1262-1275. https://doi.org/10.2522/ptj.20150365
- 172. Kajiki S, Izumi H, Hayashida K, Kusumoto A, Nagata T, Mori K. A randomized controlled trial of the effect of participatory ergonomic low back pain training on workplace improvement. *J Occup Health*. 2017;59:256-266. https://doi.org/10.1539/joh.16-0244-0A
- 173. Kapoor S, Shaw WS, Pransky G, Patterson W. Initial patient and clinician expectations of return to work after acute onset of work-related low back pain. J Occup Environ Med. 2006;48:1173-1180. https://doi. org/10.1097/01.jom.0000243401.22301.5e
- 174. Karjalainen K, Malmivaara A, Mutanen P, Roine R, Hurri H, Pohjolainen T. Mini-intervention for subacute low back pain: two-year follow-up and modifiers of effectiveness. Spine (Phila Pa 1976). 2004;29:1069-1076. https:// doi.org/10.1097/00007632-200405150-00004
- 175. Karjalainen K, Malmivaara A, van Tulder M, et al. Multidisciplinary biopsychosocial rehabilitation for subacute low back pain in working-age adults: a systematic review within the framework of the Cochrane Collaboration Back Review Group. Spine (Phila Pa 1976). 2001;26:262-269. https://doi. org/10.1097/00007632-200102010-00011
- 176. Karjalainen KA, Malmivaara A, van Tulder MW, et al. Multidisciplinary biopsychosocial rehabilitation for subacute low back pain among working age adults. *Cochrane Database Syst Rev.* 2003:CD002193. https://doi. org/10.1002/14651858.CD002193
- 177. Keeney BJ, Turner JA, Fulton-Kehoe D, Wickizer TM, Chan KC, Franklin GM. Early predictors of occupational back reinjury: results from a prospective study of workers in Washington State. *Spine (Phila Pa 1976)*. 2013;38:178-187. https://doi.org/10.1097/BRS.0b013e318266187d
- 178. Kendall NAS, Linton SJ, Main CJ. Guide to Assessing Psychosocial Yellow Flags in Acute Low Back Pain: Risk Factors for Long-Term Disability and Work Loss. Wellington, New Zealand: Accident Compensation Corporation; 1997.
- 179. Ketelaar SM, Schaafsma FG, Geldof MF, et al. Employees' perceptions of social norms as a result of implementing the participatory approach at supervisor level: results of a randomized controlled trial. *J Occup Rehabil*. 2017;27:319-328. https://doi.org/10.1007/s10926-016-9659-9

180. Keyes KB, Wickizer TM, Franklin G. Two-year health and employment

outcomes among injured workers enrolled in the Washington State Managed Care Pilot Project. *Am J Ind Med.* 2001;40:619-626. https://doi.org/10.1002/ajim.10001

- 181. Khan F, Ng L, Turner-Stokes L. Effectiveness of vocational rehabilitation intervention on the return to work and employment of persons with multiple sclerosis. *Cochrane Database Syst Rev.* 2009:CD007256. https://doi. org/10.1002/14651858.CD007256.pub2
- 182. Kilgour E, Kosny A, McKenzie D, Collie A. Healing or harming? Healthcare provider interactions with injured workers and insurers in workers' compensation systems. *J Occup Rehabil*. 2015;25:220-239. https://doi. org/10.1007/s10926-014-9521-x
- 183. Kinnunen U, Nätti J. Work ability score and future work ability as predictors of register-based disability pension and long-term sickness absence: a three-year follow-up study. Scand J Public Health. 2018;46:321-330. https://doi.org/10.1177/1403494817745190
- 184. Kirsh B, McKee P. The needs and experiences of injured workers: a participatory research study. Work. 2003;21:221-231.
- 185. Kishino ND, Polatin PB, Brewer S, Hoffman K. Long-term effectiveness of combined spine surgery and functional restoration: a prospective study. *J Occup Rehabil*. 2000;10:235-239. https://doi. org/10.1023/A:1026670503948
- 186. Kool J, Bachmann S, Oesch P, et al. Function-centered rehabilitation increases work days in patients with nonacute nonspecific low back pain: 1-year results from a randomized controlled trial. Arch Phys Med Rehabil. 2007;88:1089-1094. https://doi.org/10.1016/j.apmr.2007.05.022
- 187. Kool JP, Oesch PR, Bachmann S, et al. Increasing days at work using function-centered rehabilitation in nonacute nonspecific low back pain: a randomized controlled trial. Arch Phys Med Rehabil. 2005;86:857-864. https://doi.org/10.1016/j.apmr.2004.10.044
- 188. Kuijer W, Brouwer S, Reneman MF, et al. Matching FCE activities and work demands: an explorative study. J Occup Rehabil. 2006;16:469-483. https://doi.org/10.1007/s10926-006-9027-2
- 189. Kuijpers T, van der Windt DA, van der Heijden GJ, Twisk JW, Vergouwe Y, Bouter LM. A prediction rule for shoulder pain related sick leave: a prospective cohort study. *BMC Musculoskelet Disord*. 2006;7:97. https://doi. org/10.1186/1471-2474-7-97
- 190. Kvam L, Vik K, Eide AH. Importance of participation in major life areas matters for return to work. J Occup Rehabil. 2015;25:368-377. https://doi. org/10.1007/s10926-014-9545-2
- 191. Lambeek LC, Bosmans JE, Van Royen BJ, Van Tulder MW, Van Mechelen W, Anema JR. Effect of integrated care for sick listed patients with chronic low back pain: economic evaluation alongside a randomised controlled trial. *BMJ*. 2010;341:c6414. https://doi.org/10.1136/bmj.c6414
- 192. Lambeek LC, van Mechelen W, Buijs PC, Loisel P, Anema JR. An integrated care program to prevent work disability due to chronic low back pain: a process evaluation within a randomized controlled trial. BMC Musculoskelet Disord. 2009;10:147. https://doi.org/10.1186/1471-2474-10-147
- 193. Lambeek LC, van Mechelen W, Knol DL, Loisel P, Anema JR. Randomised controlled trial of integrated care to reduce disability from chronic low back pain in working and private life. *BMJ*. 2010;340:c1035. https://doi. org/10.1136/bmj.c1035
- 194. Lechner DE, Page JJ, Sheffield G. Predictive validity of a Functional Capacity Evaluation: the Physical Work Performance Evaluation. Work. 2008;31:21-25.
- **195.** Leigh JP. Economic burden of occupational injury and illness in the United States. *Milbank Q*. 2011;89:728-772. https://doi. org/10.1111/j.1468-0009.2011.00648.x
- **196.** Lemstra M, Olszynski WP, Enright W. The sensitivity and specificity of functional capacity evaluations in determining maximal effort: a

randomized trial. Spine (Phila Pa 1976). 2004;29:953-959. https://doi. org/10.1097/00007632-200405010-00002

- 197. Leon L, Jover JA, Candelas G, et al. Effectiveness of an early cognitive-behavioral treatment in patients with work disability due to musculoskeletal disorders. Arthritis Rheum. 2009;61:996-1003. https://doi.org/10.1002/ art.24609
- 198. Li EJ, Li-Tsang CW, Lam CS, Hui KY, Chan CC. The effect of a "training on work readiness" program for workers with musculoskeletal injuries: a randomized control trial (RCT) study. J Occup Rehabil. 2006;16:529-541. https://doi.org/10.1007/s10926-006-9034-3
- 199. Liberty Mutual Insurance Company. 2019 Workplace Safety Index: the top 10 causes of disabling injuries at work. Available at: https://viewpoint. libertymutualgroup.com/article/top-10-causes-disabling-injuries-atwork-2019/. Accessed February 18, 2021.
- 200. Linton SJ, Boersma K, Jansson M, Svärd L, Botvalde M. The effects of cognitive-behavioral and physical therapy preventive interventions on pain-related sick leave: a randomized controlled trial. *Clin J Pain*. 2005;21:109-119. https://doi.org/10.1097/00002508-200503000-00001
- 201. Lipscomb HJ, Nolan J, Patterson D, Sticca V, Myers DJ. Safety, incentives, and the reporting of work-related injuries among union carpenters: "you're pretty much screwed if you get hurt at work". Am J Ind Med. 2013;56:389-399. https://doi.org/10.1002/ajim.22128
- 202. Lipscomb HJ, Schoenfisch AL, Cameron W. Non-reporting of work injuries and aspects of jobsite safety climate and behavioral-based safety elements among carpenters in Washington State. Am J Ind Med. 2015;58:411-421. https://doi.org/10.1002/ajim.22425
- 203. Loisel P, Durand MJ, Berthelette D, et al. Disability prevention: new paradigm for the management of occupational back pain. Dis Manag Health Outcomes. 2001;9:351-360. https://doi. org/10.2165/00115677-200109070-00001
- 204. Loisel P, Falardeau M, Baril R, et al. The values underlying team decision-making in work rehabilitation for musculoskeletal disorders. *Disabil Rehabil*. 2005;27:561-569. https://doi.org/10.1080/09638280400018502
- 205. Loisel P, Gosselin L, Durand P, Lemaire J, Poitras S, Abenhaim L. Implementation of a participatory ergonomics program in the rehabilitation of workers suffering from subacute back pain. *Appl Ergon*. 2001;32:53-60. https://doi.org/10.1016/s0003-6870(00)00038-7
- 206. Loisel P, Lemaire J, Poitras S, et al. Cost-benefit and cost-effectiveness analysis of a disability prevention model for back pain management: a six year follow up study. Occup Environ Med. 2002;59:807-815. https://doi. org/10.1136/oem.59.12.807
- 207. Lötters FJ, Foets M, Burdorf A. Work and health, a blind spot in curative healthcare? A pilot study. J Occup Rehabil. 2011;21:304-312. https://doi. org/10.1007/s10926-010-9271-3
- 208. Lydell M, Grahn B, Månsson J, Baigi A, Marklund B. Predictive factors of sustained return to work for persons with musculoskeletal disorders who participated in rehabilitation. Work. 2009;33:317-328. https://doi. org/10.3233/WOR-2009-0879
- 209. Macedo AM, Oakley SP, Panayi GS, Kirkham BW. Functional and work outcomes improve in patients with rheumatoid arthritis who receive targeted, comprehensive occupational therapy. Arthritis Rheum. 2009;61:1522-1530. https://doi.org/10.1002/art.24563
- 210. Marchand GH, Myhre K, Leivseth G, et al. Change in pain, disability and influence of fear-avoidance in a work-focused intervention on neck and back pain: a randomized controlled trial. *BMC Musculoskelet Disord*. 2015;16:94. https://doi.org/10.1186/s12891-015-0553-y
- 211. Margison DA, French DJ. Predicting treatment failure in the subacute injury phase using the Örebro Musculoskeletal Pain Questionnaire: an observational prospective study in a workers' compensation sys-

tem. J Occup Environ Med. 2007;49:59-67. https://doi.org/10.1097/ JOM.0b013e31802db51e

- 212. Marhold C, Linton SJ, Melin L. A cognitive-behavioral return-to-work program: effects on pain patients with a history of long-term versus short-term sick leave. *Pain*. 2001;91:155-163. https://doi.org/10.1016/ s0304-3959(00)00431-0
- 213. Marin TJ, Van Eerd D, Irvin E, et al. Multidisciplinary biopsychosocial rehabilitation for subacute low back pain. *Cochrane Database Syst Rev.* 2017;6:CD002193. https://doi.org/10.1002/14651858.CD002193.pub2
- 214. Martimo KP, Shiri R, Miranda H, Ketola R, Varonen H, Viikari-Juntura E. Effectiveness of an ergonomic intervention on the productivity of workers with upper-extremity disorders – a randomized controlled trial. Scand J Work Environ Health. 2010;36:25-33. https://doi.org/10.5271/sjweh.2880
- 215. Martin DJ, Garske JP, Davis MK. Relation of the therapeutic alliance with outcome and other variables: a meta-analytic review. J Consult Clin Psychol. 2000;68:438-450. https://doi.org/10.1037/0022-006X.68.3.438
- 216. Matheson LN, Isernhagen SJ, Hart DL. Relationships among lifting ability, grip force, and return to work. *Phys Ther*. 2002;82:249-256. https://doi. org/10.1093/pti/82.3.249
- 217. Mayer TG, Anagnostis C, Gatchel RJ, Evans T. Impact of functional restoration after anterior cervical fusion on chronic disability in work-related neck pain. Spine J. 2002;2:267-273. https://doi.org/10.1016/ s1529-9430(02)00208-5
- 218. Mayer TG, Choi Y, Howard KJ, Gatchel RJ. Evaluation of functional restoration outcomes for chronic disabling occupational lower extremity disorders. J Occup Environ Med. 2013;55:1489-1494. https://doi.org/10.1097/ JOM.000000000000013
- 219. McDonough CM, Harris-Hayes M, Kristensen MT, et al. Physical therapy management of older adults with hip fracture. J Orthop Sports Phys Ther. 2021;51:CPG1-CPG81. https://doi.org/10.2519/jospt.2021.0301
- 220. Meijer EM, Sluiter JK, Heyma A, Sadiraj K, Frings-Dresen MH. Cost-effectiveness of multidisciplinary treatment in sick-listed patients with upper extremity musculoskeletal disorders: a randomized, controlled trial with one-year follow-up. Int Arch Occup Environ Health. 2006;79:654-664. https://doi.org/10.1007/s00420-006-0098-3
- 221. Meyer K, Fransen J, Huwiler H, Uebelhart D, Klipstein A. Feasibility and results of a randomised pilot-study of a work rehabilitation programme. *J Back Musculoskelet Rehabil*. 2005;18:67-78. https://doi.org/10.3233/ BMR-2005-183-403
- 222. Michel C, Guêné V, Michon E, Roquelaure Y, Petit A. Return to work after rehabilitation in chronic low back pain workers. Does the interprofessional collaboration work? J Interprof Care. 2018;32:521-524. https://doi.org/10. 1080/13561820.2018.1450231
- **223.** Milidonis MK, Greene BL. The impact of function on work status for community dwelling disabled persons with arthritis: an analysis of the National Health Interview Survey Disability Supplement. *Work*. 2005;24:71-76.
- 224. Mitchell D, Hancock E, Alexander L. An investigation of the inter-rater reliability of the Valpar Joule functional capacity evaluation in healthy adults. *Work*. 2015;53:337-345. https://doi.org/10.3233/WOR-152154
- 225. Mngoma N, Corbière M, Stevenson J. Pain profiles and psychosocial distress symptoms in workers with low back pain. *Physiother Can*. 2008;60:239-245. https://doi.org/10.3138/physio.60.3.239
- 226. Molde Hagen E, Grasdal A, Eriksen HR. Does early intervention with a light mobilization program reduce long-term sick leave for low back pain: a 3-year follow-up study. Spine (Phila Pa 1976). 2003;28:2309-2315; discussion 2316. https://doi.org/10.1097/01.BRS.0000085817.33211.3F
- **227.** Moll LT, Jensen OK, Schiøttz-Christensen B, et al. Return to work in employees on sick leave due to neck or shoulder pain: a randomized clinical trial comparing multidisciplinary and brief intervention with one-year

register-based follow-up. J Occup Rehabil. 2018;28:346-356. https://doi. org/10.1007/s10926-017-9727-9

- 228. Momsen AH, Stapelfeldt CM, Nielsen CV, et al. Effects of a randomized controlled intervention trial on return to work and health care utilization after long-term sickness absence. *BMC Public Health*. 2016;16:1149. https://doi.org/10.1186/s12889-016-3812-4
- **229.** Moore JH, McMillian DJ, Rosenthal MD, Weishaar MD. Risk determination for patients with direct access to physical therapy in military health care facilities. *J Orthop Sports Phys Ther.* 2005;35:674-678. https://doi.org/10.2519/jospt.2005.35.10.674
- 230. Morag I, Luria G. A framework for performing workplace hazard and risk analysis: a participative ergonomics approach. *Ergonomics*. 2013;56:1086-1100. https://doi.org/10.1080/00140139.2013.790484
- 231. Moshe S, Izhaki R, Chodick G, et al. Predictors of return to work with upper limb disorders. Occup Med (Lond). 2015;65:564-569. https://doi. org/10.1093/occmed/kqv100
- 232. Muenchberger H, Kendall E, Grimbeek P, Gee T. Clinical utility of predictors of return-to-work outcome following work-related musculoskeletal injury. J Occup Rehabil. 2008;18:190-206. https://doi.org/10.1007/ s10926-007-9113-0
- 233. Myhre K, Marchand GH, Leivseth G, et al. The effect of work-focused rehabilitation among patients with neck and back pain: a randomized controlled trial. Spine (Phila Pa 1976). 2014;39:1999-2006. https://doi. org/10.1097/BRS.000000000000610
- 234. National Institute for Occupational Safety and Health. Burden, need, and impact: how NIOSH identifies research priorities: burden, need, and impact. Available at: https://www.cdc.gov/niosh/programs/bni.html. Accessed April 11, 2021.
- **235.** National Safety Council. Work injury costs. Available at: https://injuryfacts.nsc.org/work/costs/work-injury-costs/. Accessed July 3, 2021.
- 236. Nemes D, Amaricai E, Tanase D, Popa D, Catan L, Andrei D. Physical therapy vs. medical treatment of musculoskeletal disorders in dentistry – a randomised prospective study. Ann Agric Environ Med. 2013;20:301-306.
- 237. Nicholas MK, Linton SJ, Watson PJ, Main CJ, "Decade of the Flags" Working Group. Early identification and management of psychological risk factors ("yellow flags") in patients with low back pain: a reappraisal. *Phys Ther.* 2011;91:737-753. https://doi.org/10.2522/ptj.20100224
- 238. Nilsson P, Baigi A, Swärd L, Möller M, Månsson J. Lateral epicondylalgia: a structured programme better than corticosteroids and NSAID. Scand J Occup Ther. 2012;19:404-410. https://doi.org/10.3109/11038128.2011.620 983
- 239. Norbye AD, Omdal AV, Nygaard ME, Romild U, Eldøen G, Midgard R. Do patients with chronic low back pain benefit from early intervention regarding absence from work? A randomized, controlled, single-center pilot study. *Spine (Phila Pa 1976)*. 2016;41:E1257-E1264. https://doi.org/10.1097/BRS.00000000001878
- 240. Norlund A, Ropponen A, Alexanderson K. Multidisciplinary interventions: review of studies of return to work after rehabilitation for low back pain. J Rehabil Med. 2009;41:115-121. https://doi.org/10.2340/16501977-0297
- 241. Notenborner A, Groothoff JW, van Rhenen W, Roelen CA. Associations of work ability with frequent and long-term sickness absence. Occup Med (Lond). 2015;65:373-379. https://doi.org/10.1093/occmed/kqv052
- 242. Ntsiea MV, Van Aswegen H, Lord S, Olorunju SS. The effect of a workplace intervention programme on return to work after stroke: a randomised controlled trial. *Clin Rehabil.* 2015;29:663-673. https://doi. org/10.1177/0269215514554241
- **243.** Nurminen E, Malmivaara A, Ilmarinen J, et al. Effectiveness of a worksite exercise program with respect to perceived work ability and sick leaves among women with physical work. *Scand J Work Environ Health*.

2002;28:85-93. https://doi.org/10.5271/sjweh.652

- 244. Odeen M, Ihlebaek C, Indahl A, Wormgoor ME, Lie SA, Eriksen HR. Effect of peer-based low back pain information and reassurance at the workplace on sick leave: a cluster randomized trial. *J Occup Rehabil*. 2013;23:209-219. https://doi.org/10.1007/s10926-013-9451-z
- **245.** ODG by MCG. Return-to-work guidelines/modeling. Available at: https:// www.mcg.com/odg/workers-comp-guidelines/workers-compensation-solutions/return-work-guidelines-modeling/. Accessed February 21, 2021.
- **246.** Ojha HA, Snyder RS, Davenport TE. Direct access compared with referred physical therapy episodes of care: a systematic review. *Phys Ther*. 2014;94:14-30. https://doi.org/10.2522/ptj.20130096
- 247. O'Leary P, Boden LI, Seabury SA, Ozonoff A, Scherer E. Workplace injuries and the take-up of Social Security disability benefits. Soc Secur Bull. 2012;72:1-17.
- 248. Oleske DM, Lavender SA, Andersson GB, Kwasny MM. Are back supports plus education more effective than education alone in promoting recovery from low back pain? Results from a randomized clinical trial. Spine (Phila Pa 1976). 2007;32:2050-2057. https://doi.org/10.1097/BRS.0b013e3181453fcc
- 249. Olsson A, Erlandsson LK, Håkansson C. The occupation-based intervention REDO™-10: long-term impact on work ability for women at risk for or on sick leave. Scand J Occup Ther. 2020;27:47-55. https://doi.org/10.1080/ 11038128.2019.1614215
- 250. Oude Hengel KM, Blatter BM, van der Molen HF, Bongers PM, van der Beek AJ. The effectiveness of a construction worksite prevention program on work ability, health, and sick leave: results from a cluster randomized controlled trial. Scand J Work Environ Health. 2013;39:456-467. https:// doi.org/10.5271/sjweh.3361
- 251. Øyeflaten I, Lie SA, Ihlebæk CM, Eriksen HR. Prognostic factors for return to work, sickness benefits, and transitions between these states: a 4-year follow-up after work-related rehabilitation. J Occup Rehabil. 2014;24:199-212. https://doi.org/10.1007/s10926-013-9466-5
- 252. Palmer KT, Harris EC, Linaker C, et al. Effectiveness of community- and workplace-based interventions to manage musculoskeletal-related sickness absence and job loss: a systematic review. *Rheumatology (Oxford)*. 2012;51:230-242. https://doi.org/10.1093/rheumatology/ker086
- 253. Palmlöf L, Skillgate E, Talbäck M, Josephson M, Vingård E, Holm LW. Poor work ability increases sickness absence over 10 years. Occup Med (Lond). 2019;69:359-365. https://doi.org/10.1093/occmed/kqz083
- 254. Pandy R. Tackling Musculoskeletal Problems: A Guide for Clinic and Workplace—Identifying Obstacles Using the Psychosocial Flags Framework [book review]. Occup Med (Lond). 2011;61:68-69. https://doi.org/10.1093/ occmed/kgq152
- 255. Park J, Esmail S, Rayani F, Norris CM, Gross DP. Motivational interviewing for workers with disabling musculoskeletal disorders: results of a cluster randomized control trial. *J Occup Rehabil.* 2018;28:252-264. https://doi. org/10.1007/s10926-017-9712-3
- 256. Park J, Roberts MR, Esmail S, Rayani F, Norris CM, Gross DP. Validation of the Readiness for Return-to-Work Scale in outpatient occupational rehabilitation in Canada. J Occup Rehabil. 2018;28:332-345. https://doi. org/10.1007/s10926-017-9721-2
- 257. Paulsen RT, Rasmussen J, Carreon LY, Andersen MØ. Return to work after surgery for lumbar disc herniation, secondary analyses from a randomized controlled trial comparing supervised rehabilitation versus home exercises. Spine J. 2020;20:41-47. https://doi.org/10.1016/j. spinee.2019.09.019
- **258.** Pedersen P, Nielsen CV, Jensen OK, Jensen C, Labriola M. Employment status five years after a randomised controlled trial comparing mul-

tidisciplinary and brief intervention in employees on sick leave due to low back pain. *Scand J Public Health*. 2018;46:383-388. https://doi. org/10.1177/1403494817722290

- 259. Phillips B, Ball C, Sackett D, et al. Oxford Centre for Evidence-Based Medicine: levels of evidence (March 2009). Available at: https://www. cebm.ox.ac.uk/resources/levels-of-evidence/oxford-centre-for-evidence-based-medicine-levels-of-evidence-march-2009. Accessed May 9, 2016.
- **260.** Poulain C, Kernéis S, Rozenberg S, Fautrel B, Bourgeois P, Foltz V. Longterm return to work after a functional restoration program for chronic lowback pain patients: a prospective study. *Eur Spine J.* 2010;19:1153-1161. https://doi.org/10.1007/s00586-010-1361-6
- 261. Poulsen OM, Aust B, Bjorner JB, et al. Effect of the Danish return-to-work program on long-term sickness absence: results from a randomized controlled trial in three municipalities. *Scand J Work Environ Health*. 2014;40:47-56. https://doi.org/10.5271/sjweh.3383
- 262. Rasmussen CD, Holtermann A, Jørgensen MB, Ørberg A, Mortensen OS, Søgaard K. A multi-faceted workplace intervention targeting low back pain was effective for physical work demands and maladaptive pain behaviours, but not for work ability and sickness absence: stepped wedge cluster randomised trial. Scand J Public Health. 2016;44:560-570. https:// doi.org/10.1177/1403494816653668
- 263. Rinaldo U, Selander J. Return to work after vocational rehabilitation for sick-listed workers with long-term back, neck and shoulder problems: a follow-up study of factors involved. Work. 2016;55:115-131. https://doi. org/10.3233/WOR-162387
- **264.** Roche G, Ponthieux A, Parot-Shinkel E, et al. Comparison of a functional restoration program with active individual physical therapy for patients with chronic low back pain: a randomized controlled trial. *Arch Phys Med Rehabil.* 2007;88:1229-1235. https://doi.org/10.1016/j.apmr.2007.07.014
- 265. Roelen CA, Heymans MW, Twisk JW, van der Klink JJ, Groothoff JW, van Rhenen W. Work Ability Index as tool to identify workers at risk of premature work exit. J Occup Rehabil. 2014;24:747-754. https://doi.org/10.1007/ s10926-014-9505-x
- 266. Roels EH, Aertgeerts B, Ramaekers D, Peers K. Hospital- and community-based interventions enhancing (re)employment for people with spinal cord injury: a systematic review. *Spinal Cord*. 2016;54:2-7. https://doi. org/10.1038/sc.2015.133
- 267. Roesler ML, Glendon AI, O'Callaghan FV. Recovering from traumatic occupational hand injury following surgery: a biopsychosocial perspective. J Occup Rehabil. 2013;23:536-546. https://doi.org/10.1007/ s10926-013-9422-4
- 268. Rosenblum K, Ross DB, Christian J. Red Herrings and Medical Overdiagnosis Drive Large-Loss Workers' Compensation Claims. Kansas City, MO: Lockton Companies; 2015.
- 269. Ross RH, Callas PW, Sargent JQ, Amick BC, Rooney T. Incorporating injured employee outcomes into physical and occupational therapists' practice: a controlled trial of the Worker-Based Outcomes Assessment System. J Occup Rehabil. 2006;16:607-629. https://doi.org/10.1007/ s10926-006-9060-1
- 270. Roy JS, MacDermid JC, Tang K, Beaton DE. Construct and predictive validity of the chronic pain grade in workers with chronic work-related upper-extremity disorders. *Clin J Pain*. 2013;29:891-897. https://doi. org/10.1097/AJP.0b013e318278d455
- 271. Saha S, Grahn B, Gerdtham UG, Stigmar K, Holmberg S, Jarl J. Structured physiotherapy including a work place intervention for patients with neck and/or back pain in primary care: an economic evaluation. *Eur J Health Econ.* 2019;20:317-327. https://doi.org/10.1007/s10198-018-1003-1
- 272. Saltychev M, Laimi K, Oksanen T, et al. Predictive factors of future

participation in rehabilitation in the working population: the Finnish public sector study. *J Rehabil Med*. 2011;43:404-410. https://doi. org/10.2340/16501977-0788

- 273. Salzwedel A, Reibis R, Heidler MD, Wegscheider K, Völler H. Determinants of return to work after multicomponent cardiac rehabilitation. *Arch Phys Med Rehabil.* 2019;100:2399-2402. https://doi.org/10.1016/j. apmr.2019.04.003
- 274. Schaafsma FG, Whelan K, van der Beek AJ, van der Es-Lambeek LC, Ojajärvi A, Verbeek JH. Physical conditioning as part of a return to work strategy to reduce sickness absence for workers with back pain. Cochrane Database Syst Rev. 2013:CD001822. https://doi.org/10.1002/14651858. CD001822.pub3
- 275. Scheman J, Covington EC, Blosser T, Green K. Effects of instructions on physical capacities outcome in a workers' compensation setting. *Pain Med*. 2000;1:116-122. https://doi.org/10.1046/j.1526-4637.2000.00016.x
- 276. Schultz IZ, Crook J, Berkowitz J, Milner R, Meloche GR. Predicting return to work after low back injury using the Psychosocial Risk for Occupational Disability instrument: a validation study. J Occup Rehabil. 2005;15:365-376. https://doi.org/10.1007/s10926-005-5943-9
- 277. Schultz IZ, Crook J, Berkowitz J, Milner R, Meloche GR, Lewis ML. A prospective study of the effectiveness of early intervention with high-risk back-injured workers—a pilot study. J Occup Rehabil. 2008;18:140-151. https://doi.org/10.1007/s10926-008-9130-7
- 278. Schultz IZ, Crook J, Meloche GR, et al. Psychosocial factors predictive of occupational low back disability: towards development of a return-to-work model. *Pain*. 2004;107:77-85. https://doi.org/10.1016/j.pain.2003.09.019
- 279. Schultz IZ, Crook JM, Berkowitz J, et al. Biopsychosocial multivariate predictive model of occupational low back disability. Spine (Phila Pa 1976). 2002;27:2720-2725. https://doi.org/10.1097/00007632-200212010-00012
- **280.** Schweikert B, Jacobi E, Seitz R, et al. Effectiveness and cost-effectiveness of adding a cognitive behavioral treatment to the rehabilitation of chronic low back pain. *J Rheumatol.* 2006;33:2519-2526.
- 281. Shaw WS, Linton SJ, Pransky G. Reducing sickness absence from work due to low back pain: how well do intervention strategies match modifiable risk factors? *J Occup Rehabil*. 2006;16:591-605. https://doi. org/10.1007/s10926-006-9061-0
- 282. Shaw WS, Pransky G, Winters T. The Back Disability Risk Questionnaire for work-related, acute back pain: prediction of unresolved problems at 3-month follow-up. J Occup Environ Med. 2009;51:185-194. https://doi. org/10.1097/JOM.0b013e318192bcf8
- 283. Shaw WS, van der Windt DA, Main CJ, Loisel P, Linton SJ, "Decade of the Flags" Working Group. Early patient screening and intervention to address individual-level occupational factors ("blue flags") in back disability. J Occup Rehabil. 2009;19:64-80. https://doi.org/10.1007/s10926-008-9159-7
- 284. Sheehan LR, Lane TJ, Gray SE, Collie A. Factors associated with employer support for injured workers during a workers' compensation claim. J Occup Rehabil. 2019;29:718-727. https://doi.org/10.1007/s10926-019-09834-5
- 285. Skagseth M, Fimland MS, Rise MB, Johnsen R, Borchgrevink PC, Aasdahl L. Effectiveness of adding a workplace intervention to an inpatient multimodal occupational rehabilitation program: a randomized clinical trial. *Scand J Work Environ Health*. 2020;46:356-363. https://doi.org/10.5271/ sjweh.3873
- 286. Sowden G, Main CJ, van der Windt DA, Burton K, Wynne-Jones G. The development and content of the Vocational Advice Intervention and training package for the Study of Work and Pain (SWAP) trial (ISRCTN 52269669). J Occup Rehabil. 2019;29:395-405. https://doi.org/10.1007/ s10926-018-9799-1
- 287. Staal JB, Hlobil H, Köke AJ, Twisk JW, Smid T, van Mechelen W. Graded

activity for workers with low back pain: who benefits most and how does it work? Arthritis Rheum. 2008;59:642-649. https://doi.org/10.1002/art.23570

- 288. Staal JB, Hlobil H, Twisk JW, Smid T, Köke AJ, van Mechelen W. Graded activity for low back pain in occupational health care: a randomized, controlled trial. Ann Intern Med. 2004;140:77-84. https://doi. org/10.7326/0003-4819-140-2-200401200-00007
- 289. Stapelfeldt CM, Christiansen DH, Jensen OK, Nielsen CV, Petersen KD, Jensen C. Subgroup analyses on return to work in sick-listed employees with low back pain in a randomised trial comparing brief and multidisciplinary intervention. *BMC Musculoskelet Disord*. 2011;12:112. https://doi. org/10.1186/1471-2474-12-112
- 290. Stay-at-Work and Return-to-Work Process Improvement Committee. Preventing needless work disability by helping people stay employed. J Occup Environ Med. 2006;48:972-987. https://doi.org/10.1097/01. jom.0000235915.61746.0d
- 291. Steenstra IA, Anema JR, Bongers PM, de Vet HC, Knol DL, van Mechelen W. The effectiveness of graded activity for low back pain in occupational healthcare. Occup Environ Med. 2006;63:718-725. https://doi.org/10.1136/oem.2005.021675
- 292. Steenstra IA, Anema JR, van Tulder MW, Bongers PM, de Vet HC, van Mechelen W. Economic evaluation of a multi-stage return to work program for workers on sick-leave due to low back pain. J Occup Rehabil. 2006;16:557-578. https://doi.org/10.1007/s10926-006-9053-0
- 293. Steenstra IA, Knol DL, Bongers PM, Anema JR, van Mechelen W, de Vet HC. What works best for whom? An exploratory, subgroup analysis in a randomized, controlled trial on the effectiveness of a workplace intervention in low back pain patients on return to work. Spine (Phila Pa 1976). 2009;34:1243-1249. https://doi.org/10.1097/BRS.0b013e3181a09631
- 294. Stephens B, Gross DP. The influence of a continuum of care model on the rehabilitation of compensation claimants with soft tissue disorders. *Spine (Phila Pa 1976)*. 2007;32:2898-2904. https://doi.org/10.1097/ BRS.0b013e31815b64b6
- **295.** Stilwell P, Harman K. Contemporary biopsychosocial exercise prescription for chronic low back pain: questioning core stability programs and considering context. *J Can Chiropr Assoc.* 2017;61:6-17.
- 296. Storheim K, Brox JI, Holm I, B
 ø K. Predictors of return to work in patients sick listed for sub-acute low back pain: a 12-month follow-up study. J Rehabil Med. 2005;37:365-371. https://doi. org/10.1080/16501970510040344
- 297. Street TD, Lacey SJ. A systematic review of studies identifying predictors of poor return to work outcomes following workplace injury. Work. 2015;51:373-381. https://doi.org/10.3233/WOR-141980
- 298. Stromberg KA, Agyemang AA, Graham KM, et al. Using decision tree methodology to predict employment after moderate to severe traumatic brain injury. J Head Trauma Rehabil. 2019;34:E64-E74. https://doi. org/10.1097/HTR.00000000000438
- 299. Sullivan MJ, Stanish WD. Psychologically based occupational rehabilitation: the Pain-Disability Prevention Program. *Clin J Pain*. 2003;19:97-104. https://doi.org/10.1097/00002508-200303000-00004
- **300.** Sundstrup E, Jakobsen MD, Brandt M, et al. Workplace strength training prevents deterioration of work ability among workers with chronic pain and work disability: a randomized controlled trial. *Scand J Work Environ Health*. 2014;40:244-251. https://doi.org/10.5271/sjweh.3419
- 301. Suni JH, Taanila H, Mattila VM, et al. Neuromuscular exercise and counseling decrease absenteeism due to low back pain in young conscripts: a randomized, population-based primary prevention study. Spine (Phila Pa 1976). 2013;38:375-384. https://doi.org/10.1097/BRS.0b013e318270a12d

302. Svedmark Å, Björklund M, Häger CK, Sommar JN, Wahlström J. Impact of

workplace exposure and stress on neck pain and disabilities in women—a longitudinal follow-up after a rehabilitation intervention. *Ann Work Expo Health*. 2018;62:591-603. https://doi.org/10.1093/annweh/wxy018

- 303. Swaen GM, van Amelsvoort LP, Bültmann U, Slangen JJ, Kant IJ. Psychosocial work characteristics as risk factors for being injured in an occupational accident. J Occup Environ Med. 2004;46:521-527. https://doi. org/10.1097/01.jom.0000128150.94272.12
- 304. Taylor W, Simpson R, Gow D, McNaughton H. Rehabilitation that works - vocational outcomes following rehabilitation for occupational musculoskeletal pain. N Z Med J. 2001;114:185-187.
- 305. Trippolini MA, Janssen S, Hilfiker R, Oesch P. Measurement properties of the Modified Spinal Function Sort (M-SFS): is it reliable and valid in workers with chronic musculoskeletal pain? J Occup Rehabil. 2018;28:322-331. https://doi.org/10.1007/s10926-017-9717-y
- 306. Tuckwell NL, Straker L, Barrett TE. Test-retest reliability on nine tasks of the Physical Work Performance Evaluation. Work. 2002;19:243-253.
- 307. Turi ER, Conley Y, Crago E, et al. Psychosocial comorbidities related to return to work rates following aneurysmal subarachnoid hemorrhage. J Occup Rehabil. 2019;29:205-211. https://doi.org/10.1007/s10926-018-9780-z
- 308. Unum Group. Ten-year review of Unum's disability claims shows trends in workplace absences [press release]. Chattanooga, TN: Unum Group; May 3, 2018.
- 309. US Bureau of Labor Statistics. Employer-reported workplace injuries and illnesses – 2018 [press release]. Washington, DC: US Department of Labor; November 7, 2019.
- 310. US Bureau of Labor Statistics. Injuries, illnesses, and fatalities. Available at: https://www.bls.gov/iif/home.htm. Accessed February 15, 2021.
- US Bureau of Labor Statistics. Occupational Requirements Survey. Available at: https://www.bls.gov/ors/. Accessed February 16, 2021.
- US Bureau of Labor Statistics. A Pilot Study of Job-Transfer or Work-Restriction Cases, 2014–16. Washington, DC: US Bureau of Labor Statistics; 2019.
- 313. US Bureau of Labor Statistics. Table MSD2. Number, incidence rate, and median days away from work for nonfatal occupational injuries and illnesses involving days away from work for musculoskeletal disorders by part of body and ownership, national, 2019. Available at: https://www.bls. gov/iif/soii-data.htm#archive. Accessed March 2, 2021.
- 314. US Bureau of Labor Statistics. Table R65. Number of nonfatal occupational injuries and illnesses involving days away from work by days away from work groups and median number of days away from work by industry, private industry, 2019. Available at: https://www.bls.gov/iif/oshwc/osh/case/ cd_r65_2019.htm. Accessed February 22, 2021.
- 315. US Bureau of Labor Statistics. Table R68. Number of nonfatal occupational injuries and illnesses involving days away from work by part of body affected by injury or illness and number of days away from work, and median number of days away from work, 2018. Available at: https://www. bls.gov/iif/oshwc/osh/case/cd_r68_2018.htm. Accessed February 17, 2021.
- 316. US Department of Health and Human Services. Table A-9a. Age-adjusted percent distribution (with standard errors) of work-loss days in the past 12 months among employed adults aged 18 and over, and age-adjusted percent distribution (with standard errors) of bed days in the past 12 months among all adults aged 18 and over, by selected characteristics: United States, 2018. Available at: https://ttp.cdc.gov/pub/Health_Statistics/NCHS/NHIS/SHS/2018_SHS_Table_A-9.pdf. Accessed March 2, 2021.
- 317. US Department of Health and Human Services. Table P-4a. Age-adjusted percent distribution (with standard errors) of limitation in work activity due to health problems among persons aged 18-69, by selected characteristics: United States, 2018. Available at: https://ttp.cdc.gov/pub/ Health_Statistics/NCHS/NHIS/SHS/2018_SHS_Table_P-4.pdf. Accessed

March 2, 2021.

- US Department of Labor. Americans With Disabilities Act. Available at: https://www.dol.gov/general/topic/disability/ada. Accessed February 16, 2021.
- 319. US Equal Employment Opportunity Commission. The ADA: your responsibilities as an employer. Available at: https://www.eeoc.gow/publications/ ada-your-responsibilities-employer. Accessed February 28, 2021.
- 320. US Social Security Administration. Annual Statistical Report on the Social Security Disability Insurance Program, 2019. Washington, DC: US Social Security Administration; 2020.
- 321. US Social Security Administration. Fact sheet: social security. Available at: https://www.ssa.gov/news/press/factsheets/basicfact-alt.pdf. Accessed June 22, 2021.
- 322. van den Hout JH, Vlaeyen JW, Heuts PH, Zijlema JH, Wijnen JA. Secondary prevention of work-related disability in nonspecific low back pain: does problem-solving therapy help? A randomized clinical trial. *Clin J Pain*. 2003;19:87-96. https://doi.org/10.1097/00002508-200303000-00003
- 323. van der Weide WE, Verbeek JH, Sallé HJ, van Dijk FJ. Prognostic factors for chronic disability from acute low-back pain in occupational health care. *Scand J Work Environ Health*. 1999;25:50-56. https://doi.org/10.5271/ sjweh.383
- 324. van Duijn M, Burdorf A. Influence of modified work on recurrence of sick leave due to musculoskeletal complaints. J Rehabil Med. 2008;40:576-581. https://doi.org/10.2340/16501977-0215
- 325. van Duijn M, Lötters F, Burdorf A. Influence of modified work on return to work for employees on sick leave due to musculoskeletal complaints. J Rehabil Med. 2005;37:172-179. https://doi.org/10.1080/16501970410023434
- 326. van Schaaijk A, Nieuwenhuijsen K, Frings-Dresen MHW, Sluiter JK. Reproducibility of work ability and work functioning instruments. Occup Med (Lond). 2018;68:116-119. https://doi.org/10.1093/occmed/kqy010
- 327. van Vilsteren M, van Oostrom SH, de Vet HC, Franche RL, Boot CR, Anema JR. Workplace interventions to prevent work disability in workers on sick leave. *Cochrane Database Syst Rev.* 2015:CD006955. https://doi. org/10.1002/14651858.CD006955.pub3
- 328. Velozo CA, Kielhofner G, Gern A, et al. Worker Role Interview: toward validation of a psychosocial work-related measure. J Occup Rehabil. 1999;9:153-168. https://doi.org/10.1023/A:1021397600383
- **329.** Vendrig AA. Prognostic factors and treatment-related changes associated with return to work in the multimodal treatment of chronic back pain. *J Behav Med.* 1999;22:217-232. https://doi.org/10.1023/a:1018716406511
- 330. Verhagen AP, Bierma-Zeinstra SM, Burdorf A, Stynes SM, de Vet HC, Koes BW. Conservative interventions for treating work-related complaints of the arm, neck or shoulder in adults. *Cochrane Database Syst Rev.* 2013:CD008742. https://doi.org/10.1002/14651858.CD008742.pub2
- 331. Verhoef JAC, Bal MI, Roelofs P, Borghouts JAJ, Roebroeck ME, Miedema HS. Effectiveness and characteristics of interventions to improve work participation in adults with chronic physical conditions: a systematic review. *Disabil Rehabil*. In press. https://doi.org/10.1080/09638288.2020.1788180
- **332.** Vermeulen SJ, Anema JR, Schellart AJ, Knol DL, van Mechelen W, van der Beek AJ. A participatory return-to-work intervention for temporary agency workers and unemployed workers sick-listed due to musculoskeletal disorders: results of a randomized controlled trial. *J Occup Rehabil.* 2011;21:313-324. https://doi.org/10.1007/s10926-011-9291-7
- 333. Vermeulen SJ, Anema JR, Schellart AJ, van Mechelen W, van der Beek AJ. Intervention mapping for development of a participatory returnto-work intervention for temporary agency workers and unemployed workers sick-listed due to musculoskeletal disorders. *BMC Public Health*. 2009;9:216. https://doi.org/10.1186/1471-2458-9-216

- 334. Vermeulen SJ, Heymans MW, Anema JR, Schellart AJ, van Mechelen W, van der Beek AJ. Economic evaluation of a participatory return-to-work intervention for temporary agency and unemployed workers sick-listed due to musculoskeletal disorders. Scand J Work Environ Health. 2013;39:46-56. https://doi.org/10.5271/sjweh.3314
- 335. Vermeulen SJ, Tamminga SJ, Schellart AJ, Ybema JF, Anema JR. Return-to-work of sick-listed workers without an employment contract – what works? *BMC Public Health*. 2009;9:232. https://doi. org/10.1186/1471-2458-9-232
- 336. Viikari-Juntura E, Kausto J, Shiri R, et al. Return to work after early parttime sick leave due to musculoskeletal disorders: a randomized controlled trial. Scand J Work Environ Health. 2012;38:134-143. https://doi. org/10.5271/sjweh.3258
- 337. Vogel AP, Barker SJ, Young AE, Ruseckaite R, Collie A. What is return to work? An investigation into the quantification of return to work. Int Arch Occup Environ Health. 2011;84:675-682. https://doi.org/10.1007/ s00420-011-0644-5
- 338. Vogel N, Schandelmaier S, Zumbrunn T, et al. Return-to-work coordination programmes for improving return to work in workers on sick leave. Cochrane Database Syst Rev. 2017;3:CD011618. https://doi. org/10.1002/14651858.CD011618.pub2
- 339. Voss MR, Homa JK, Singh M, Seidl JA, Griffitt WE. Outcomes of an interdisciplinary work rehabilitation program. Work. 2019;64:507-514. https://doi. org/10.3233/WOR-193012
- 340. Walls M. Creeping catastrophic claims how to spot them and stop them. Business Insurance. June 7, 2012. Available at: https://www. businessinsurance.com/article/99999999/NEWS03/120609913/ creeping-catastrophic-claims-how-to-spot-them-and-stop-them
- 341. Wasiak R, Young AE, Roessler RT, McPherson KM, van Poppel MN, Anema JR. Measuring return to work. J Occup Rehabil. 2007;17:766-781. https:// doi.org/10.1007/s10926-007-9101-4
- 342. Wästberg BA, Haglund L, Eklund M. Psychometric properties of the Worker Role Self-assessment instrument used to evaluate unemployed people in Sweden. Scand J Occup Ther. 2009;16:238-246. https://doi. org/10.3109/11038120902730166
- 343. Wegrzynek PA, Wainwright E, Ravalier J. Return to work interventions for chronic pain: a systematic review. Occup Med (Lond). 2020;70:268-277.

https://doi.org/10.1093/occmed/kqaa066

- 344. Werneke M, Hart DL. Centralization phenomenon as a prognostic factor for chronic low back pain and disability. Spine (Phila Pa 1976). 2001;26:758-764; discussion 765. https://doi. org/10.1097/00007632-200104010-00012
- 345. Werneke MW, Hart DL. Categorizing patients with occupational low back pain by use of the Quebec Task Force Classification system versus pain pattern classification procedures: discriminant and predictive validity. *Phys Ther.* 2004;84:243-254. https://doi.org/10.1093/pti/84.3.243
- 346. Wideman TH, Sullivan MJL. Development of a cumulative psychosocial factor index for problematic recovery following work-related musculoskeletal injuries. *Phys Ther*. 2012;92:58-68. https://doi.org/10.2522/ ptj.20110071
- 347. Wideman TH, Sullivan MJL. Differential predictors of the long-term levels of pain intensity, work disability, healthcare use, and medication use in a sample of workers' compensation claimants. *Pain*. 2011;152:376-383. https://doi.org/10.1016/j.pain.2010.10.044
- 348. Williams RM, Westmorland MG, Lin CA, Schmuck G, Creen M. Effectiveness of workplace rehabilitation interventions in the treatment of work-related low back pain: a systematic review. *Disabil Rehabil*. 2007;29:607-624. https://doi.org/10.1080/09638280600841513
- 349. Wisenthal A, Krupa T, Kirsh BH, Lysaght R. Cognitive work hardening for return to work following depression: an intervention study. *Can J Occup Ther.* 2018;85:21-32. https://doi.org/10.1177/0008417417733275
- **350.** World Health Organization. International Classification of Diseases 11th Revision. Available at: https://icd.who.int/en. Accessed April 9, 2021.
- 351. World Health Organization. International Classification of Functioning, Disability and Health: ICF. Geneva, Switzerland: World Health Organization; 2001.
- 352. Xu YW, Chan CC, Lam CS, Li-Tsang CW, Lo-Hui KY, Gatchel RJ. Rehabilitation of injured workers with chronic pain: a stage of change phenomenon. J Occup Rehabil. 2007;17:727-742. https://doi.org/10.1007/s10926-007-9105-0
- 353. Young A, Muhlner S, Kurowski A, Cifuentes M. The association between physical medicine and rehabilitation service utilization and disability duration following work-related fracture. *Work*. 2015;51:327-336. https://doi. org/10.3233/WOR-141949

APPENDIX A

SEARCH STRATEGIES FOR ALL DATABASES

PsycINFO

((MAINSUBJECT.EXACT.EXPLODE("Work Related Illnesses") OR MAINSUBJECT.EXACT.EXPLODE("Occupational Health") OR (MAIN-SUBJECT.EXACT("Occupations") OR MAINSUBJECT.EXACT.EXPLODE("Occupations")) OR MAINSUBJECT.EXACT.EXPLODE("Industrial Accidents")) OR (ti(worker* OR employee* OR professional* OR manpower) OR ab(worker* OR employee* OR professional* OR manpower))) AND ((MAINSUBJECT.EXACT.EXPLODE("Employment Status") OR MAINSUBJECT.EXACT.EXPLODE("Employability") OR MAINSUBJECT.EXACT.EXPLODE("Reemployment") OR MAINSUBJECT.EXACT.EXPLODE("Retirement") OR MAINSUBJECT.EXACT.EX-PLODE("Supported Employment") OR MAINSUBJECT.EXACT.EXPLODE("Unemployment") OR MAINSUBJECT.EXACT.EXPLODE("Work Adjustment Training") OR MAINSUBJECT.EXACT.EXPLODE("Personnel Termination") OR MAINSUBJECT.EXACT.EXPLODE("Occupational Adjustment") OR MAINSUBJECT.EXACT.EXPLODE("Career Change")) OR (MAINSUBJECT.EXACT.EXPLODE("Job Performance") OR MA-INSUBJECT.EXACT.EXPLODE("Job Satisfaction") OR MAINSUBJECT.EXACT.EXPLODE("Employee Retention")) OR (MAINSUBJECT.EXACT. EXPLODE("Employee Engagement") OR ti("back to work" OR "return to work" OR RTW OR reemply* OR "stay at work" OR "remain at work" OR "sustain work") OR ab("back to work" OR "return to work" OR RTW OR reemply* OR "stay at work" OR "remain at work" OR "sustain work*") OR ti(presenteeism OR "work* productiv*" OR "work place*") OR ab(presenteeism OR "work* productiv*" OR "work place*"))) AND (((MAINSUBJECT.EXACT.EXPLODE("Vocational Rehabilitation") OR MAINSUBJECT.EXACT.EXPLODE("Disability Evaluation") OR MAINSUBJECT.EXACT.EXPLODE("Human Factors Engineering") OR MAINSUBJECT.EXACT.EXPLODE("Ability Level")) OR (ti("recovery of function" OR "functional recovery" OR "back school" OR "graded activit*" OR "work harden*") OR ab("recovery of function" OR "functional recovery" OR "back school" OR "graded activit*" OR "work harden*") OR ti("vocation* rehab*" OR "work rehab*" OR "job* rehab*" OR "employ* rehab*") OR ab("vocation* rehab*" OR "work rehab*" OR "job* rehab*" OR "employ* rehab*"))) OR (MA-INSUBJECT.EXACT.EXPLODE("Physical Therapy") OR MAINSUBJECT.EXACT.EXPLODE("Massage") OR MAINSUBJECT.EXACT.EXPLODE("-Physical Treatment Methods") OR ti("physical therap*" OR physiotherap* OR PT) OR ab("physical therap*" OR physiotherap* OR PT) AND pd(19990101-20190206))) AND la.exact("ENG")

Ovid/MEDLINE

- 1. exp occupational groups/ (555072)
- 2. exp Occupational Diseases/ (126395)
- 3. exp Accidents, Occupational/ (17064)
- 4. exp Occupational Injuries/ (2339)
- 5. exp OCCUPATIONS/ (33020)
- 6. exp Health Occupations/ (1612521)
- 7. exp Health Manpower/ (12226)
- 8. ma.fs. (64345)
- 9. 1 or 2 or 3 or 4 or 5 or 6 or 7 or 8 (2157811)
- 10. worker\$.ti,ab. (164585)
- 11. employee\$.ti,ab. (41434)
- 12. professional\$.ti.ab. (255987)
- 13. manpower.ti,ab. (6867)
- 14. 10 or 11 or 12 or 13 (443372)
- 15. 9 or 14 (2420699)
- 16. exp Rehabilitation, Vocational/ (9993)
- 17. exp Disability Evaluation/ (49115)
- 18. exp Ergonomics/ (53874)
- 19. exp "Recovery of Function"/ (46104)
- 20. 16 or 17 or 18 or 19 (153765)
- 21. "back school".tw. (241)
- 22. "graded activit\$".tw. (210)
- 23. "work harden\$".tw. (261)
- 24. ("vocation\$ rehab\$" or "work\$ rehab\$" or "job\$ rehab\$" or "employ\$ rehab\$").tw. (2538)
- 25. 21 or 22 or 23 or 24 (3222)
- 26. 20 or 25 (155097)
- 27. exp EMPLOYMENT/ (80077)
- 28. exp Sick Leave/ (5375)
- 29. exp Absenteeism/ (8620)
- 30. exp Work Performance/ (515)

APPENDIX A

- 31. exp Job Satisfaction/ (23275)
- 32. exp "Cost of Illness"/ (24443)
- 33. exp Work Schedule Tolerance/ (6476)
- 34. exp Work Engagement/ (129)
- 35. 27 or 28 or 29 or 30 or 31 or 32 or 33 or 34 (136794)
- 36. ("back to work" or "return to work" or RTW or reemploy\$).tw. (8941)
- 37. "stay at work".tw. (62)
- 38. "remain at work".tw. (36)
- 39. "sustain work*".tw. (38)
- 40. presenteeism.tw. (931)
- 41. "work\$ productiv\$".tw. (2054)
- 42. "work place\$".tw. (2578)
- 43. 36 or 37 or 38 or 39 or 40 or 41 or 42 (14200)
- 44. 35 or 43 (145986)
- 45. exp Physical Therapy Modalities/ (140472)
- 46. exp Physical Therapists/ (1385)
- 47. (physiotherap\$ or "physical therap\$").tw. (41555)
- 48. PT.ti,ab. (46876)
- 49. 45 or 46 or 47 or 48 (210133)
- 50. 15 and 26 and 44 (5492)
- 51. 49 and 50 (219)

Cochrane Database of Systematic Reviews

("Physical Therapy Modalities" OR "Physical Therapists" OR "physiotherapy*" OR "physical therap*" OR "PT") AND ("Rehabilitation, Vocational" OR "vocation* rehab*" OR "work* rehab*" OR "back school" OR "job* rehab*" OR "employ* rehab*") AND ("Return to Work" OR "back to work*" OR "return to work*" or "reemploy*")

CINAHL

Search Options	Actions
S35	S10 AND S28 AND S34
S34	S16 OR S33
S33	S29 OR S30 OR S31 OR S32
S32	TX (balneology or cryotherapy or electrotherap* or "infrared therap*" or "joint mobilization" or "manual therapy" or massage or exercis* or "muscle strengtl ening" or "resistance training") OR TX (pilates or plyometrics or "ultraviolet therapy")
S31	TX ("exercise therap*" or "continuous passive motion therap*" or "muscle stretching exercis*" or "plyometric exercis*" or "resistance train*") OR TX ("extra corporeal shockwave therap*" or hydrotherap* or "therapeutic irrigat*" or "musculoskeletal manipulat*") OR TX ("applied kinesiolog y" or "orthopod* manipulat*" or "soft tissue therap*" or "continuous passive motion therap*" or "myofunctional therap*"
S30	TX (physiotherap* or "physical therap*" or PT) OR TX ("animal assisted therap*" or "equine assisted therap*" or "postural drain*" or "electric stim* therap* or electroacupuncture) OR TX ("pulsed radiofrequency treatment*" or "spinal cord stim*" or "transcutaneous electric nerve stim*" or gigong or "dance therap*" or "tai ji" or yoga or "tai chi")
S29	(MM "Physical Therapy+")
S28	S24 OR S25 OR S26 OR S27
S27	(MM "Work+")
S26	(MM "Job Re-Entry")
S25	TX ("back to work" or "return to work" or RTW or reemploy*) OR TX ("stay at work" or "remain at work" or "sustain work") OR TX (presenteeism or "work* productiv*" or "work place*")
S24	S17 OR S18 OR S19 OR S20 OR S21 OR S22 OR S23
S23	(MM "Work Engagement")
S22	(MM "Economic Aspects of Illness")
S21	(MM "Job Satisfaction+")
S20	(MM "Job Performance")
S19	(MM "Absenteeism")
S18	(MM "Sick Leave")

Journal of Orthopaedic & Sports Physical Therapy® Downloaded from www.jospt.org at on August 2, 2021. For personal use only. No other uses without permission. Copyright © 2021 Journal of Orthopaedic & Sports Physical Therapy®. All rights reserved.

		DIV	
AP	PFN	DIX	- A 1
		1.1.1	

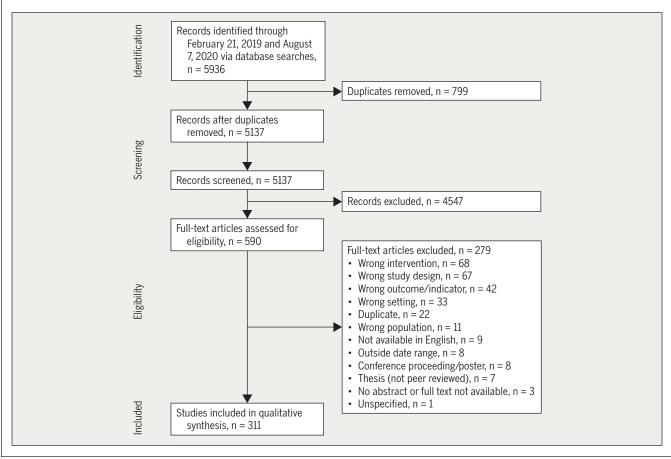
Search Options	Actions
S17	(MM "Employment+")
S16	S14 OR S15
S15	S11 OR S12 OR S13
S14	TX "recovery of function" OR TX ("back school" or "graded activit*" or "work harden*") OR TX ("vocation* rehab*" or "work* rehab*" or "job* rehab*" or "employ* rehab*")
S13	(MM "Ergonomics+")
S12	(MM "Disability Evaluation+")
S11	(MM "Rehabilitation, Vocational+")
S10	S8 OR S9
S9	TX worker* or employee* or professional* or manpower
S8	S1 OR S2 OR S3 OR S4 OR S5 OR S6 OR S7
S7	(MM "Health Manpower+")
S6	(MM "Health Occupations+")
S5	(MM "Occupations and Professions+")
S4	(MM "Occupational-Related Injuries")
S3	(MM "Accidents, Occupational+")
S2	(MM "Occupational Diseases+")
S1	(MM "Named Groups by Occupation+")

PEDro

"Use only one Boolean operator at a time to combine multiple concepts. Combine unique concepts (Job re-entry, return to work, work hardening) out of the Work Rehabilitation concepts with the Subdiscipline capability of "Ergonomics and Occupational Health", while using the "AND" operator. The identification of concepts was informed by other databases included in this review."

APPENDIX B

PRISMA FLOW CHART OF ARTICLES



Journal of Orthopaedic & Sports Physical Therapy® Downloaded from www.jospt.org at on August 2, 2021. For personal use only. No other uses without permission. Copyright © 2021 Journal of Orthopaedic & Sports Physical Therapy®. All rights reserved.

APPENDIX C

INCLUSION AND EXCLUSION CRITERIA

Inclusion Criteria	Exclusion Criteria
 Articles published in peer-reviewed journals using the following study designs: systematic reviews, meta-analyses, experimental and quasi-experimental, cohort, case series, and cross-sectional studies Articles that considered work rehabilitation in clinical or workplace settings that included elements consistent with physical therapist examination/intervention and management (as well as articles related to patient/stakeholder perspectives that impact delivery of care by physical therapists) Must have an intentional work-related or RTW component or goals (assessment, measures, intervention risk factors, prognosis, role of therapist) The study population included workers aged 16 to 65 years, regardless of sex Studies that focused on conditions that limit activity and participation in work (across all areas of physical therapist practice) Primary outcomes that are work related, such as RTW, days on sick leave, postinjury employment status, stay at work, work engagement, and costs related to RTW or longevity of work (prevention interventions were included when outcomes included measures of work retention, avoiding time loss, or restricted duty) Qualitative studies were retained for full-text review, tagging, and extraction, but were only included in the evidence synthesis if they added new information or provided expanded understanding of quantitative studies 	 Meeting abstracts, press releases, theses, case reports, and articles not in English Studies published outside of the date range of January 1999 to August 2020 Nonhuman studies Topics outside the scope of physical therapist practice (ie, severe psychological conditions as the primary diagnosis, neurocognitive/neuropsychological management, or surgical management of work-related conditions) Studies outside the context of work or employment Studies that did not have an intentional RTW outcome/focus (studies where work is considered just incidentally, work entry for individuals with developmental disabilities, etc) Reviews that were not systematic (scoping or narrative reviews)

EVIDENCE TABLES

RISK

PICO question: "In a population with limitation in work participation due to injury or illness, what are the risk factors that need to be considered during the evaluation by a physical therapist to estimate the risk of delayed achievement of work-related goals?"

CLIENT PRESENTATION

Age

Study	Study Design	LoE	Supporting ^a	Refuting ^b	Conflicting
Abegglen et al⁵	Prospective cohort	I	Х		
Clausen et al ⁶⁷	Prospective cohort	I		Х	
Hou et al ¹⁵⁷	SLR of RCTs	I		Х	
Øyeflaten et al ²⁵¹	Prospective cohort	I	Х		Х
Roesler et al ²⁶⁷	Prospective cohort	I		Х	
Stapelfeldt et al ²⁸⁹	RCT analysis	I		Х	
Abásolo et al ⁴	RCT analysis	Ш			Х
Armijo-Olivo et al ¹⁴	Retrospective validation study	Ш		Х	
Busse et al ⁴⁸	Retrospective cohort	Ш	Х		
de Buck et al ⁷⁶	RCT analysis	Ш		Х	
Hebert and Ashworth ¹⁴³	Retrospective cohort	Ш			Х
Heymans et al ¹⁴⁶	Prospective cohort	Ш		Х	
Joy et al ¹⁷⁰	Cohort observational study	Ш		Х	
Kuijpers et al ¹⁸⁹	Prospective cohort	Ш		Х	
Lydell et al ²⁰⁸	Prospective cohort	Ш	Х		
Marchand et al ²¹⁰	RCT	Ш	Х		
Milidonis and Greene ²²³	Retrospective cohort	Ш	Х		
Rinaldo and Selander ²⁶³	SLR	Ш	Х		
Street and Lacey ²⁹⁷	SLR	Ш	Х		
Salzwedel et al ²⁷³	Prospective observational	Ш	Х		
Grossi et al ¹³²	Cross-sectional	III	Х		
Awang et al ¹⁶	Retrospective cohort	III	Х		
Moshe et al ²³¹	Retrospective cohort	III		Х	
Poulain et al ²⁶⁰	Prospective cohort	III	Х		
Turi et al ³⁰⁷	Retrospective cohort	III	Х		

Abbreviations: LoE, Level of Evidence; RCT, randomized controlled trial; SLR, systematic literature review. *Older age negatively impacts outcomes.

^bNo difference with age.

_	
С	0 V
Э	ex.
-	
~	UN.

Study	Study Design	LoE	Supporting ^a	Refuting ^b	Conflicting
Abegglen et al⁵	Prospective cohort	I	Xc		
Øyeflaten et al ²⁵¹	Prospective cohort	I			Х
Stapelfeldt et al ²⁸⁹	RCT analysis	I		Х	
Storheim et al ²⁹⁶	Prospective cohort	I		Х	
Aas et al ¹	Prospective cohort	I	Xc		
Abásolo et al ⁴	RCT analysis	II	Xď		
Heymans et al ¹⁴⁶	Prospective cohort	Ш	Xď		
Keeney et al ¹⁷⁷	Prospective cohort	Ш	Xc		
Kvam et al ¹⁹⁰	Prospective cohort	Ш			Х
Lydell et al ²⁰⁸	Prospective cohort	Ш			Х
Milidonis and Greene ²²³	Retrospective cohort		Xď		

Table continues on page CPG78.

APPENDIX D

Study	Study Design	LoE	Supporting ^a	Refuting ^b	Conflicting
Rinaldo and Selander ²⁶³	SLR				Х
Street and Lacey ²⁹⁷	SLR	II	Xď		
Grossi et al ¹³²	Cross-sectional	III	Xc		
Awang et al ¹⁶	Retrospective cohort	III	Xď		
Moshe et al ²³¹	Retrospective cohort	III		Х	
Poulain et al ²⁶⁰	Prospective cohort	III			Х
Turi et al ³⁰⁷	Retrospective cohort	Ш		Х	

Abbreviations: LoE, Level of Evidence; RCT, randomized controlled trial; SLR, systematic literature review.

 $\ ^{a}Sex \ negatively \ impacts \ work \ outcomes.$

^bNo difference with sex.

Negative impact for male sex.

^dNegative impact for female sex.

History of Restricted Work and Prior Sick Leave

Study	Study Design	LoE	Supporting ^a
Øyeflaten et al ²⁵¹	Prospective cohort	I	Long-term sick leave prior to referral; diagnosis other than mental or musculoskeletal
Schultz et al ²⁷⁹	Prospective cohort	I	Pain behavior, pain, disability, expectation of recovery
Abbreviation: LoE, Lev	el of Evidence.		

^aRisk impacts work outcomes.

Injury Type and Severity

Study	Study Design	LoE	Supporting ^a	Refuting or Conflicting
Hou et al ¹⁵⁷	Prospective cohort	I		Injury severity, hospital stay (traumatic upper/ lower extremity)
Aas et al ¹	Prospective cohort	Ш	Comorbid conditions	Mild to moderate cognitive impairment
Hebert and Ashworth ¹⁴³	Retrospective cohort	II	Amputation level, number of surgical proce- dures, days of acute care stay	
Street and Lacey ²⁹⁷	SLR	ll	Higher injury severity, mechanism of injury (lifting, muscular stress, repetitive lifting, sitting), negative outcome perceptions	

Abbreviations: LoE, Level of Evidence; SLR, systematic literature review. "Risk impacts work outcomes.

Pain and Symptom Patterns

Study	Study Design	LoE	Supporting ^a	Refuting or Conflicting
Heymans et al ¹⁴⁸	RCT analysis	1	Back pain, radiating pain, pain intensity, function, kinesiophobia	
Schultz et al ²⁷⁹	Prospective cohort	I.	Pain behavior, pain, disability, expectation of recovery	
Storheim et al ²⁹⁶	Prospective cohort	I.	Cardiovascular fitness, pain, physical performance	
van der Weide et al ³²³	Prospective cohort	I	Radiating pain, high functional disability	
Werneke and Hart ³⁴⁴	Consecutive cohort	I	Pain-pattern classification (observed over time); leg pain/centraliza- tion predicts chronic pain/disability	
Baldwin et al ²¹	Prospective cohort	II	Severity measures such as degree of leg pain, baseline physical/ health function (musculoskeletal)	Back pain intensity (mental health problems)
Cougot et al ⁷¹	Prospective cohort	Ш	Duration of absence, smoking, range of motion (chronic back pain)	
Fransen et al ¹⁰¹	Prospective cohort		Radiating lower-limb pain, moderate ODI severity	
Gauthier et al ¹¹⁰	Prospective cohort		Pain catastrophizing, pain severity	
Mngoma et al ²²⁵	Prospective cohort	Ш	Pain profiles	
Heymans et al ¹⁴⁶	Prospective cohort		Higher pain intensity at baseline, longer-duration complaints	
Lydell et al ²⁰⁸	Prospective cohort	II	Duration of sick leave before intervention (at 5 years but not 10 years)	Self-rated physical capacity/pair at 10 years
Rinaldo and Selander ²⁶³	SLR	ll	More pain, function disability, more time since injury (neck, shoulder, back)	

Abbreviations: LoE, Level of Evidence; ODI, Oswestry Disability Index; RCT, randomized controlled trial; SLR, systematic literature review. *Risk impacts work outcomes.

Comorbid Psychological Conditions

Study	Study Design	LoE	Supporting
Dersh et al ⁸²	Retrospective cohort	II	Х

Abbreviation: LoE, Level of Evidence.

Workers' Expectations and Beliefs

Study	Study Design	LoE	Supporting	Conflicting
Palmlöf et al ²⁵³	Prospective cohort		Х	
Schultz et al ²⁷⁹	Prospective cohort	I	Х	
Schultz et al ²⁷⁸	Prospective cohort	I	Х	
Xu et al ³⁵²	Prospective cohort	I	Х	
Abegglen et al ⁵	Prospective cohort	I	Х	
Clausen et al ⁶⁷	Prospective cohort	I		Х
Carlsson et al55	Prospective cohort	Ш	Х	
Gross and Battié ¹²⁵	Prospective cohort			Х
Rinaldo and Selander ²⁶³	SLR	Ш	Х	
Salzwedel et al ²⁷³	Prospective observational		Х	
Street and Lacey ²⁹⁷	SLR	II	Х	

 $\label{eq:abbreviations: LoE, Level of Evidence; SLR, systematic literature review.$

Self-reported Function

Study	Study Design	LoE	Supporting ^a	Refuting or Conflicting
Margison and French ²¹¹	Prospective cohort	Ι	Those with an ÖMPQ score >147 were "not fit to work"	
Baldwin et al ²¹	Prospective cohort	II	Severity measures such as degree of leg pain, base- line physical/health function (musculoskeletal)	Back pain intensity (mental health problems)
Butler and Johnson ⁴⁹	Prospective cohort	Ш	Satisfaction with health provider	
Fransen et al ¹⁰¹	Prospective cohort	Ш	Radiating lower-limb pain, moderate ODI severity	
Heymans et al ¹⁴⁹	Retrospective cohort	ll		Short duration of complaint, better functional abilit initially
Lydell et al ²⁰⁸	Prospective cohort	II	Duration of sick leave before intervention (at 5 years but not 10 years)	Self-rated physical capacity/pain at 10 years
Milidonis and Greene ²²³	Retrospective cohort	ll	Difficulty lifting 10 and 25 lb, climbing 10 steps, walk- ing 0.25 mile, number of activities limited	Pain not strongly associated with work status

Abbreviations: LoE, Level of Evidence; ODI, Oswestry Disability Index; ÖMPQ, Örebro Musculoskeletal Pain Questionnaire. *Risk impacts work outcomes.

Fear of Movement

Study	Study Design	LoE	Supporting
Fritz and George ¹⁰²	Prospective cohort		Х
Staal et al ²⁸⁷	RCT	I	Х
Storheim et al ²⁹⁶	Prospective cohort	I	Х
Wideman and Sullivan ³⁴⁷	Prospective cohort	I	Х

Abbreviations: LoE, Level of Evidence; RCT, randomized controlled trial.

Nonorganic Signs/Symptom Magnification

Study	Study Design	LoE	Refuting	Conflicting
Fritz et al ¹⁰³	Prospective cohort	I	Х	
Chapman-Day et al ⁶¹	Prospective cohort	Ш		Х

Abbreviation: LoE, Level of Evidence.

Multiple Concurrent Risks

Study	Study Design	LoE	Supporting ^a
Abegglen et al⁵	Prospective cohort		Age, sex, job design, somatic condition/pain
Haahr and Andersen133	RCT	I.	High level of pain/dysfunction
Heymans et al ¹⁴⁸	RCT analysis	Ι	Pain intensity/radiation, workers' self-predicted timing of RTW, job satisfaction, expecta- tions
Hunt et al ¹⁶⁰	Prospective cohort	Ι	Nonmedical factors (psychosocial, work, and economic) were more powerful than medical factors
Roesler et al ²⁶⁷	Prospective cohort	I	Traumatic hand problems
van der Weide et al ³²³	Prospective cohort	I	Radiating pain, high functional disability
Vendrig ³²⁹	Prospective cohort	I	Perceived disability, pain
Abásolo et al ⁴	RCT analysis	II	Peripheral osteoarthritis, inflammatory disease, sciatica, and duration
Armijo-Olivo et al ¹⁴	Retrospective validation study	II	Factors following upper extremity injury: prior claims, extensive visits, pain and disabilit scores
de Buck et al ⁷⁶	RCT analysis	II	Complete sick leave
Ernstsen and Lillefjell ⁸⁹	Retrospective cohort	II	Musculoskeletal pain, depression, self-reported physical functioning (muscle strength, mobility, endurance capacity, and balance)
Kuijpers et al ¹⁸⁹	Prospective cohort	II	Longer sick leave prior to consultation, higher pain intensity, overuse strain
Stromberg et al ²⁹⁸	Cross-sectional psychometric study	III	Duration of posttraumatic amnesia at 3-4 weeks negatively impacts employment outcomes following closed brain injury
Turi et al ³⁰⁷	Retrospective cohort	III	Stroke patients had worse RTW rates if they were older, depressed, or anxious

Abbreviations: LoE, Level of Evidence; RCT, randomized controlled trial; RTW, return to work. *Risk impacts work outcomes.

SOCIOECONOMIC AND WORK ENVIRONMENT FACTORS

Education Level

Study	Study Design	LoE	Supporting ^a	Refuting	Conflicting
Hou et al ¹⁵⁷	Prospective cohort		Х		
Storheim et al ²⁹⁶	Prospective cohort	l		Х	Х
Armijo-Olivo et al ¹⁴	Retrospective validation study	II		Х	
Kvam et al ¹⁹⁰	Prospective cohort	II		Х	
Lydell et al ²⁰⁸	Prospective cohort	II			Х
Milidonis and Greene ²²³	Retrospective cohort	II			Х
Street and Lacey ²⁹⁷	SLR	II	Х		
Grossi et al ¹³²	Cross-sectional	III	Х		
Hankins and Reid ¹³⁷	Cross-sectional	III	Х		
Moshe et al ²³¹	Retrospective cohort	III		Х	

Abbreviations: LoE, Level of Evidence; SLR, systematic literature review. *Education impacts work outcomes.

Work Demands and Policy

Study	Study Design	LoE	Supporting ^a	Refuting	Conflicting
Haahr and Andersen133	RCT	I	High physical strain, manual tasks (negative impact)		
Heymans et al ¹⁴⁷	RCT	Ι			Bending, rotation at the univariate level
Kapoor et al ¹⁷³	Prospective cohort	I	More physical work (negative impact)		
Kuijpers et al ¹⁸⁹	Prospective cohort	1		No impact of workload	Overuse, decision authority
Øyeflaten et al ²⁵¹	Prospective cohort	I.	Manual work (negative impact)		
Roesler et al ²⁶⁷	Prospective cohort	I		Job classification	
Schultz et al ²⁷⁹	Prospective cohort	Ι	Workplace factor(s) (negative impact)	Less physical demand and skill discretion	
Schultz et al ²⁷⁸	Prospective cohort	Ι	Low coworker support, low skill discretion (negative impact)		
Stapelfeldt et al ²⁸⁹	RCT analysis	Ι	Low job satisfaction, low influence on work planning, high perception of risk of losing job (negative impact)		
van der Weide et al ³²³	Prospective cohort	Ι	Problems with colleague relationships, high work tempo and work quality (negative impact)		
Abásolo et al ⁴	RCT	Ш	Unemployed or self-employed (negative impact)		
Armijo-Olivo et al ¹⁴	Retrospective cohort		Modified work (positive impact)		
Busse et al ⁴⁸	Retrospective cohort	Ш	RTW programs (positive impact)		
Franche et al ¹⁰⁰	SLR	II	Work modification, contact with health team, early ergonomics, RTW coordination (positive impact)		
Fransen et al ¹⁰¹	Prospective cohort	II	Need to lift three quarters of the day, no light duty at the workplace (negative impact)		
Heymans et al ¹⁴⁶	Retrospective cohort	Ш	Low satisfaction (negative impact)		
Keeney et al ¹⁷⁷	Prospective cohort	II	High amounts of heavy lifting, physical demands, vibration (negative impact)		
Lydell et al ²⁰⁸	Prospective cohort	II		Sitting, bending, heavy lifting	Light physical labor (predict RTW at 5 years but not a 10 years)
Muenchberger et al ²³²	SLR	II	Workplace policies and accommodations, modified work (negative impact)		
Rinaldo and Selander ²⁶³	SLR		Less locus of control (negative impact)	Being able to influence RTW	
Street and Lacey ²⁹⁷	SLR	Ш	Manual job, lower wages, less time with employer, or fewer than 50 employees (negative impact)		
Grossi et al ¹³²	Cross-sectional		Manual job, higher job strain (negative impact)		
Hankins and Reid ¹³⁷	Cross-sectional	III		Longer job tenure, higher weekly wage	

Abbreviations: LoE, Level of Evidence; RCT, randomized controlled trial; RTW, return to work; SLR, systematic literature review. "Factor impacts RTW outcomes.

Work-Related Psychosocial Factors

Study	Study Design	LoE	Supporting
Brouwer et al ³⁸	Prospective cohort	I	Х
Clausen et al ⁶⁷	Prospective cohort	I	Х
Abegglen et al ⁵	Prospective cohort	I	Х
Stapelfeldt et al ²⁸⁹	RCT analysis	I	Х
Svedmark et al ³⁰²	RCT longitudinal study	Ш	Х

Abbreviations: LoE, Level of Evidence; RCT, randomized controlled trial.

COURSE OF CARE

PICO question: "In a population with work participation limitations, what can the physical therapy provider do in the course of care to mitigate delayed achievement of work-related goals?"

Care Delivery Patterns

Study	Study Design	LoE
Blanchette et al ³⁰	Retrospective cohort	
Stephens and Gross ²⁹⁴	Retrospective cohort	Ш
Carlsson et al ⁵⁴	RCT	Ш
Bernacki et al ²⁴	Retrospective cohort	Ш

Abbreviations: LoE, Level of Evidence; RCT, randomized controlled trial.

Therapeutic Alliance

Study	Study Design	LoE	Supporting ^a	Conflicting
Kapoor et al ¹⁷³	Prospective cohort	I	Х	
Butler and Johnson ⁴⁹	Prospective cohort	I		Х
Kilgour et al ¹⁸²	SLR	I	Х	
Muenchberger et al ²³²	SLR	I	Х	
Azoulay et al ¹⁷	Prospective cohort	I		Х
Kirsh and McKee ¹⁸⁴	Cross-sectional	IV	Х	

Abbreviations: LoE, Level of Evidence; SLR, systematic literature review.

 $\ ^{a}Worker\ experience\ impacts\ outcomes.$

Temporary Workers as a Vulnerable Population

Study	Study Design	LoE
Vermeulen et al ³³⁵	Prospective cohort	II
Vermeulen et al ³³²	RCT	Ш
Vermeulen et al ³³³	Intervention mapping	V

Abbreviations: LoE, Level of Evidence; RCT, randomized controlled trial.

EXAMINATION

PICO question: "In individuals who have experienced work-related injury/work-impacting illness, what reliable and valid body function and structure tests predict return to work?"

Body Functions and Structures

Study	Study Design	LoE	Conflicting
Hunt et al ¹⁶⁰	Prospective cohort	I	Х
Werneke and Hart ³⁴⁵	Prospective cohort	I	Х

Abbreviation: LoE, Level of Evidence.

PICO question: "In individuals who have experienced work-related injury/work-impacting illness, what self-report questionnaires have reliability and validity regarding predicting return to work?"

Self-report Measures

Study	Study Design	LoE	Supporting	Conflicting
Abegglen et al⁵	Prospective cohort	I	Х	
Bergström et al ²²	Prospective cohort	Ι	Х	
Gabel et al ¹⁰⁵	Prospective cohort	Ι	Х	
Gatchel et al ¹⁰⁹	Prospective cohort	I	Х	
Roelen et al ²⁶⁵	Prospective cohort	I		Х
Roy et al ²⁷⁰	Prospective cohort	I		Х
Shaw et al ²⁸²	Prospective cohort	I	Х	
Trippolini et al ³⁰⁵	Prospective cohort	I	Х	
Armijo-Olivo et al ¹⁴	Retrospective cohort	II	Х	
Backman et al ¹⁹	Prospective cohort	II	Х	
Dale et al ⁷⁴	Prospective cohort	II	Х	
Ross et al ²⁶⁹	Prospective cohort	II		Х
van Schaaijk et al ³²⁶	Consecutive cohort	II	Х	
Wästberg et al ³⁴²	Cohort for psychometrics	II		Х
Bethge et al ²⁸	Cross-sectional	III	Х	
Braathen et al ³⁵	Cross-sectional	III	Х	
Denis et al ⁸¹	Cross-sectional	III	Х	
Haraldsson et al ¹³⁹	Multiple-location cross-sectional	III	Х	
Kinnunen and Nätti ¹⁸³	Cross-sectional	III	Х	
Moshe et al ²³¹	Retrospective cohort	III	Х	
Notenborner et al ²⁴¹	Cross-sectional	III	Х	
Park et al ²⁵⁶	Cross-sectional	III	Х	
Velozo et al ³²⁸	Cross-sectional	Ш		Х

Abbreviation: LoE, Level of Evidence.

PICO question: "In individuals who have experienced work-related injury/work-impacting illness, what is the reliability, validity, and usefulness of performance tests and models in predicting return to work and sustained return to work when used as part of care planning and return-to-work planning?"

Physical Performance Measures

Study	Study Design	LoE	Supporting	Refuting	Conflicting
Gross and Battié ¹²²	Prospective longitudinal cohort	I			Х
Gouttebarge et al ¹¹⁵	Prospective cohort	I		Х	
Kuijer et al ¹⁸⁸	Prognostic cohort	I		Х	
Lechner et al ¹⁹⁴	Prospective cohort	I	Х		
Branton et al ³⁶	Prospective cohort	I			Х
Caron et al ⁵⁶	Retrospective cohort	Ш	Х		
Chapman-Day et al ⁶¹	Prospective cohort	Ш			Х
Cheng and Cheng ⁶³	Retrospective cohort	II		Х	
Gross et al ¹²⁹	Retrospective cohort	Ш	Х		
Gross et al ¹³⁰	Prospective cohort	Ш	Х		
Gross and Battié ¹²⁴	Prospective cohort	II		Х	
Gross et al ¹²⁸	Cluster RCT	II	Х		
Gross and Battié ¹²³	Prospective cohort	Ш		Х	
Gross et al ¹²¹	Cluster RCT	II	Х		
Gross et al ¹²⁰	Cluster RCT	П	Х		

Journal of Orthopaedic & Sports Physical Therapy® Downloaded from www.jospt.org at on August 2, 2021. For personal use only. No other uses without permission. Copyright © 2021 Journal of Orthopaedic & Sports Physical Therapy®. All rights reserved.

APPENDIX D					
Study	Study Design	LoE	Supporting	Refuting	Conflicting
Haldorsen et al ¹³⁵	RCT		X		
Lemstra et al ¹⁹⁶	RCT	Ш		Х	
Matheson et al ²¹⁶	Retrospective cohort	II			Х
Scheman et al ²⁷⁵	Prospective cohort	Ш		Х	
Brubaker et al ⁴⁰	Cross-section of RCT	Ш	Х		
Denis et al ⁸¹	Cross-sectional	Ш	Х		
Gross et al ¹²⁷	Psychometric study	Ш	Х		
Gross and Battié ¹²⁶	Psychometric study, test-retest cohort	IV	Х		
Mitchell et al ²²⁴	Cross-sectional	IV			Х
Tuckwell et al ³⁰⁶	Prospective cohort, test-retest	IV			Х
Gross ¹¹⁹	Nonsystematic literature review	V			Х

Abbreviations: LoE, Level of Evidence; RCT, randomized controlled trial.

PICO question: "In individuals who have experienced work-related injury/work-impacting illness, what questionnaires and examination procedures have demonstrated reliability and validity for identifying workers with a risk of delayed return to work due to psychosocial factors?"

Psychosocial Factors

Study	Study Design	LoE	Supporting	Refuting
Abegglen et al⁵	Prospective cohort	1	Х	
Fritz et al ¹⁰³	Prospective cohort	I		Х
Fritz and George ¹⁰²	Prospective cohort	I	Х	
Margison and French ²¹¹	Prospective cohort	I	Х	
Schultz et al ²⁷⁶	Prospective cohort	I	Х	
Shaw et al ²⁸²	SLR	I	Х	
Wideman and Sullivan ³⁴⁶	Prospective cohort	I	Х	
Carleton et al ⁵³	Retrospective cohort	II	Х	
Ernstsen and Lillefjell ⁸⁹	Retrospective cohort	Ш		Х
Franche et al ⁹⁹	SLR	II	Х	
Haldorsen et al ¹³⁵	RCT	II	Х	
lles et al ¹⁶³	Prospective cohort	Ш	Х	
Holden et al ¹⁵⁴	Retrospective cohort	Ш	Х	
Park et al ²⁵⁶	Cross-sectional	III	Х	
Velozo et al ³²⁸	Cross-sectional	11		Х
Gross ¹¹⁹	Nonsystematic literature review	V		Х

Abbreviations: LoE, Level of Evidence; RCT, randomized controlled trial; SLR, systematic literature review.

PICO question: "In individuals who have experienced work-related injury/work-impacting illness, what job-demand measures have reliability and validity for use in return-to-work decision making?"

Job Demands

Study	Study Design	LoE
Baker and Jacobs ²⁰	Prospective cohort	I
Backman et al ¹⁹	Prospective cohort	I
Velozo et al ³²⁸	Cross-sectional	III
Escorpizo et al ⁹⁰	Psychometric study	IV
Michel et al ²²²	Descriptive	V

Abbreviation: LoE, Level of Evidence.

APPENDIX D

PICO question: "What measures show effectiveness and efficiency of physical therapy management/treatment of individuals or groups of individuals with work participation limitations following injury or illness?"

Economic and Administrative Outcomes

Study	Study Design	LoE
Cheng et al ⁶⁵	Retrospective cohort	III
Vogel et al ³³⁷	Psychometric cross-sectional	IV
Wasiak et al ³⁴¹	Literature review	Ш

Abbreviation: LoE, Level of Evidence.

INTERVENTIONS

PICO question: "What interventions are shown to be effective in achieving work participation/work-related goals when included in treatment of persons with work participation limitations after injury or illness?"

Communication and Coordination of Services

Study	Study Design	LoE	Supporting	Refuting or No Difference	Conflicting
Loisel et al ²⁰⁶	RCT	I	Х		
Myhre et al ²³³	RCT	I		Х	
Jensen et al ¹⁶⁶	RCT	I		Х	
Jensen et al ¹⁶⁷	RCT analysis	I		Х	
Moll et al ²²⁷	RCT	I		Х	
Ntsiea et al ²⁴²	RCT	I	Х		
Pedersen et al ²⁵⁸	RCT	I		Х	
Stapelfeldt et al ²⁸⁹	RCT	I			Х
van Vilsteren et al ³²⁷	SLR	I			Х
Vogel et al ³³⁸	SLR	I		Х	
Vermeulen et al ³³⁴	RCT	I	Х		
Arnetz et al ¹⁵	RCT	II	Х		
Bültmann et al ⁴³	RCT	II	Х		
Franche et al ¹⁰⁰	SLR	II	Х		
Lambeek et al ¹⁹²	RCT	Ш			Х
Marchand et al ²¹⁰	RCT	Ш		Х	
Saha et al ²⁷¹	RCT	Ш	Х		
Schultz et al ²⁷⁷	Prospective cohort	Ш			Х
Vermeulen et al ³³²	RCT	Ш	Х		
Bernacki et al ²³	Cross-sectional	Ш	Х		

Abbreviations: LoE, Level of Evidence; RCT, randomized controlled trial; SLR, systematic literature review.

Graded, Modified, or Transitional Work as Part of the Plan of Care

Study	Study Design	LoE	Supporting	Refuting	Conflicting
Ntsiea et al ²⁴²	RCT	I	Х		
Roels et al ²⁶⁶	SLR	I	Х		
van Vilsteren et al ³²⁷	SLR	I			Х
Bethge ²⁶	Retrospective cohort	II	Х		
Khan et al ¹⁸¹	SLR	II		Х	
van Duijn et al ³²⁵	Prospective cohort	II		Х	
van Duijn and Burdorf ³²⁴	Prospective cohort	II	Х		
Viikari-Juntura et al ³³⁶	RCT	II	Х		
Williams et al ³⁴⁸	SLR	11			Х

Abbreviations: LoE, Level of Evidence; RCT, randomized controlled trial; SLR, systematic literature review.

APPENDIX D

Ergonomics/Participatory Ergonomics

Study	Study Design	LoE	Supporting	Conflicting
Anema et al ¹³	RCT	ļ	Х	
Arnetz et al ¹⁵	RCT	II	Х	
Franche et al ¹⁰⁰	SLR	II	Х	
Martimo et al ²¹⁴	RCT	II		Х
Steenstra et al ²⁹²	RCT	II	Х	
Verhagen et al ³³⁰	SLR	II		Х

Abbreviations: LoE, Level of Evidence; RCT, randomized controlled trial; SLR, systematic literature review.

Psychologically Informed Practice

Study	Study Design	LoE	Supporting	Refuting	Conflicting
Anema et al ¹³	RCT	1		Х	
Gross et al ¹³¹	Cluster RCT	I	Х		
Hara et al ¹³⁸	RCT	I	Х		
Kool et al ¹⁸⁷	RCT	I	Х		
Kool et al ¹⁸⁶	RCT	I.	Х		
Li et al ¹⁹⁸	RCT	I	Х		
Linton et al ²⁰⁰	RCT	I.	Х		
Meyer et al ²²¹	RCT	I.		Х	
Palmer et al ²⁵²	SLR	I.			Х
Staal et al ²⁸⁸	RCT	I.			Х
Staal et al ²⁸⁷	RCT	I	Х		
Vendrig ³²⁹	Prospective cohort	I.	Х		
Bethge et al ²⁷	RCT	II			Х
Brendbekken et al ³⁷	RCT	II			Х
Campello et al ⁵⁰	RCT	II			Х
Doda et al ⁸⁴	RCT	Ш			Х
Godges et al ¹¹³	RCT	Ш	Х		
Heinrich et al ¹⁴⁵	RCT	Ш		Х	
Jensen et al ¹⁶⁸	RCT	II			Х
Lambeek et al ¹⁹¹	RCT economic evaluation	II	Х		
Leon et al ¹⁹⁷	RCT	II			Х
Marchand et al ²¹⁰	RCT	II		Х	
Marin et al ²¹³	SLR	II			Х
Park et al ²⁵⁵	RCT	II	Х		
Rasmussen et al ²⁶²	RCT	II			Х
Schweikert et al ²⁸⁰	RCT	II	Х		
Steenstra et al ²⁹²	RCT	II		Х	
Steenstra et al ²⁹¹	RCT	Ш		Х	
Suni et al ³⁰¹	RCT	II	Х		
van den Hout et al ³²²	RCT	Ш	Х		
Verhagen et al ³³⁰	SLR	Ш			Х
Wisenthal et al ³⁴⁹	Prospective cohort	Ш	Х		
Hartzell et al ¹⁴⁰	Consecutive cohort	Ш	Х		
Sullivan and Stanish ²⁹⁹	Prospective cohort	Ш	Х		
Taylor et al ³⁰⁴	Prospective cohort	III	Х		
de Jong et al ⁷⁸	Case series	IV	Х		

APPENDIX D

Education

Study	Study Design	LoE	Supporting	Refuting or No Difference	Conflicting
Chaléat-Valayer et al ⁶⁰	RCT	I		Х	
Macedo et al ²⁰⁹	RCT	I	Х		
Esmaeilzadeh et al93	RCT	II			Х
Hagen et al ¹³⁴	RCT	II	Х		
Molde Hagen et al ²²⁶	RCT	II			Х
Hazard et al ¹⁴¹	RCT	П		Х	
Ketelaar et al ¹⁷⁹	RCT	II		Х	
Rasmussen et al ²⁶²	RCT	I			Х

Abbreviations: LoE, Level of Evidence; RCT, randomized controlled trial.

Progressive/Graded Exercise

Study	Study Design	LoE	Supporting	Refuting	Conflicting
Andersen et al ⁹	RCT	I	Х		
Andersen et al ¹⁰	RCT	I		Х	Х
Schaafsma et al ²⁷⁴	SLR of RCTs	I			Х
Sundstrup et al ³⁰⁰	RCT	I	Х		

 $\label{eq:abbreviations: LoE, Level of Evidence; RCT, randomized controlled trial; SLR, systematic literature review.$

Care Involving Multiple Components^a

Study	Study Design	LoE	Supporting	Refuting	Conflicting
Andersen et al ⁸	RCT			3	
Carroll et al ⁵⁸	RCT	I	3		
Heathcote et al ¹⁴²	RCT	I	2		
Hegewald et al ¹⁴⁴	SLR	I			2
Karjalainen et al ¹⁷⁶	SLR	I	3		
Kool et al ¹⁸⁷	RCT	I	2		
Kool et al ¹⁸⁶	RCT	I	2		
Loisel et al ²⁰⁶	RCT economic evaluation	I	3		
Palmer et al ²⁵²	SLR	L			2
Pedersen et al ²⁵⁸	RCT	I		2	
Poulsen et al ²⁶¹	RCT	I			2
Roche et al ²⁶⁴	RCT	I			2
Skagseth et al ²⁸⁵	RCT	L		2	
Verhoef et al ³³¹	SLR	I	2		
Wegrzynek et al ³⁴³	SLR	I			2
Aas et al ²	SLR of RCTs	Ш			2
Aasdahl et al ³	RCT	Ш		1	
Anderson et al ¹¹	RCT	Ш			1
Bethge et al ²⁷	RCT	Ш			2
Brendbekken et al ³⁷	RCT	Ш			1
Bültmann et al ⁴³	RCT	Ш	2		
Campello et al ⁵⁰	RCT	Ш			1
Carlsson et al ⁵⁴	RCT	Ш		1	
Cheng and Hung ⁶⁴	RCT	I	3		
Cullen et al ⁷³	SLR	Ш	3		
Dellve et al ⁷⁹	RCT	I	1		
Gismervik et al ¹¹²	RCT	I	2		
Haldorsen et al ¹³⁵	RCT	Ш			1
IJzelenberg et al ¹⁶¹	RCT	Ш		3	

APPENDIX D

Study	Study Design	LoE	Supporting	Refuting	Conflicting
Jensen et al ¹⁶⁸	RCT				1
Lambeek et al ¹⁹¹	RCT economic evaluation	II	3		
Lambeek et al ¹⁹³	RCT	Ш	3		
Lambeek et al ¹⁹²	RCT process evaluation	Ш	3		
Leon et al ¹⁹⁷	RCT	II			1
Loisel et al ²⁰⁵	Prospective cohort	II	3		
Marin et al ²¹³	SLR	Ш	2		
Meijer et al ²²⁰	RCT	II			2
Momsen et al ²²⁸	RCT	II		2	
Park et al ²⁵⁵	RCT	Ш	3		
Rasmussen et al ²⁶²	RCT	Ш			1
Schweikert et al ²⁸⁰	RCT	II			1
van den Hout et al ³²²	RCT	II	1		
Vermeulen et al ³³⁵	Prospective cohort	Ш	2		
Voss et al ³³⁹	Outcome study	Ш	2		
Williams et al ³⁴⁸	SLR	Ш	3		
Hartzell et al ¹⁴⁰	Consecutive cohort	Ш	1		
Gagnon et al ¹⁰⁶	Retrospective cohort	Ш	1		
Mayer et al ²¹⁸	Prospective cohort	Ш	1		
Poulain et al ²⁶⁰	Prospective cohort	Ш	1		

Abbreviations: LoE, Level of Evidence; RCT, randomized controlled trial; SLR, systematic literature review.

^{*1}, Exercise plus behavioral interventions are clinic based and may include education; general or nonspecific exercise such as strengthening, stretching, or conditioning; and a psychosocial or behavioral component. 2, Work-focused interventions are clinic based and target achieving goals related to return to work, such as the inclusion of graded work-specific activities (ie, lift, push, carry, squat, etc), and developing a return-to-work plan, which may include contact with the workplace. 3, Jobsite interventions include active involvement of the worker, the employer, and rehabilitation professionals in the workplace.

Abbreviation: PICO, population/problem, intervention, comparison, outcome.

APPENDIX E

LEVELS OF EVIDENCE TABLE^a

		Pathoanatomic/Risk/Clinical Course/Prognosis/Differential		Prevalence of Condition/	
Level	Intervention/Prevention	Diagnosis	Diagnosis/Diagnostic Accuracy	Disorder	Exam/Outcomes
I	Systematic review of high-quality RCTs High-quality RCT ^b	Systematic review of prospective cohort studies High-quality prospective cohort study ^c	Systematic review of high-quality diagnostic studies High-quality diagnostic study ^d with validation	Systematic review, high-quality cross-sectional studies High-quality cross-sectional study ^e	Systematic review of prospective cohort studies High-quality prospective cohort study
Ι	Systematic review of high-quality cohort studies High-quality cohort study ^c Outcomes study or ecological study Lower-quality RCT ^r	Systematic review of retrospec- tive cohort study Lower-quality prospective cohort study High-quality retrospective cohort study Consecutive cohort Outcomes study or ecological study	Systematic review of exploratory diagnostic studies or consec- utive cohort studies High-quality exploratory diag- nostic studies Consecutive retrospective cohort	Systematic review of studies that allows relevant estimate Lower-quality cross-sectional study	Systematic review of lower-quali- ty prospective cohort studies Lower-quality prospective cohort study
III	Systematic reviews of case-con- trol studies High-quality case-control study Lower-quality cohort study	Lower-quality retrospective cohort study High-quality cross-sectional study Case-control study	Lower-quality exploratory diagnostic studies Nonconsecutive retrospective cohort	Local nonrandom study	High-quality cross-sectional study
IV	Case series	Case series	Case-control study		Lower-quality cross-sectional study
٧	Expert opinion	Expert opinion	Expert opinion	Expert opinion	Expert opinion

^aAdapted from Phillips et al.²⁵⁹ See also APPENDIX F.

^bHigh quality includes RCTs with greater than 80% follow-up, blinding, and appropriate randomization procedures.

^cHigh-quality cohort study includes greater than 80% follow-up.

^dHigh-quality diagnostic study includes consistently applied reference standard and blinding.

^eHigh-quality prevalence study is a cross-sectional study that uses a local and current random sample or censuses.

Weaker diagnostic criteria and reference standards, improper randomization, no blinding, and less than 80% follow-up may add bias and threats to validity.

APPENDIX F

PROCEDURES FOR ASSIGNING LEVELS OF EVIDENCE

Quality Assessment

The quality and strength of evidence for each study included for data extraction were analyzed. The Centre for Evidence-Based Medicine (Oxford, UK) has outlined a strategy for assessing the level of evidence for studies. The Centre for Evidence-Based Medicine Levels of Evidence are assigned based on the nature of the research question and study design. The Levels of Evidence range from I to V, with I representing the highest Level of Evidence (eg, a systematic review of high-quality randomized clinical trials) and V representing the lowest Level of Evidence (eg, expert opinion).²⁵⁹ Articles may be downgraded, according to the Centre for Evidence-Based Medicine criteria, when the quality of the study is poor. Decisions regarding the assignments of Levels of Evidence were determined through discussion and consensus between members of the Guideline Development Group.

Each recommendation was assigned a grade based on the Level of Evidence for the studies that were used to formulate the guidance statement. Strength of recommendation is graded A through F, with A representing the highest Level of Evidence (eg, consistent level I studies) and F representing the lowest Level of Evidence (level V studies or inconclusive evidence).²¹⁹ Grades of recommendation were utilized to determine how well the scientific literature collectively supports (or refutes) the guidance statements.

Heuristic Decision Making

An heuristic decision-making approach was used to guide the process of formulating recommendations, assessing the quality of evidence, and assigning the grades of recommendation. While this is an imperfect method, it is both practical and sensible for a number of reasons, including the fact that patient values and preferences and clinician expertise and experience are the foundation of evidence-based practice. Quality was not specifically scored, but rather weighted based on the low or high quality in each Level of Evidence, with consideration of relevant elements such as follow-up, attrition rate, sample size, design, data variance, and consensus.

Grades of recommendation were based on the preponderance of evidence that either supported or refuted the guidance statement. A preponderance of evidence had to be either supporting or refuting the guidance statement in question. Because the goal of this research was to help guide physical therapy practice rather than provide a prescription for treatment, an heuristic-driven approach was determined to be the best way to present the outcomes.

Internal Group Review Phase

The recommendation statements were sent to the Guideline Development Group for internal review. A series of teleconferences to review the guidance statements were held. Team members performed quality assurance by means of having 2 people independently review and provide comments on each guidance statement and the corresponding set of evidence.

APPENDIX G

GENERAL STUDY INFORMATION AND LEVEL OF EVIDENCE TABLE

Study	Country	Study Design	Condition(s) Included	LoE	LoE Rationale Synopsis
Aas et al ²	Norway	SLR of RCTs	Neck pain	II	Intervention effectiveness, low-quality RCTs due to lack of blinding (via GRADE)
Aas et al ¹	Norway	Prospective cohort	Stroke, including subarachnoid hemorrhage	Ι	Prognosis, follow-up data not included, risk factor study, n = 137, lower quality
Aasdahl et al ³	United States	RCT	Musculoskeletal, psychological, and general unspecified disorders	II	Intervention, RCT with parallel groups, decent sample size, low quality
Abásolo et al⁴	Spain	Analysis of RCT	Musculoskeletal disorders	II	Prognosis, not an RCT, no blinding in the original study, large sample size
Abegglen et al⁵	Switzerland	Prospective cohort	Workplace accidents	I	Exam/validation psychometric study and progno sis, greater than 80% follow-up, large sample size, screening tool
Alexy and Webb ⁶	United States	Psychometric study	Musculoskeletal injuries	II	Validation, prognosis, consecutive cohort, greater than 80% follow-up, n = 109, high quality
Andersen et al ¹⁰	Denmark	RCT	Upper back or upper-body pain	I	Intervention, greater than 80% follow-up, single blind
Andersen et al ⁹	Denmark	RCT	Upper back or upper-body pain	I	Intervention, efficacy, greater than 80% follow-up single blind, n = 141
Andersen et al ⁸	Denmark	RCT	Chronic musculoskeletal pain	I	Intervention, greater than 80% follow-up, examin er blind, n = 66, allocation concealment
Anderson et al ¹¹	Norway	RCT	Chronic pain	II	Intervention, less than 80% follow-up, n = 52 (predominantly women)
Anema et al ¹²	the Netherlands	Prospective cohort	Back pain	Ш	Intervention, less than 80% follow-up (77% at 2 years), n = 1631
Anema et al ¹³	the Netherlands	RCT	Back pain	I	Intervention, greater than 80% follow-up, single blind, n = 196
Armijo-Olivo et al ¹⁴	Canada	Validation study	Upper extremity musculoskeletal	Ι	Prognosis, retrospective study, n = 3036, greater than 80% data available, high quality
Arnetz et al ¹⁵	Sweden	RCT	Musculoskeletal	Ι	Intervention, no blinding, less than 80% follow-u n = 137
Azoulay et al ¹⁷	Canada	Prospective cohort	Back pain	II	Clinical course, greater than 80% follow-up, n = 35, concealed assessment of the control grou (not possible for those with musculoskeletal disorders), high quality
Backman et al ¹⁹	Canada	Prospective cohort	Inflammatory arthritis	Ш	Exam development, n = 19
Baker and Jacobs ²⁰	United States	Psychometric study	Discomfort with computer use	I	Exam, prospective cohort, n = 30
Baldwin et al ²¹	United States	Prospective cohort	Back pain	II	Prognosis, validation study, less than 80% follow-up, large sample size, low quality
Bergström et al ²²	Sweden	Psychometric study	Back pain	I	Exam, validity study, prospective cohort, 89% follow-up with the cohort at 2 years, n = 105, high quality
Bernacki et al ²³	United States	Outcome study	Work-related conditions	III	Comparative intervention effectiveness, cross-sectional, use of retrospective data for comparison, no attrition noted
Bernacki et al ²⁴	United States	Retrospective cohort	All workers' compensation conditions for 10 years with lost-time claims	III	Course of care, comparison cohort, high sample size, but limited study design/relevance
Besen et al ²⁵	United States	Retrospective cohort	Back pain	III	Prognosis, less than 50% of initial cohort, n = 24 low quality
Bethge et al ²⁷	Germany	RCT	Musculoskeletal disorders		Intervention, less than 80% follow-up, n = 118
Bethge ²⁶	Germany	Retrospective cohort	Individuals with work disability absence	Ш	Intervention, no dropouts, large sample size, high quality

APPENDIX G

Study	Country	Study Design	Condition(s) Included	LoE	LoE Rationale Synopsis
Bethge et al ²⁸	Germany	Cross-sectional study	Individuals with work absence who may need rehabilitation		Prognosis/clinical course, large sample size, high quality
Bhatia et al ²⁹	United States	Retrospective cohort	Rotator cuff tears	Ш	Prognosis, less than 80% follow-up, n = 78, low quality
Blanchette et al ³⁰	Canada	Retrospective cohort	Back pain	II	Course of care, large sample size, approximately 3% loss to follow-up, high quality
Blangsted et al ³¹	Denmark	RCT	Neck and shoulder musculoskele- tal problems	ll	Intervention, 71% follow-up, large sample size
Bogefeldt et al ³²	Sweden	RCT	Back pain with or without radiation	I	Intervention, randomization, blinding, 100% follow-up, n = 160
Bondesson et al ³³	Sweden	Cross-sectional study	Breast cancer (women)	III	Course of care, 83% follow-up, large sample size high quality
Bontoux et al ³⁴	France	Prospective cohort	Chronic back pain	III	Intervention, 70% follow-up, n = 87, low quality
Braathen et al ³⁵	Norway	Psychometric study	Musculoskeletal disorders, com- mon mental health problems, fatigue or burnout	III	Examination, cross-sectional study, greater than 80% follow-up, n = 193, high quality
Branton et al ³⁶	Canada	Psychometric study	Trunk, upper extremity, and lower extremity problems	I	Examination, prospective cohort, greater than 80% follow-up, n = 147, high quality
Brendbekken et al ³⁷	Norway	RCT	Musculoskeletal pain (including fibromyalgia)	II	Intervention, no blinding, n = 284, greater than 80% follow-up
Brouwer et al ³⁸	the Netherlands	Prospective cohort	Musculoskeletal, limb, and mental health conditions and "other" (included circulatory, digestive, neurological, and respiratory system diseases)	I	Prognosis, clinical course, greater than 80% follow-up, large sample size
Brox and Frøystein ³⁹	the Netherlands	RCT	Not available	II	Intervention, less than 80% follow-up, $n = 119$
Brubaker et al ⁴⁰	United States	Psychometric study	Musculoskeletal pain	III	Exam (subset of RCT), randomized, single blind = 49, cross-sectional/test-only outcome desi
Brusco et al ⁴¹	Australia	Analysis of RCT	Orthopaedic or neurologic diagnoses	Ι	Intervention, greater than 80% follow-up, single blind, n = 137, adequate randomization
Buijs et al ⁴²	the Netherlands	Qualitative study	Chronic back pain	V	Course of care, expert opinion, n = 20
Bültmann et al ⁴³	the Netherlands	RCT	Musculoskeletal disorders	II	Intervention, economic analysis, less than 80% follow-up, n = 119
Burns et al ⁴⁴	United States	Prospective cohort	Back and extremity pain	II	Risk, clinical course, less than 80% follow-up, n 71 (predominantly male)
Busch et al ⁴⁷	Sweden	Retrospective cohort	Musculoskeletal pain	III	Intervention, less than 80% follow-up, large sample size
Busse et al ⁴⁸	Canada	Retrospective cohort	Acute back injury	Ι	Clinical course, greater than 80% follow-up, larg sample size, systematic review of prospective cohorts/outcomes
Butler and Johnson ⁴⁹	United States	Prospective cohort	Back pain	II	Course of care, less than 80% follow-up, large sample size
Campello et al ⁵⁰	United States	RCT	Nonspecific low back pain	II	Intervention, less than 80% follow-up, n = 33, single blind
Cancelliere et al ⁵¹	Canada	SLR	Musculoskeletal conditions, mental health disorders, traumatic and acquired brain injury, stroke, cardiovascular conditions, MS	I	Prognosis/clinical course, SLR of 56 SLRs
Carlesso et al ⁵²	Canada	Cross-sectional study	Chronic back pain	III	Prognosis, large sample size, high quality
Carleton et al ⁵³	Canada	Retrospective cohort	Chronic back pain	II	Prognosis/clinical course, adequate follow-up, n 108, high quality
Carlsson et al⁵⁴	Sweden	RCT	Psychiatric and musculoskeletal diagnoses	II	Course of care, no blinding, n = 36

Table continues on page CPG93.

APPENDIX G

Study	Country	Study Design	Condition(s) Included	LoE	LoE Rationale Synopsis
Carlsson et al ⁵⁵	Sweden	Prognosis	Chronic pain or mild to moderate mental health conditions	II	Longitudinal design from 2 RCTs, prospective cohort, large sample size, randomization, no mention of blinding, less than 80% follow-up, low quality
Caron et al ⁵⁶	France	Psychometric study	Musculoskeletal disorders of the spine and upper extremity and acquired brain injury	Ι	Exam/diagnosis, retrospective cohort, nonconsec- utive, n = 149, lower quality
Carriere et al ⁵⁷	Canada	Prospective cohort	Back or neck pain	II	Prognosis, less than 80% follow-up (109/140 had full data)
Carroll et al ⁵⁸	United Kingdom	SLR	Back pain and musculoskeletal conditions	I	Intervention, economic evaluation, predominantly RCTs (8/13; others were of moderate quality), heterogeneity of interventions, no meta-anal- ysis
Chaléat-Valayer et al ⁶⁰	France	RCT	Low back pain for more than 3 months	I	Intervention, 2 arms, single blind, greater than 80% follow-up, large sample size
Chapman-Day et al ⁶¹	United States	Prospective cohort	Soft tissue spinal injuries, upper and lower extremity injuries	II	Prognosis, n = 99, 63% follow-up, low quality
Chen et al ⁶²	Taiwan	Case-control study	Forearm, wrist, hand trauma	III	Prognosis, n = 80
Cheng et al ⁶⁵	United States	Retrospective cohort	Upper extremity diagnosis	III	Outcomes, less than 80% follow-up, n = 221
Cheng and Cheng ⁶³	China	Psychometric study	Distal radius fracture	II	Exam, validation study, retrospective cohort, greater than 80% follow-up, n = 194
Cheng and Hung ⁶⁴	China	RCT	Rotator cuff tendinitis	11	Intervention, no blinding, n = 94
Chopp-Hurley et al ⁶⁶	Canada	RCT	Hip and knee osteoarthritis	I	Intervention, greater than 80% follow-up, n = 24, assessor blinded
Clausen et al ⁶⁷	Denmark	Prospective survey cohort	Consecutive individuals with work-limiting problems for more than 8 weeks	I	Clinical course/risk factor, large sample size, ad- ministratively followed all those with extended work absence
Cochrane et al ⁶⁸	Ireland	SLR	Musculoskeletal back, neck, or extremity pain	I	Intervention, SLR of RCTs with meta-analysis, larg sample size
Cochrane et al ⁶⁹	Ireland	Cross-sectional study	Musculoskeletal disorders	III	Prognosis, risk, cross-sectional, n = 155
Comper et al ⁷⁰	Brazil	RCT	Musculoskeletal disorders	I	Intervention, adequate randomization/blinding, n = 491, greater than 80% follow-up
Cougot et al ⁷¹	France	Prospective cohort	Chronic low back pain	II	Prognosis, 78% follow-up, n = 217, low quality
Cullen et al ⁷³	Canada	SLR	Musculoskeletal and pain-related conditions and mental health conditions	Ι	Intervention, medium- to high-quality RCTs (36 studies)
Dale et al ⁷⁴	United States	Psychometric study	Workers at risk for carpal tunnel syndrome	II	Examination, prospective cohort, less than 80% follow-up, n = 551
de Buck et al ⁷⁷	the Netherlands	SLR	Rheumatic diseases	II	Intervention effectiveness, no RCTs (n varied from 52 to greater than 4 million)
de Buck et al ⁷⁶	the Netherlands	Analysis of RCT	Chronic arthritis and rheumatic diseases	II	Prognosis, no blinding (n = 140 at start), 80% follow-up
de Jong et al ⁷⁸	the Netherlands	Case series	Upper extremity disorders	IV	Intervention, case series, n = 8, sequential randomized and replicated single-case experi- mental-phase design
Dellve et al ⁷⁹	Sweden	RCT	Chronic neck pain	II	Intervention, no blinding, less than 80% follow-up n = 633, predominantly female
Demou et al ⁸⁰	United Kingdom	Prospective cohort	Musculoskeletal and mental health	III	Intervention, less than 80% follow-up, large sample size
Denis et al ⁸¹	Canada	Cross-sectional study	Low back pain	III	Prognosis, n = 100 (nursing, all female)
Dersh et al ⁸²	United States	Consecutive retrospective cohort	Chronic disabling back conditions and psychiatric disorders	II	Prognosis, large sample size, 91% completion
Desmeules et al ⁸³	Canada	SLR	Rotator cuff tendinopathy	II	Intervention, 10 RCTs (no meta-analysis), low quality

Table continues on page CPG94.

APPENDIX G

Study	Country	Study Design	Condition(s) Included	LoE	LoE Rationale Synopsis
Doda et al ⁸⁴	Australia	RCT	Musculoskeletal pain and discomfort	ll	Intervention, n = 242, 40% attrition, low quality
Donceel et al ⁸⁵	Belgium	RCT	Herniated lumbar disc problems post surgery	II	Course of care, large sample size, no mention of blinding, no dropouts
Driessen et al ⁸⁷	the Netherlands	Cluster RCT	Back or neck pain	II	Intervention, less than 80% follow-up, large sample size
Driessen et al ⁸⁶	the Netherlands	RCT	Back or neck pain	II	Intervention, less than 80% follow-up, large sample size
Ernstsen and Lillefjell ⁸⁹	Norway	Retrospective cohort	Chronic musculoskeletal pain	Ш	Intervention, greater than 80% follow-up, n = 92
Escorpizo et al ⁹⁰	Switzerland	Psychometric study	Not available	IV	Exam, SLR for measures related to productivity matched to the ICF: content validity, utility, reliability agreement of measures and the ICF (kappa and CI)
Esmaeilzadeh et al ⁹³	Turkey	RCT	Upper extremity musculoskeletal disorders	ll	Intervention, less than 80% follow-up, n = 84
Evanoff et al ⁹⁴	United States	Prospective cohort	Musculoskeletal disorders	III	Intervention, follow-up varied from 66% to 80% (less than 80%)
Faber et al ⁹⁵	the Netherlands	SLR	Rotator cuff impingement syndrome/tears	II	Intervention, all RCTs (6/18 were high-quality studies)
Feuerstein et al ⁹⁸	United States	Prospective cohort	Upper extremity disorders		Intervention, less than 80% follow-up, $n = 131$
Franche et al ⁹⁹	Canada	Psychometric study	Musculoskeletal and other pain-related conditions	II	Examination, prospective cohort, less than 80% follow-up, large sample size
Franche et al ¹⁰⁰	Canada	SLR	Back or upper extremity musculo- skeletal disorders	II	Intervention effectiveness, less than 50% were RCTs, large sample size
Fransen et al ¹⁰¹	New Zealand	Prospective cohort	Chronic back pain	II	Prognosis, less than 80% follow-up, large sample size
Fritz et al ¹⁰³	United States	Psychometric study	Acute back pain	I	Examination, prospective cohort, 100% follow-up at 4 weeks, n = 69
Fritz and George ¹⁰²	United States	Prospective cohort	Low back pain	I	Examination, prognosis, prospective cohort, greater than 80% follow-up, n = 78
Gabel et al ¹⁰⁵	Australia	Psychometric study	Acute musculoskeletal injuries	I	Examination, prospective cohort, greater than 80% follow-up, n = 143
Gagnon et al ¹⁰⁶	United States	Retrospective cohort	Chronic conditions (including back pain)	III	Intervention, less than 80% completion, $n = 101$
Ganesh et al ¹⁰⁸	India	Prospective cohort	Back pain	III	Intervention, less than 80% follow-up, $n = 51$
Gatchel et al ¹⁰⁹	United States	Prospective cohort	Chronic disabling musculoskeletal disorders	Ι	Prognosis, clinical course, n = 150, greater than 80% follow-up
Gauthier et al ¹¹⁰	Canada	Prospective cohort	Soft tissue injuries	II	Risk, prognosis, n = 255, greater than 80% follow-up
Gismervik et al ¹¹²	Norway	RCT	Musculoskeletal, psychological, or general diagnoses	II	Intervention, open-label parallel RCT, n = 166, 789 follow-up, intention to treat, partial blinding
Godges et al ¹¹³	United States	RCT	Low back pain	II	Intervention, no randomization or blinding noted, = 36, low quality
Gouin et al ¹¹⁴	Canada	Analysis of case studies	Musculoskeletal or common mental health disorders	V	Course of care, secondary analysis, interviews, n = 27
Gouttebarge et al ¹¹⁶	the Netherlands	Psychometric study	Musculoskeletal disorders	IV	Examination, validation study, cross-sectional, n = 72, low quality
Gouttebarge et al ¹¹⁵	the Netherlands	Psychometric study	Musculoskeletal disorders	I	Examination, prospective cohort, prognosis/out- comes, n = 60, 83% follow-up
Gram et al ¹¹⁷	Denmark	RCT	Musculoskeletal pain	II	Intervention, no blinding, $n = 67$
Gray and Howe ¹¹⁸	United Kingdom	SLR	Not available	II	Course of care, 15 studies, generally low quality (2 RCTs), risk of bias in some studies, and a number of low-quality studies included

Table continues on page CPG95.

Study	Country	Study Design	Condition(s) Included	LoE	LoE Rationale Synopsis
Gross et al ¹³⁰	Canada	Prospective cohort	Musculoskeletal disorders	ll	Prognosis, exam, 69% had functional data, n = 582, low quality
Gross et al ¹²⁹	Canada	Retrospective cohort	Low back pain	III	Prognosis, 76% from initial sample had complet data sets
Gross et al ¹²⁸	Canada	Psychometric study	All work injury claims except brain injury or disease	II	Examination, n = 372, cluster RCT, less than 80% follow-up, no blinding
Gross et al ¹²⁷	Canada	Psychometric study	Back pain	II	Exam/outcome, good sample size, retrospective cohort study, high follow-up
Gross and Battié ¹²⁵	Canada	Prospective cohort	Musculoskeletal conditions	II	Prognosis, n = 1040, 56% had complete data, 100% data for those included, lower quality
Gross and Battié ¹²²	Canada	Longitudinal cohort	Upper extremity disorders	I	Prognosis/risk, prospective, n = 336, 85% with complete data, high quality
Gross and Battié ¹²³	Canada	Prospective cohort	Chronic back pain	11	Prognosis, n = 130, 54% response rate, low qual
Gross and Battié ¹²⁴	Canada	Retrospective cohort	Back injury	Ш	Prognosis, n = 226, 81% with complete data
Gross and Battié ¹²⁶	Canada	Psychometric study	Back pain	IV	Examination, cohort, n = 28, 75% participation in both days (test-retest), low quality
Gross et al ¹²¹	Canada	Prognosis/outcome	Musculoskeletal disorders	II	Examination, n = 225, cluster RCT, 73% complet follow-up
Gross et al ¹²⁰	Canada	Cluster RCT	Musculoskeletal disorders	II	Outcomes, examination, n = 203, cluster RCT, 54% participation in follow-up interviews
Gross ¹¹⁹	Canada	Literature review	Not available	V	Examination, nonsystematic literature review, expert opinion
Gross et al ¹³¹	Canada	Cluster RCT	Musculoskeletal conditions	I	Intervention, adequate follow-up, large sample size, randomization, blinded assessors
Grossi et al ¹³²	Sweden	Cross-sectional	Musculoskeletal pain	III	Prognostic, n = 586, high quality
Haahr and Andersen133	Denmark	RCT	Lateral epicondylitis	1	Prognostic, n = 266, greater than 80% follow-up
Molde Hagen et al ²²⁶	Norway	RCT	Back pain	Ш	Intervention, economic, no blinding, n = 457
Hagen et al ¹³⁴	Norway	RCT	Low back pain	II	Intervention, no blinding, n = 457, less than 80% follow-up
Haldorsen et al ¹³⁵	Norway	RCT	Musculoskeletal pain	II	Prognosis, risk, economic, large sample size, no blinding
Awang et al ¹⁶	Malaysia	Retrospective cohort	General injuries, lower limbs, illness/diseases, upper limbs	III	Prognosis, n = 9850, fewer than 80% included in analysis
Hankins and Reid ¹³⁷	United States	Cross-sectional	General work-related injuries	III	Prognostic, large sample size, high quality
Hara et al ¹³⁸	Norway	RCT	Mental disorders, musculoskel- etal disorders, chronic pain, chronic fatigue	I	Intervention, single blind, randomization, n = 213 greater than 80% follow-up, high quality
Haraldsson et al ¹³⁹	Sweden	Psychometric study	Not available	IV	Exam, tool development, validation study, conve nience study, limited response rate (content validity index), large sample size
Hartzell et al ¹⁴⁰	United States	Consecutive cohort	Chronic neck and back pain	III	Intervention, n = 1113, 76% follow-up
Hazard et al ¹⁴¹	United States	RCT	Low back injury	Ш	Intervention, no blinding, n = 489
Heathcote et al ¹⁴²	Australia	SLR	Acute traumatic injury presenting to hospital for acute manage- ment and rehabilitation	Ι	Intervention, SLR and meta-analysis, primarily RCTs (19/21 were high quality)
Hebert and Ashworth ¹⁴³	Canada	Retrospective cohort	Lower extremity amputation	Ш	Prognosis, n = 88, high quality
Hegewald et al ¹⁴⁴	Germany	SLR	Coronary artery disease	I	Intervention, Cochrane meta-analysis, 39 SLRs (primarily RCTs, although some were of lower quality), certainty of evidence was low to mod erate for various interventions/outcomes
Heinrich et al ¹⁴⁵	the Netherlands	RCT	Musculoskeletal disorder	II	Intervention, n = 254, no blinding, greater than 80% follow-up
Heymans et al ¹⁴⁹	the Netherlands	Retrospective cohort	Low back pain	II	Intervention/prognosis, 100% data available, lar sample size, high quality

 		_
1.1.	 IX (
2 P P	1 P. W.	C
		-

Study	Country	Study Design	Condition(s) Included	LoE	LoE Rationale Synopsis
Heymans et al ¹⁴⁸	the Netherlands	Analysis of RCT	Low back pain	I	Prognosis, high quality, greater than 80% follow-up, large sample size
Heymans et al ¹⁴⁷	the Netherlands	RCT	Low back pain	Ι	Intervention, prognosis, greater than 80% for primary outcomes (return to work)
Heymans et al ¹⁴⁶	the Netherlands	Prospective cohort	Low back pain	II	Prognosis, clinical prediction rule validation study, n = 628, less than 80% follow-up
Hirth et al ¹⁵⁰	Australia	Retrospective cohort	Hand/finger tendon repairs	II	Intervention, n = 134, greater than 80% follow-up, high quality
Hlobil et al ¹⁵³	the Netherlands	RCT	Back pain	Ι	Intervention, costs, blinding, greater than 80% follow-up, randomization
Hlobil et al ¹⁵²	the Netherlands	RCT	Back pain	Ι	Intervention, n = 134, blinding, greater than 80% follow-up, randomization
Hlobil et al ¹⁵¹	the Netherlands	SLR	Back pain	L	Intervention, SLR of RCTs (high and low quality)
Holden et al ¹⁵⁴	Australia	Psychometric study	Musculoskeletal disorders	II	Examination, prognosis, retrospective cohort, n = 117, high quality
Hoosain et al ¹⁵⁵	South Africa	SLR	Upper-limb conditions including traumatic injury, degenerative conditions, or nonspecific upper-limb pain	I	Intervention, SLR (primarily RCTs; 9 high quality, 7 medium quality, 1 low quality)
Hou et al ¹⁵⁷	Taiwan	Prospective cohort	Upper- and lower-limb orthopaedic trauma requiring hospitalization	I	Prognosis, n = 154, greater than 80% follow-up at 6 months
Hou et al ¹⁵⁶	Taiwan	SLR of RCTs	Traumatic upper extremity injuries	Ι	Intervention, Cochrane review
Houben et al ¹⁵⁸	the Netherlands	Psychometric study	Not available	IV	Examination, prognosis, cross-sectional study, low quality, n = 297, 49% response rate
Hoving et al ¹⁵⁹	the Netherlands	SLR	Breast cancer	II	Intervention, noncontrolled studies, 100% female/ breast cancer
Hunt et al ¹⁶⁰	Canada	Prospective cohort	Low back injury	1	Prognosis, n = 159, 83% follow-up
IJzelenberg et al ¹⁶¹	the Netherlands	RCT	Low back pain	II	Intervention, n = 489, less than 80% follow-up
lkezawa et al ¹⁶²	Canada	Psychometric study	Not available	IV	Reliability study, n = 36, cross-sectional, 31% response rate
lles et al ¹⁶³	Australia	Prospective cohort	Conditions involved in workers' compensation claims population	Ι	Risk evaluation/exam, less than 80% follow-up, large sample size
Jensen et al ¹⁶⁸	Sweden	RCT	Spinal pain		Intervention, $n = 214$, less than 80% follow-up
Jensen et al ¹⁶⁶	Denmark	RCT	Low back pain	I	Intervention, large sample size, 100% follow-up for primary outcome (return to work) and 71% follow-up for secondary outcomes (pain, perceived disability, fear avoidance)
Jensen ¹⁶⁵	Denmark	Prospective cohort	Musculoskeletal conditions and/or common mental illness	III	Course of care, intervention, nonrandomized, large sample size, 74% follow-up, low quality
Jensen et al ¹⁶⁷	Denmark	Analysis of RCT	Back pain	Ι	Intervention, economic analysis, large sample size, greater than 80% follow-up
Jousset et al ¹⁶⁹	France	RCT	Chronic low back pain	II	Intervention, no blinding, n = 84
Joy et al ¹⁷⁰	United States	Descriptive cohort study	Low back pain	II	Prognosis, n = 115, observational data from a cohort, 100% follow-up
Kajiki et al ¹⁷²	Japan	RCT	Low back pain	Ι	Intervention, blinding, randomization, large sample size, greater than 80% follow-up
Kapoor et al ¹⁷³	United States	Prospective cohort	Acute back pain	Ι	Course of care, large sample size, greater than 80% follow-up
Karjalainen et al ¹⁷⁶	Finland	SLR	Back pain	I	Intervention, SLR of high-quality RCTs
Karjalainen et al ¹⁷⁵	Finland	SLR	Back pain		Intervention, SLR of low-quality RCTs
Karjalainen et al ¹⁷⁴	Finland	RCT	Back pain	II	Intervention, n = 164, adequate follow-up, no blinding

APPENDIX G

Study	Country	Study Design	Condition(s) Included	LoE	LoE Rationale Synopsis
Keeney et al ¹⁷⁷	United States	Prospective cohort	Back injury	II	Prognosis, large sample size, less than 80% follow-up, low quality
Ketelaar et al ¹⁷⁹	the Netherlands	RCT	Not available	I	Intervention, large sample size, less than 80% follow-up, low quality
Keyes et al ¹⁸⁰	United States	Low-quality cohort	General workers' compensation injuries	III	Course of care, prognosis, large sample size, response rate less than 80% (44%), low qual
Khan et al ¹⁸¹	Australia	SLR	MS	II	Intervention, 1 RCT, 1 controlled trial
Kilgour et al ¹⁸²	Australia	SLR	Not available	Ш	Course of care, SLR of non-RCT, qualitative studi
Kinnunen and Nätti ¹⁸³	Finland	Psychometric study	Not available	Ш	Exam, prognosis, cross-sectional, large sample size, administrative data, high quality
Kirsh and McKee ¹⁸⁴	Canada	Participatory research study	Generalized workers' compensa- tion claimants	IV	Prognosis, survey, cross-sectional, limited response, n = 290, nonrandom
Kishino et al ¹⁸⁵	United States	Prospective cohort	Back pain	1	Intervention, n = 68, 100% follow-up, high qualit
Kool et al ¹⁸⁶	Switzerland	RCT	Back pain	I	Intervention, randomization, blinding, n = 174, greater than 80% follow-up
Kool et al ¹⁸⁷	Switzerland	RCT	Nonacute back pain	I	Intervention, randomization, single blinding, greater than 80% follow-up
Kuijer et al ¹⁸⁸	the Netherlands	Psychometric study	Chronic back pain	I	Exam, prognosis, explorative prognostic cohort, small (n = 18), high quality
Kuijpers et al ¹⁸⁹	the Netherlands	Prospective cohort study	Shoulder pain	Ι	Prognosis, risk, n = 350, 30% response rate at 6-month follow-up
Kvam et al ¹⁹⁰	Norway	Prospective cohort study	Musculoskeletal pain that may be in combination with mild psychological problems	II	Prognosis, n = 270, less than 80% follow-up (69%)
Lambeek et al ¹⁹²	the Netherlands	Process evaluation within RCT	Low back pain	II	Intervention, 65% to 100% follow-up, low quality
Lambeek et al ¹⁹³	the Netherlands	RCT	Low back pain	Ι	Intervention, greater than 80% follow-up, no blinding
Lambeek et al ¹⁹¹	the Netherlands	Economic evaluation along- side RCT	Low back pain	I	Intervention, cost-effectiveness, n = 134, greater than 80% follow-up, no blinding
Lechner et al ¹⁹⁴	United States	Psychometric study	Injuries involving the spine and upper and lower extremities	Ι	Examination, prospective cohort, consecutive sample of convenience, low quality
Lemstra et al ¹⁹⁶	Canada	Randomized trial	Low back pain	II	Diagnostic/exam, blinding, n = 90
Leon et al ¹⁹⁷	Spain	RCT	Musculoskeletal disorders	II	Intervention, no blinding, n = 181
Li et al ¹⁹⁸	China	RCT	Musculoskeletal injuries	I	Intervention, blinding, randomization, n = 582, greater than 80% follow-up
Linton et al ²⁰⁰	Sweden	RCT	Nonspecific neck and back pain	I	Intervention, n = 185, 85% follow-up, random- ization
Loisel et al ²⁰⁵	Canada	Part of RCT: prospective cohort	Subacute back pain	Ι	Intervention, n = 37, greater than 80% follow-up high quality
Loisel et al ²⁰⁶	Canada	Economic evaluation along- side RCT	Subacute back pain	I	Course of care, intervention, n = 104, greater that 80% follow-up
Loisel et al ²⁰⁴	Canada	Case series	Musculoskeletal disorders	IV	Course of care, qualitative review of 22 charts to determine process review values
Lötters et al ²⁰⁷	the Netherlands	Prospective cohort	Musculoskeletal disorders and back pain	I	Prognosis, n = 252, greater than 80% follow-up
Lydell et al ²⁰⁸	Sweden	Prospective cohort	Musculoskeletal disorders	II	Prognosis, n = 110, less than 80% follow-up
Macedo et al ²⁰⁹	Australia	RCT	Rheumatoid arthritis	I	Prognosis/intervention, blinding, n = 32, randor ization, greater than 80% follow-up
Marchand et al ²¹⁰	Norway	RCT	Neck and back pain	I	Intervention, $n = 405$, less than 80% follow-up
Margison and French ²¹¹	Canada	Prospective cohort	Work injuries with no specific injury/condition	ļ	Prognosis, n = 211, no loss to follow-up, high quality
Marhold et al ²¹²	Sweden	RCT	Musculoskeletal pain	Ш	Intervention, no blinding, n = 72, follow-up not specified

Journal of Orthopaedic & Sports Physical Therapy® Downloaded from www.jospt.org at on August 2, 2021. For personal use only. No other uses without permission. Copyright © 2021 Journal of Orthopaedic & Sports Physical Therapy®. All rights reserved.

APPENDIX G

Study	Country	Study Design	Condition(s) Included	LoE	LoE Rationale Synopsis
Marin et al ²¹³	Canada	SLR	Subacute low back pain		Intervention, low-quality RCTs (via GRADE)
Martimo et al ²¹⁴	Finland	RCT	Upper extremity disorders		Intervention, no blinding, n = 177, predominantly female
Matheson et al ²¹⁶	United States	Psychometric study	Work-related functional limitations	II	Examination, retrospective cohort, large sample size, 100% follow-up
Mayer et al ²¹⁸	United States	Prospective cohort	Cervical spine disorders (with or without fusion)	III	Intervention, large sample size, less than 80% follow-up
Mayer et al ²¹⁷	United States	Prospective cohort	Lower extremity disorders and low back pain	II	Intervention, n = 202, greater than 80% follow-u
Meijer et al ²²⁰	the Netherlands	RCT	Nonspecific upper extremity musculoskeletal complaints	ll	Intervention, no blinding, n = 34
Meyer et al ²²¹	Switzerland	RCT	Musculoskeletal disorders	I	Intervention, blinding, randomization, n = 33, greater than 80% follow-up
Michel et al ²²²	France	Descriptive study	Chronic low back pain	۷	Course of care, descriptive
Milidonis and Greene ²²³	United States	Retrospective cohort	Arthritic conditions	II	Risk, n = 286, 92% response rate for phase 1 ar 91% for phase 2
Mitchell et al ²²⁴	United Kingdom	Psychometric study	Not available	IV	Examination, prevalence, cross-sectional study, case series, small sample (n = 12), low quali
Mngoma et al ²²⁵	Canada	Prospective cohort	Back pain	II	Prognosis, n = 147, less than 80% completion
Moll et al ²²⁷	Denmark	RCT	Neck or shoulder pain	I	Intervention, n = 168, less than 80% follow-up for secondary outcomes: 1 for the primary outcome of return to work and 2 for seconda outcomes (pain, disability)
Momsen et al ²²⁸	Denmark	RCT	All work absence beneficiaries not likely to return to work in 12 weeks	II	Intervention, large sample size, less than 80% follow-up, no blinding
Moshe et al ²³¹	Israel	Retrospective cohort	Upper-limb disorders	III	Prognosis/interdisciplinary, low sample size, primarily men
Muenchberger et al ²³²	Australia	SLR/prognostic study	Musculoskeletal disorders	II	Prognosis, high-quality SLR process (some retri spective studies) and text analysis, followed expert rating of identified categories related practical use with interrater agreement
Myhre et al ²³³	Norway	RCT	Neck and back pain	I	Intervention, large sample size, blinding, randor ization, greater than 80% follow-up
Nemes et al ²³⁶	Romania	Prospective cohort	Musculoskeletal disorders	III	Intervention/outcomes, large sample size, less than 80% follow-up
Nicholas et al ²³⁷	Australia	Prospective cohort	Soft tissue injuries of the back or limbs	III	Intervention, controlled, nonrandomized prospe tive design, n = 113, intention to treat, 82% ir the final analysis by intention-to-treat analys
Nilsson et al ²³⁸	Sweden	Prospective, noncontrolled	Lateral epicondylitis		Prognosis, n = 366, greater than 80% follow-up
Norbye et al ²³⁹	Norway	RCT	Low back pain	II	Intervention, n = 48, less than 80% follow-up (75%), no blinding
Norlund et al ²⁴⁰	Sweden	SLR	Low back pain		Intervention, predominantly RCTs (low quality)
Notenbomer et al ²⁴¹	the Netherlands	Cross-sectional study	Conditions resulting in work absence	III	Prognosis, large sample size
Ntsiea et al ²⁴²	South Africa	RCT	Post stroke	I	Intervention, single blind, randomized, n = 80, greater than 80% follow-up
Nurminen et al ²⁴³	Finland	RCT	Not available	I	Intervention, large sample size, greater than 80 follow-up
Odeen et al ²⁴⁴	Norway	RCT	Back pain	I	Intervention, single blind, randomized, greater than 80% follow-up
Oleske et al ²⁴⁸	United States	RCT	Low back pain	Ι	Intervention, prognosis, large sample size, singl blind, randomized

 CPG98
 august 2021
 volume 51
 number 8
 journal of orthopaedic & sports physical therapy

Study	Country	Study Design	Condition(s) Included	LoE	LoE Rationale Synopsis
Olsson et al ²⁴⁹	Sweden	Prospective cohort	III health with complex problems and risk of sick leave (pain, mental iII health, relatively frequent health care visits), readiness for change	II	Intervention, longitudinal single cohort, n = 86, greater than 80% follow-up for questionnaire less than 80% for final analysis
Oude Hengel et al ²⁵⁰	the Netherlands	RCT	Musculoskeletal symptoms	II	Intervention, prevalence, cluster RCT, no blinding large sample size, less than 80% follow-up, predominantly male
Øyeflaten et al ²⁵¹	Norway	Prospective cohort	Musculoskeletal or mental health conditions	I	Course of care, prognosis, large sample size, greater than 80% follow-up
Palmer et al ²⁵²	United Kingdom	SLR	Musculoskeletal disorders	I.	Intervention, 42 studies, predominantly RCTs
Palmlöf et al ²⁵³	Sweden	Prospective cohort	Poor self-perceived physical and mental work ability	I	Risk, clinical course/outcomes, n = 7868, follow-up data not available
Park et al ²⁵⁵	Canada	RCT	Musculoskeletal disorders	ll	Intervention, no blinding, large sample size, greater than 80% follow-up
Park et al ²⁵⁶	Canada	Psychometric study	Musculoskeletal disorders	III	Exam, prognosis, cross-sectional, large sample size
Paulsen et al ²⁵⁷	Denmark	RCT	Low back pain with surgical intervention	I	Intervention, randomization, blinding, greater th 80% follow-up, n = 146
Pedersen et al ²⁵⁸	Denmark	RCT	Low back pain	I	Intervention, adequate blinding, randomized, greater than 80% follow-up
Poulain et al ²⁶⁰	France	Prospective cohort	Chronic low back pain	III	Intervention/prognosis, n = 105, less than 80% follow-up
Poulsen et al ²⁶¹	Norway	RCT	Sick leave beneficiaries	I	Intervention, large sample size, greater than 80 ⁴ follow-up
Rasmussen et al ²⁶²	Denmark	RCT	Low back pain	II	Intervention, stepped-wedge cluster RCT, large sample size, less than 80% follow-up
Rinaldo and Selander ²⁶³	Sweden	SLR	Musculoskeletal disorders	II	Prognosis, mix of high- and low-quality studies, methods not of high quality
Roche et al ²⁶⁴	France	RCT	Chronic back pain	I	Intervention outcomes, good sample size, great than 80% follow-up
Roelen et al ²⁶⁵	the Netherlands	Psychometric study	Not available	I	Examination, prospective cohort, good sample size, greater than 80% follow-up
Roels et al ²⁶⁶	the Netherlands	SLR	Spinal cord injuries	I	Intervention, SLR of an RCT
Roesler et al ²⁶⁷	Australia	Prospective cohort	Hand injuries	I	Prognosis/risk, clinical course, greater than 80% follow-up
Ross et al ²⁶⁹	United States	Prospective, nonrandomized	Back, upper extremity, or lower extremity injury	II	Outcome, less than 80% follow-up, n = 179
Roy et al ²⁷⁰	Canada	Psychometric study	Upper extremity conditions	I	Exam/diagnosis (CPG), prospective cohort, larg sample size, greater than 80% follow-up
Saha et al ²⁷¹	Sweden	RCT	Acute and subacute neck and /or back pain	II	Intervention, cluster RCT, no blinding, greater the 80% follow-up, n = 352
Saltychev et al ²⁷²	Finland	Prospective cohort	Musculoskeletal disorders	I	Course of care/prognosis, risk, large sample size no loss to follow-up reported
Salzwedel et al ²⁷³	Germany	Prospective observational	Post acute coronary syndrome or coronary bypass grafting	II	Prognosis, clinical course, greater than 80% follow-up, bicentric design, n = 401
Schaafsma et al ²⁷⁴	the Netherlands	SLR	Low back pain	I	Intervention, SLR of RCTs reporting on 25 RCTs (= 4404 combined)
Scheman et al ²⁷⁵	United States	Psychometric study	Lumbosacral sprain/strain	II	Examination, prospective cohort, n = 130, 60% follow-up
Schultz et al ²⁷⁷	Canada	Prospective cohort	Nonspecific back injury	II	Intervention, n = 72, 100% follow-up, lacking ful RCT, deviations from standard protocol, high quality

Study	Country	Study Design	Condition(s) Included	LoE	LoE Rationale Synopsis
Schultz et al ²⁷⁹	Canada	Prospective cohort	Subacute and chronic back pain		Prognosis, n = 247, 83% follow-up
Schultz et al ²⁷⁸	Canada	Prospective cohort	Subacute and chronic back pain	I	Prognosis/risk, n = 253, 83% follow-up
Schultz et al ²⁷⁶	Canada	Prospective cohort	Subacute back pain	I	Prognosis, longitudinal, n = 111, 90.9% follow-up at 3 months
Schweikert et al ²⁸⁰	Germany	RCT	Low back pain	II	Outcomes, prospective economic evaluation, large sample size, no blinding, less than 80% follow-up
Shaw et al ²⁸²	United States	Psychometric study	Acute low back pain	I	Exam/prognosis/outcomes, prospective cohort, = 519, greater than 80% follow-up
Shaw et al ²⁸¹	United States	SLR	Acute back pain	I	Intervention/risk, SLR of reviews
Sheehan et al ²⁸⁴	Australia	Cross-sectional survey	Musculoskeletal conditions, trau- matic injuries, mental health conditions, and occupational diseases	III	Course of care, response rate of 80% in 2013 ar 2014 and 82% in 2016, n = 8808
Skagseth et al ²⁸⁵	Norway	RCT	Musculoskeletal, unspecified, or common mental health disorders	I	Intervention, single blind, randomized, greater than 80% follow-up, n = 175
Staal et al ²⁸⁸	the Netherlands	RCT	Low back pain	Ι	Intervention, greater than 80% follow-up, blindir randomization
Staal et al ²⁸⁷	the Netherlands	RCT	Low back pain	I	Prognosis, risk, n = 134, greater than 80% follow-up, blinding, randomization
Stapelfeldt et al ²⁸⁹	Denmark	RCT analysis	Back pain	I	Prognostic, subgroup RCT analysis, randomiza- tion, n = 351
Steenstra et al ²⁹²	the Netherlands	RCT	Low back pain	II	Intervention, no blinding, n = 112
Steenstra et al ²⁹¹	the Netherlands	RCT	Low back pain	II	Intervention, less than 80% follow-up, limited blinding (not for allocation, worker informed after first data collection, questionnaires mailed to minimize bias), n = 112
Steenstra et al ²⁹³	the Netherlands	RCT	Low back pain	II	Intervention moderators, n = 196, no blinding
Stephens and Gross ²⁹⁴	Canada	Retrospective cohort	Soft tissue injuries	II	Intervention/course of care, large sample size, greater than 80% full-data follow-up, high quality
Storheim et al ²⁹⁶	Norway	Prospective cohort	Nonspecific back pain	I	Prognosis/risk, n = 93, greater than 80% follow-
Street and Lacey ²⁹⁷	Australia	SLR	Heterogeneous workplace injuries	II	Risk, prognosis, 6 of 9 studies were retrospectiv cohorts
Stromberg et al ²⁹⁸	United States	Psychometric study	Moderate or severe closed traumatic brain injury	III	Exam/prognosis, classification tree methodolog and validation, cross-sectional, n = 7861 in y 1, n = 4927 in year 3, follow-up of 86% at 1 ye and 60% at 5 years
Sullivan and Stanish ²⁹⁹	Canada	Prospective cohort	Soft tissue injuries		Intervention, $n = 104$, less than 80% follow-up
Sundstrup et al ³⁰⁰	Denmark	RCT	Chronic pain and work disability conditions	I	Intervention, blinding, n = 66, greater than 80% follow-up, randomization
Suni et al ³⁰¹	Finland	RCT	Low back pain	II	Intervention, large sample size, less than 80% follow-up
Svedmark et al ³⁰²	Sweden	Longitudinal study of prior RCT	Nonspecific neck pain	II	Intervention, outcomes, n = 97, no blinding specified
Swaen et al ³⁰³	the Netherlands	Prospective cohort	Heterogeneous occupational accidents	I	Risk, 80% follow-up at 12 months, n = 108
Taylor et al ³⁰⁴	New Zealand	Prospective cohort	Musculoskeletal back, neck, arm pain	III	Intervention, 79% follow-up, n = 62, low quality
Trippolini et al ³⁰⁵	Switzerland	Psychometric study	Musculoskeletal disorder	I	Exam, prospective cohort, diagnostic, n = 62, greater than 80% follow-up

Study	Country	Study Design	Condition(s) Included	LoE	LoE Rationale Synopsis
Tuckwell et al ³⁰⁶	Australia	Psychometric study	Musculoskeletal disorders	II	Exam, test-retest, reliability, prospective, convenience sample, n = 24, greater than 80 ^o follow-up
Turi et al ³⁰⁷	United States	Retrospective cohort	Subarachnoid hemorrhage	III	Prognosis, secondary analysis, retrospective cohort, follow-up not clear (appears to be 100%), n = 121
van den Hout et al ³²²	the Netherlands	RCT	Low back pain	Ш	Intervention, n = 84, less than 80% retention
van der Weide et al ³²³	the Netherlands	Prospective cohort	Low back pain	Ι	Prognosis, 89% follow-up, good sample size, hig quality
van Duijn and Burdorf ³²⁴	the Netherlands	Prospective cohort	Musculoskeletal conditions including the back and extremities	II	Clinical course/prognosis/risk, longitudinal, n = 167, greater than 80% follow-up
van Duijn et al ³²⁵	the Netherlands	Prospective cohort	Musculoskeletal disorders	II	Clinical course/intervention, greater than 80% follow-up
van Schaaijk et al ³²⁶	the Netherlands	Psychometric study	Not available	Ι	Examination, reliability study, consecutive cohor greater than 80% follow-up, n = 104, good quality, convenience sample
van Vilsteren et al ³²⁷	the Netherlands	SLR of RCTs	Musculoskeletal and mental health disorders	I	Intervention, 14 RCTs with mixed qualities of evi- dence and variable risks of bias were assess (moderate quality of evidence for musculosk etal disorders, low quality for individuals with mental health problems and cancer; 6 of the studies had low risk of bias)
/elozo et al ³²⁸	United States	Psychometric study	Low back injuries, upper and lower extremity diagnoses	III	Examination, prospective cohort for studies 1 ar 2 (for this study, retrospective cross-section n = 42), less than 80% follow-up, low quality
Vendrig ³²⁹	the Netherlands	Prospective cohort	Chronic back pain	1	Prognosis, n = 143, 3% dropout, high quality
Verhagen et al ³³⁰	the Netherlands	SLR	Upper-limb disorders, repetitive strain and overuse injuries	II	Intervention, large sample size, 35 of 44 (79.5% studies had high risk of bias
Verhoef et al ³³¹	the Netherlands	SLR	Chronic physical condition other than back pain lasting more than 3 months	l	Intervention, SLR of higher-quality RCTs
Vermeulen et al ³³⁵	the Netherlands	Prospective cohort	A variety of cardiovascular, mental health, and musculoskeletal health conditions	II	Course of care, prognosis, large sample size, low response rate (34%)
Vermeulen et al ³³³	the Netherlands	Intervention mapping	Musculoskeletal disorders	V	Expert opinion
Vermeulen et al ³³²	the Netherlands	RCT	Musculoskeletal disorders	II	Intervention, no blinding, greater than 80% follow-up
Vermeulen et al ³³⁴	the Netherlands	Economic evaluation along- side RCT	Musculoskeletal disorders	I	Clinical course/intervention/cost-effectiveness, greater than 80% follow-up, no blinding in th initial study, n = 163
/iikari-Juntura et al ³³⁶	Finland	RCT	Musculoskeletal health conditions	II	Intervention, no blinding, n = 62, primarily fema
Vogel et al ³³⁷	Australia	Psychometric study	Moderate-severity health condi- tions following transport injury; primarily musculoskeletal injuries	IV	Exam/outcomes, n = 414, 73% response rate
Vogel et al ³³⁸	Switzerland	SLR	Musculoskeletal and mental health problems	I	Intervention, RCTs (10/14 with low risk of bias)
Voss et al ³³⁹	United States	Outcome study	Musculoskeletal injuries	Ι	Intervention, greater than 80% follow-up data, lack of control/randomization, good sample size (n = 495)
Wasiak et al ³⁴¹	United States	SLR	Not available	II	Outcome, identified whether outcome dimension had been instrumented, review of 2500 abstracts

APPENDIX G

Study	Country	Study Design	Condition(s) Included	LoE	LoE Rationale Synopsis
Wästberg et al ³⁴²	Sweden	Psychometric study	Varied diagnostic groupings, including internal medical, mental and behavioral, neurological and sensory, and musculoskeletal and connec- tive tissue problems	II	Examination, psychometric assessment (reliability validity, utility, internal consistency), sensitive to change, slight ceiling effect noted, some dropouts in group, n = 106
Wegrzynek et al ³⁴³	United Kingdom	SLR	Chronic pain	I	Intervention; 16 papers, 13 RCTs; study hetero- geneity; risk-of-bias analysis was completed but it was unclear what the overall outcome of the quality analysis was per study; overall, it appears there were more low-risk-of-bias factors, but there were a number of unknown/ unable to assess
Werneke and Hart ³⁴⁵	United States	Psychometric study	Low back pain	I	Exam, validation study, prospective cohort, n = 171, greater than 80% follow-up, blinded data collected (1 year)
Werneke and Hart ³⁴⁴	United States	Psychometric study	Acute nonspecific low back pain	Ι	Exam/prognosis, validation study, consecutive cohort, 83.9% follow-up, large sample size
Wideman and Sullivan ³⁴⁶	Canada	Psychometric study	Musculoskeletal back or neck injury	I	Exam/risk/prognosis, prospective cohort, 14% lost to follow-up, large sample size
Wideman and Sullivan ³⁴⁷	Canada	Psychometric study	Musculoskeletal back or neck injury	I	Exam/prognosis, prospective cohort, 14% lost to follow-up, large sample size
Williams et al ³⁴⁸	Canada	SLR	Low back pain	Ш	Intervention, primarily prospective cohort studies
Wisenthal et al ³⁴⁹	Canada	Prospective cohort	Depression	ll	Intervention, greater than 80% follow-up, small sample (n = 21)
Xu et al ³⁵²	China	Prospective cohort	Chronic pain	I	Prognosis, greater than 80% follow-up, n = 67
Young et al ³⁵³	United States	Retrospective cohort	Bone fracture	II	Clinical course, 100% data follow-up, large sample size

Abbreviations: CI, confidence interval; CPG, clinical practice guideline; GRADE, Grading of Recommendations Assessment, Development and Evaluation; ICF, International Classification of Functioning, Disability and Health; LoE, Level of Evidence; MS, multiple sclerosis; RCT, randomized controlled trial; SLR, systematic literature review.