National Orthopaedic Physical Therapy Outcomes Database

Orthopaedic Section Shoulder Pain Pilot Project

> Introductory Webinar September 22, 2015

James Irrgang PT, PhD ,ATC, FAPTA Chair, NOPTOD Task Force

Phil McClure PT, PhD, FAPTA Chair, Shoulder Guideline Group



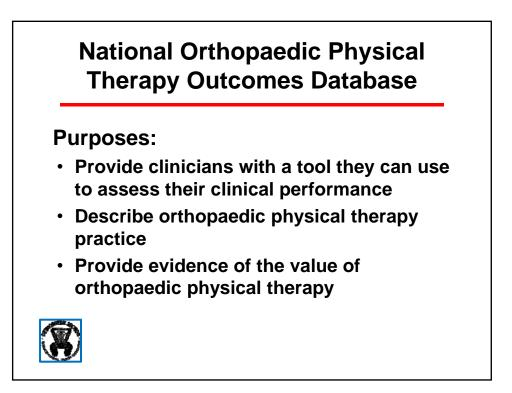
<section-header><list-item><list-item><list-item><list-item><list-item><list-item><list-item><list-item><list-item><list-item><list-item><list-item><list-item><list-item><list-item><list-item><list-item><list-item><list-item>

Orthopaedic Section Strategic Plan

Strategic Outcome 1 – Standards of Practice:

<u>Objective B</u> – Develop National Orthopaedic Physical Therapy Outcomes Database

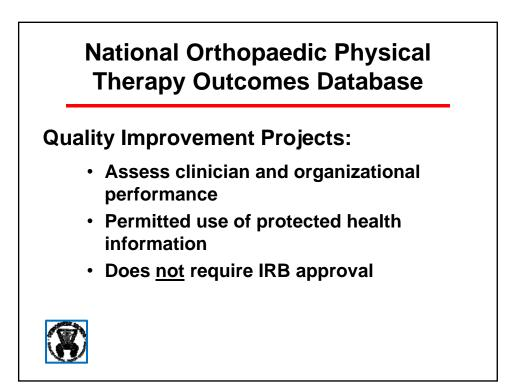




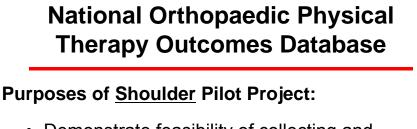
National Orthopaedic Physical Therapy Outcomes Database

The NOPTOD is <u>NOT</u> a Research Project









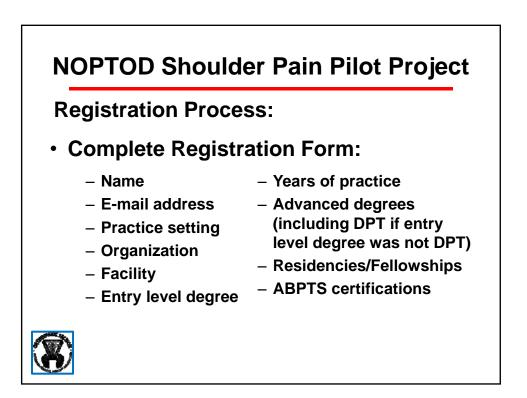
- Demonstrate <u>feasibility</u> of collecting and analyzing outcomes data
- Determine <u>usefulness</u> of information to enhance clinician performance & <u>establish</u> <u>value</u> of orthopaedic physical therapy
- Use results to <u>plan for an electronic data</u> <u>capture</u> & analysis system for the NOPTOD



Overview:

Participation in Pilot Project is Voluntary & Open to All PT Members of Orthopaedic Section

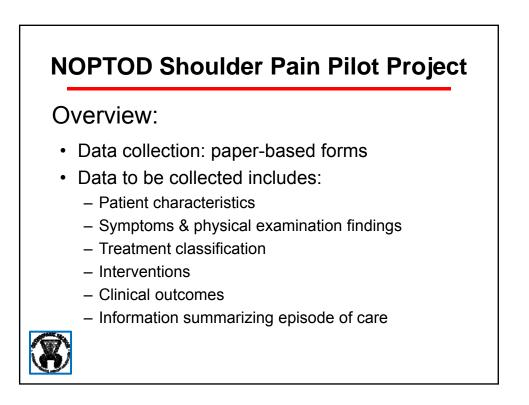




Registration Process:

- Completed registration form submitted to Section Office
- Section Office will assign organization/facility & PT ID numbers
- Individualized Case Report Forms, including the organization/facility & PT ID numbers will be provided by Section Office
- Only use Case Report Forms that contain your personal ID information to submit information to the NOPTOD
- Data Use Agreement between clinical site and section
 - Complete and return prior to submission of any data

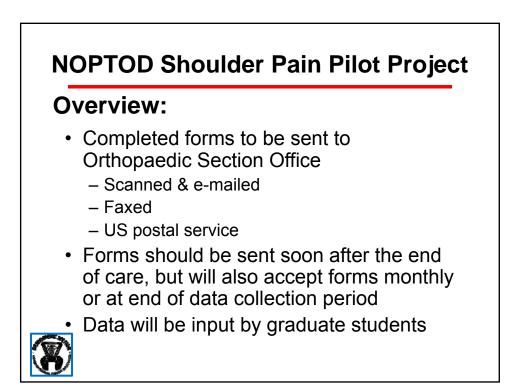




Overview:

- Data collected prospectively for 6 months:
 - Oct 2015 through March 2016
- Record data during course of care
- <u>Retrospective</u> chart review of patients treated prior to data collection period <u>not</u> <u>eligible</u> for inclusion in pilot project

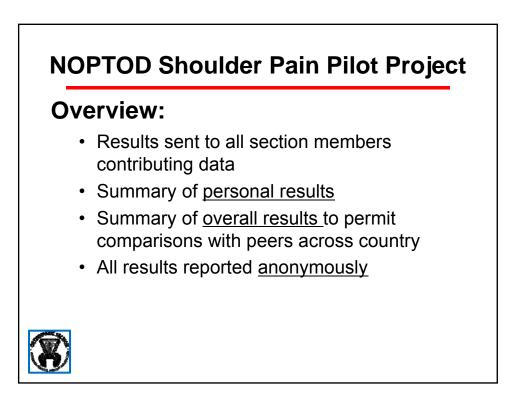




Overview:

- Analysis & summary of information:
 - Completeness of data collection
 - Accuracy of treatment classification
 - Adherence to evidence-based treatment guidelines
 - Summary of clinical outcomes
 - Summary of episode of care (duration, visits)






Two Key Documents

- Manual of Operating Procedures (MOP)
 - Reference document describing project and details of standardized methods for data collection
- Case Report Form
 - Data Collection Form
 - Intake Data (pg 1 and 2)
 - Weekly Reporting (pg 3)



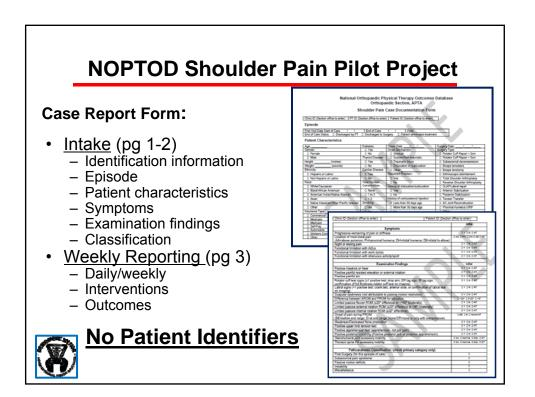


Manual of Operating Procedures(MOPs):

Reference document providing detailed description of project:

- Overview & purpose of project
- Instructions for registration to participate in pilot project
- Instructions for completing & submitting Case Report Forms
- Standardized methods for:
 - · Assessment of symptoms
 - Examination procedures
 - Classification of patient
 - Reporting intervention strategies
 - Assessment of outcomes





Case Report Form

Identification Information:

- Section Office will provide 10 forms
 Olinic, PT & Patient ID numbers
- Start with form number 001 and use consecutively numbered form for each new patient
- Do not include any patient identification information (name, SSN, MRN) on form
- Use only forms that have your ID information
- Contact Orthopaedic Section Office if additional forms are needed



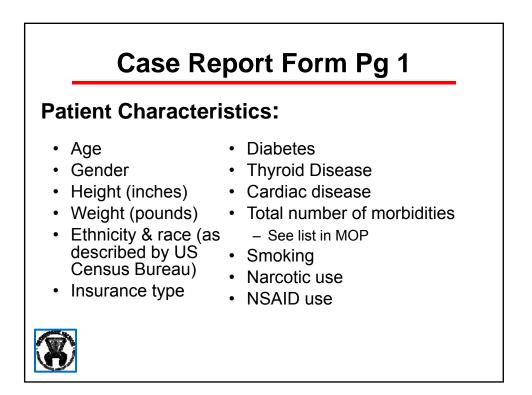
National O		nysical Therapy Outcome medic Section, APTA	s Database	Page
	haulden Dein			-
5	noulder Pain	Case Documentation For	m	
Clinic ID (Section office to enter) PT ID (S	action office to onto	r) Patient ID (Section office to enter		
	ection onlide to ente	r) Patient ib (Section onde to enter		
Episode				
First Visit Date Start of Care / /	End of Care	/ / Visits		
End of Care Status: Discharged by PT			ient	
Patient Characteristics				
Patient Characteristics				
Age:	Diabetes:	Onset Date: / /	Surgery Date: / /	
Gender:	Yes	Onset Mechanism:	Surgery Type:	
Female	🗆 No	Gradual	Rotator Cuff Repair < 3cm	
Male	Thyroid Disease:	Sudden/Non-traumatic	Rotator Cuff Repair > 3cm	
Height: (inches)	Yes	Traumatic Injury	Subacromial decompression	
Weight (pounds)	🗆 No	Dislocation or subluxation	Biceps tenodesis	
Ethnicity:	Cardiac Disease:	Other	 Biceps tenotomy 	
Hispanic or Latino	Yes	Recurrent Problem:	Arthroscopic debridement	
Not Hispanic or Latino	D No	Yes	Total Shoulder Arthroplasty	
Race:	Total Number	D No.	Reverse Shoulder Arthroplasty	
White/Caucasian	Comorbidities	History of dislocation/subluxation	SLAP/Labral repair	
Black/African American	None	D Yes	Anterior Stabilization	
American Indian/Native Alaskan	0 1 to 3	D No	Posterior Stabilization	
Asian	0>3	History of corticosteroid injection	Tendon Transfer	
Native Hawaiian/Other Pacific Islander	Smoking:	Less than 30 days ago	AC Joint Reconstruction	
Other	C Yes	More than 30 days ago	Proximal humerus ORIF	
Insurance Type:	D No		Other	
Commercial	Narcotics Use:	Surgery:		
Medicare	T Yes	Yes		
Medicaid	D No	D No		
Self-Pay	NSAID Use:			
Automobile	Yes			
Workers Compensation	D No			
Other				

Case Report Form:Pg 1

Intake Episode of Care:

- Dates for start and end of care:
 - Use mm/dd/yyyy format
- Total number of visits during episode
- · End of care status:
 - Discharged by PT
 - Discharged to Surgery
 - Patient terminated treatment





Case Report Form Pg 1

Patient Characteristics:

Onset Date:

- Enter exact date if known
- If only month is known, enter the 1st day of the month – ex. injury in March 2011 – enter 03/01/2011
- If only year is known, enter 1st day of the year – ex. injury in 2008, enter 01/01/2008
- Onset mechanism:
 - Gradual
 - Sudden
 - Traumatic
 - Dislocation/ Subluxation
- Recurrent problem
- Hx of corticosteroid inject (< 30d, > 30d)
- Surgery
- Date of surgery
- Surgery type

	Initial	
	Initial	Page 2
Symptoms		g
Progressive worsening of pain or stiffness	DY DN DNT	
Location of most distal pain	DAA DPH DDH DDE DNT	
(AA=above acromion; PH=proximal humerus; DH=distal humerus; DE=distal to elbow)	DY ON ONT	
Night or resting pain Functional limitation with ADLs	DY ON ONT	
Functional limitation with work duties	DY ON ONT	
Functional limitation with strenuous activity/sport		
r undoniai initiatori witi strendots activity sport		
Examination Findings	Initial	
Positive Hawkins or Neer	DY ON ONT	
Positive painful resisted elevation or external rotation	DY DN DNT	
Positive painful arc	DY ON ONT	
Rotator cuff tear signs (≥1 positive test: drop arm, ER lag sign, IR lag sign, confirmation of full thickness rotator cuff tear on imaging)	DY DN DNT	
Labral signs (>1 positive test: crank test, anterior slide, or confirmation of labral tear on imaging)	DY DN DNT	
Scapular dyskinesis (not attributable to passive motion restriction)	DY DN DNT	
Difference between AROM and PROM for elevation	D >20" D 5-20" D <5"	
Limited passive flexion ROM (≥20° difference or <140° bilaterally)	DY ON ONT	
Limited passive external rotation ROM (>20° difference or <45° bilaterally)	DY DN DNT	
Limited passive internal rotation ROM (≥20° difference)	DY DN DNT	
Onset of pain during PROM (BE=before end range; E=at end range; None/OP=none or only with overpressure)		
Weakness/Decreased force production	DY DN DNT	
Positive upper limb tension test	DY DN DNT	
Positive apprehension test (apprehension, not just pain)	DY ON ONT	
Positive posterior instability (Positive posterior jerk or posterior apprehension)	DY ON ONT	
Glenohumeral joint accessory mobility	D Inc D Normal D Dec D NT	
Thoracic spine PA accessory mobility	D Inc D Normal D Dec D NT	
Pathoanatomic Classification: (check primary category only)		
Post-Surgery (for this episode of care)	0	
Subacromial pain syndrome	0	
Passive motion deficits	0	
Instability	•	



Case Report Form: Pg 2

• Symptoms

- Progressive worsening of pain or stiffness
- Location of most distal pain
 - (AA=above acromion; PH=proximal humerus; DH=distal humerus; DE=distal to elbow)
- Night or resting pain
- Functional limitation with ADLs
- Functional limitation with work duties
- Functional limitation with strenuous activity/sport
- Record each as either:
 - Present (Y)
 - Not Present (N)
 - Not tested (NT

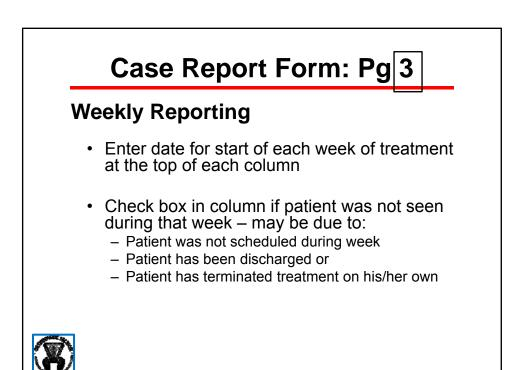


_	Case Report Form: Pg 2
	<pre>xamination (most are recorded as either: Y N NT) Positive Hawkins or Neer Positive painful resisted elevation or external rotation Positive painful arc Rotator cuff tear signs (at least 1 positive test: drop arm, ER lag sign, IR lag sign, confirmation of full thickness rotator cuff tear on imaging) Labral signs (at least 1 positive test: crank test, anterior slide, or confirmation of labral tear on imaging) Scapular dyskinesis (not attributable to passive motion restriction) Difference between AROM and PROM for elevation • >20° 5-20° <5° Limited passive flexion ROM (≥20° difference or <140° bilaterally) Limited passive external rotation ROM (≥20° difference) Onset of pain during PROM • (BE=before end range; E=at end range; None/OP=none or only with overpressure) Weakness/Decreased force production Positive apprehension test (apprehension, not just pain)</pre>
R)	Positive posterior instability (Positive posterior jerk or posterior apprehension) Glenohumeral joint accessory mobility (Inc Normal Dec NT) Thoracic spine PA accessory mobility (Inc Normal Dec NT)

Case Report Form: Pg 2

- <u>Pathoanatomic</u> Classification (This should remain static over episode of care, only record initially)
 - Post-Surgery (for this episode of care)
 - Subacromial pain syndrome
 - Passive motion deficits
 - Instability
 - Miscellaneous





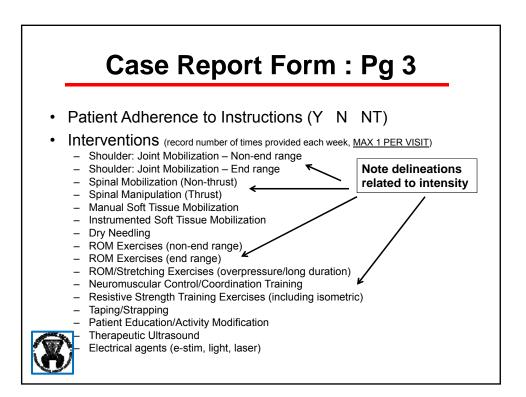
Case Report Form: Pg 3

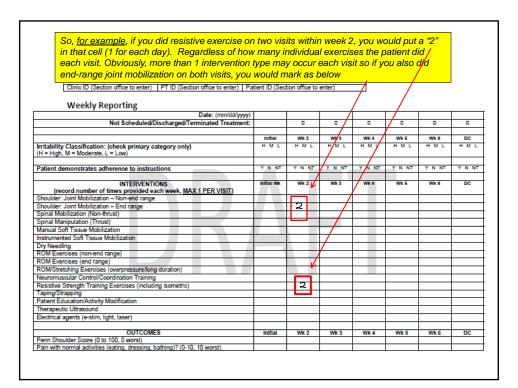
• Irritability Classification (High-Mod-Low)

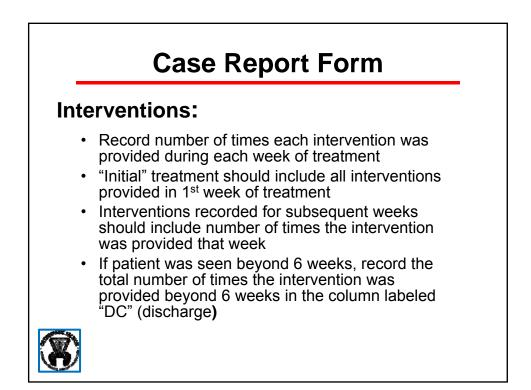
- This is may change over an episode of care, record weekly

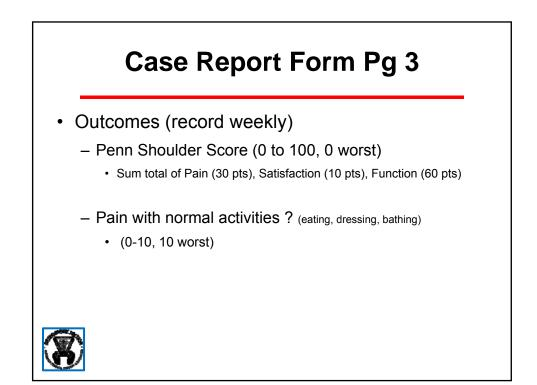
	Stage of Irritability	
High	Moderate	Low
High pain (≥7/10) Consistent night or rest pain Pain before end of ROM AROM <prom High disability</prom 	Moderate pain (4–6/10) Intermittent night or rest pain Pain at end of ROM AROM~PROM Moderate disability	Low pain (≤3/10) Absent night or rest pain Minimal pain with overpressure AROM=PROM Low disability














National Orthopaedic Physical Therapy Outcomes Database

Questions???



			enter)				
Weekly Reporting							
Date: (mm/dd/yyyy)							
Not Scheduled/Discharged/Terminated Treatment:		٥	٥	0	٥	0	
·							
	Initial	Wk 2	Wk 3	Wk 4	Wk 6	Wk 8	DC
Irritability Classification: (check primary category only) (H = High, M = Moderate, L = Low)	HML	HML	HML	HML	HML	HML	HML
Patient demonstrates adherence to instructions	Y N NT	Y N NT	Y N NT	Y N NT	Y N NT	Y N NT	Y N NT
INTERVENTIONS (record number of times provided each week, MAX 1 PER VISIT)	Initial Wk	Wk 2	Wk 3	Wk 4	Wk 6	Wk 6	DC
Shoulder: Joint Mobilization – Non-end range	10 10			100			
Shoulder: Joint Mobilization – End range	10 W						
Spinal Mobilization (Non-thrust)							
Spinal Manipulation (Thrust)				- 10			
Manual Soft Tissue Mobilization				- 10			
Instrumented Soft Tissue Mobilization		100		100			
Dry Needling		1. 12		100			
ROM Exercises (non-end range)				100			
ROM Exercises (end range)		100.		1000			
ROM/Stretching Exercises (overpressure/long duration)							
Neuromuscular Control/Coordination Training							
Resistive Strength Training Exercises (including isometric)							
Taping/Strapping							
Patient Education/Activity Modification							
Therapeutic Ultrasound							
Electrical agents (e-stim, light, laser)							
OUTCOMES	Initial	Wk 2	Wk 3	Wk 4	Wk 5	Wk 6	DC
Penn Shoulder Score (0 to 100, 0 worst)	initial	WK 2	WK O	WK 4	WK D	WK D	00
Pain with normal activities (eating, dressing, bathing)? (0-10, 10 worst)							



Please circle the number that best describes the level of	difficulty				
	No difficulty	Some difficulty	Much difficulty	Can't do at all	Did not do before injury
1. Reach the small of your back to tuck your shirt in with your hand	3	2	1	0	×
2. Wash the middle of your back/neck bra	3	2	1	0	x
3. Perform necessary toileting activities	3	2	1	0	×
4. Wash the back of opposite shoulder	3	2	1	0	×
5. Comb hair	3	2	1	0	x
6. Place hand behind head with elbow held straight out to the side	3	2	1	0	x
7. Dress self (including put on coat and pull shirt off overhead)	3	2	1	0	×
8. Sleep on affected side	3	2	1	0	x
9. Open a door with affected arm	2	2	1	0	x
10. Carry a bag of groceries with affected arm	1	2	1	0	x
11. Carry a briefcase/ suitcase with affected arm	1	2	1	0	- x
12. Place a soup can (1-2 lb) on a shelf at shoulder level w/o bending elbow	5	2	1	0	×
13. Place a one gallon container (8-10 lb) on a shelf at shoulder level w/o bending elbow	3	2	1	0	x
14. Reach a shelf above your head w/o bending your elbow	3	2	1	0	x
15. Place a soup can (1-2 b) on a counter overhead w/o bending your elbaw	3	2	1	0	×
16. Place a one gallon container (8-10 lb) on a shelf overhead w/o bending elbow	5	2	1	0	×
17. Perform a usual sports hobby	3	2	1	0	x
18. Perform household chores (cleaning, laundry, cooking)	3	2	1	0	x
19. Threw overhand/swim/overhead raquet sports. (circle all that apply to you)	3	2	1	0	x
20. Work full-time at your regular job	3	2	1	0	ж
Seadar .					
Scoring	_				
Total of colums =(a)					
Number of Xs x 3 = (b), 60(b) =(c) (If no Xs are circled, function score = total # of columns)			-	-	
Function Score = (+) = x 60 =	Fun	ction Score	= /60	10 V	